RIGHT ON COURSE



UNITED OVERSEAS BANK (THAI) PUBLIC COMPANY LIMITED

Annual Report 2007

4 Core Values

Integrity We maintain the highest standards - ethical, moral and legal - in all our dealings with our customers and with each other, without compromise.

Teamwork

We work as a team in which everyone, even the most brilliant, is united to reach our personal and corporate goals through cooperation and mutual loyalty.

Trust & Respect

We earn the trust and respect of our customers and colleagues by being open, honest and honourable in all we say and do.

Performance Excellence

We strive to do better everyday because we are committed to market leadership throughout our organisation and this will continue to guide our future growth and development.

UNITED OVERSEAS BANK (THAI) PUBLIC COMPANY LIMITED

CONTENTS

Company Profile	2
Financial Highlights	3
Chairman's Statement	4
Board of Directors	6
Management Team	6
Organization Chart	7
Management Discussion and Analysis 2007	8
Financial Statements	13
Other Information	99
Risk Management & Bank's Key Risk Factors	103
Report of the Audit Committee	106
Opinion of the Audit Committee on the Bank's Internal Control System	107
Corporate Governance	108
Management Structure	109
Branch Network	111
Company Information	123

COMPANY PROFILE

United Overseas Bank (Thai) Public Company Limited (UOB Thai) is the culmination of the merger and integration in 2005 of the UOB Group's two Thai banks (Bank of Asia and UOB Radanasin Bank). The synergy from the integration has expanded the Bank's nationwide network. Currently, there are 152 branches and 351 ATMs nationwide, in addition to the UOB Group's extensive international network of over 350 offices in 17 other countries and territories.

UOB Thai provides a wide suite of financial products and services to cater to the needs of personal and corporate clients. As part of UOB Group, the Bank also intends to offer greater convenience and regional services as our client regionalize. UOB Thai is committed to play a leading role in contributing to the expansion of Thailand's growing economy.

FINANCIAL HIGHLIGHTS

(consolidated)

Unit: THB million

	A !!e .	4
	Audite	
	2007	2006
Balance Sheet		
Assets	211,938	189,257
Loans	148,341	157,543
Allowance for doubtful accounts and revaluation allowance for		
debt restructuring	5,375	11,872
Deposits	158,269	149,472
Liabilities	187,560	164,977
Shareholders' equity	24,378	24,280
Capital funds	23,358	23,679
Earnings Performance		
Net income from interest and dividends	6,666	6,324
Non-interest income	2,457	2,375
Provisions for doubtful debts	2,343	1,985
Net (loss) profit before tax	(51)	611
Net (loss) profit after tax	(89)	598
Ratios (%)		
Net interest income to average assets	3.32	3.28
Return on average assets	(0.04)	0.30
Return on average equity	(0.37)	2.51
Earnings (loss) per share - Basic (THB)	(0.01)	0.07
Book value per share (THB)	2.97	2.95
Dividend per share (THB)	-	-
Capital adequacy ratio	17.68	17.44

CHAIRMAN'S STATEMENT



Wee Cho Yaw Chairman

2007 Review

2007 was a year of political change in Thailand. The country's political structure underwent transformation with the adoption of a new constitution, and this culminated with a general election in December 2007. In addition, oil prices rose further while the Thai Baht strengthened. Taken together, these events had impacted the Thai economy unfavourably. Most businesses turned cautious and delayed their investments while consumers tightened their personal spending.

On the global front, the US sub-prime mortgage crisis and the collapse of the Collateralized Debt Obligations (CDO) market in the US triggered shockwaves throughout the global banking industry. The full impact from this fallout has yet to be fully accounted. I am pleased to report that UOB Thai has no exposure to these CDOs.

UOB Thai, as with other Thai banks, was affected by the slowdown in local economic activities throughout 2007. In this environment, the Bank continued on its path of maintaining a quality asset base by adhering to prudent credit policies.

Corporate Developments

The Bank took the opportunity during this credit lull period to further strengthen its balance sheet via three major initiatives. Firstly, the Bank built up its deposit base to lower its loan-to-deposit ratio to about 90% from the 100% range in 2006. This improved ratio will stand the Bank in good stead to grow its asset base in coming years. Secondly, the Bank disposed off THB 10.66 billion in historical non-performing loans (NPL) and in the process lowered the Bank's NPL ratio from 11.6% at end 2006 to about 5% at end 2007. Thirdly, the Bank obtained shareholders' approval in November 2007 to restructure its capital. The capital restructuring exercise will result in the elimination of the Bank's historical retained losses and will strengthen the Bank's capital position for future business expansion. The historical retained losses elimination will also remove the regulatory obstacle for the Bank to pay dividends in the future.

2007 Performance

Amid the challenging environment, the Bank achieved an operating profit of THB 2.71 billion, 11% below the THB 3.05 billion recorded in 2006. However, the Bank reported a net loss after tax of THB 89 million after setting aside asset impairments amounting to THB 2.75 billion. The asset impairments set aside in 2007 were the result of the loss from sale of the THB 10.66 billion portfolio of historical NPLs, adoption of Phases 2 and 3 of the Bank of Thailand's new regulation on loan provision announced in December 2006, the synchronization of systems and policies between the Bank and its parent bank in adopting the Basel 2 framework from January 2008 onwards, as well as normal business requirements.

Excluding the impact of the NPL sale, gross loans went up marginally by 1.2% to THB 149.61 billion as the Bank maintained its prudent risk-based credit standards amid flush liquidity in the banking system. On the other hand, deposit volume grew by 6.0% to THB 164.15 billion and improved the Bank's loan-to-deposit ratio to about 90% from 100%.

2008 Prospects

With the formation of a new government in early 2008 we believe the Thai economy will resume its growth pace. We expect GDP to grow by about 4-5% for 2008 with accelerated public investments, continued strong exports and domestic consumption leading the growth. With a newly elected government inaugurated, we believe that the Thai economy will move in tandem with the other regional economies.

However, we note that rising oil and commodity prices, likelihood of recession in the United States and its impact on the imports from key trading partners, as well as the continued strengthening of the Thai Baht may exert some inflationary pressures on the economy.

It is anticipated that the second phase of the country's Financial Sector Master Plan (Phase II) will be finalized and this may liberalize the financial sector further as well as intensify further the competition among banks in the financial services sector.

UOB Thai will continue to focus on commercial lending to SME's and Personal Financial Services businesses. We hope to introduce more products that are innovative and flexible to meet customers' growing needs and sophistication.

Acknowledgement

I thank the Board of Directors for their wise counsel, the management and staff for their dedication, and our customers for their support.

Wee Cho Yaw Chairman

BOARD OF DIRECTORS

1. Mr. Wee Cho Yaw Chairman

Mr. Wee Ee Cheong
 Deputy Chairman
 Mr. Chinnawat Bulsuk
 Mr. Suebtrakul Soonthornthum
 Dr. Pongsak Hoontrakul
 Independent Director
 Independent Director

6. Mr. Lee Chin Yong Director
7. Ms. Hwee Wai Cheng Director
8. Mr. Wong Kim Choong Director
9. Mr. Chua Teng Hui Director
10. Mr. Lee Tse Tiong Director

MANAGEMENT TEAM

1. Mr. Wong Kim Choong President & CEO

2. Mr. Chua Teng Hui Deputy President & Deputy CEO

Mr. Goh Choo Han Dennis
 Mr. Lee Tse Tiong
 Mr. Ngeo Swee Guan Steven
 Senior Executive Vice President, Institutional Banking Group
 Senior Executive Vice President, Corporate Services Group
 Senior Executive Vice President, Credit Approval Group

6. Mr. Seow Chin Hwee Adrian Senior Executive Vice President, Central Operations, Delivery Channels &

Collections Group

7. Mr. Thanachai <u>Thanachaiary</u> Senior Executive Vice President, Personal Financial Services Group

8. Mrs. Patchanee <u>Sutheevitanunt</u> Executive Vice President, Global Markets Group

9. Mr. Sanchai <u>Apisaksirikul</u> Executive Vice President, Finance Sector

Mr. Somkid <u>Jiranuntarat</u>
 Mr. Khoo Wah Sun
 Executive Vice President, Information Technology Sector
 Mr. <u>Lim</u> Keng Teck
 Mrs. Sewsin <u>Singprasong</u>
 Executive Vice President, Human Resources Sector
 Mrs. Sewsin <u>Singprasong</u>
 Executive Vice President, Sales Management Sector

14. Miss Ngamjitt <u>Sirijindalert</u> Executive Vice President, PFS Middle Office Sector

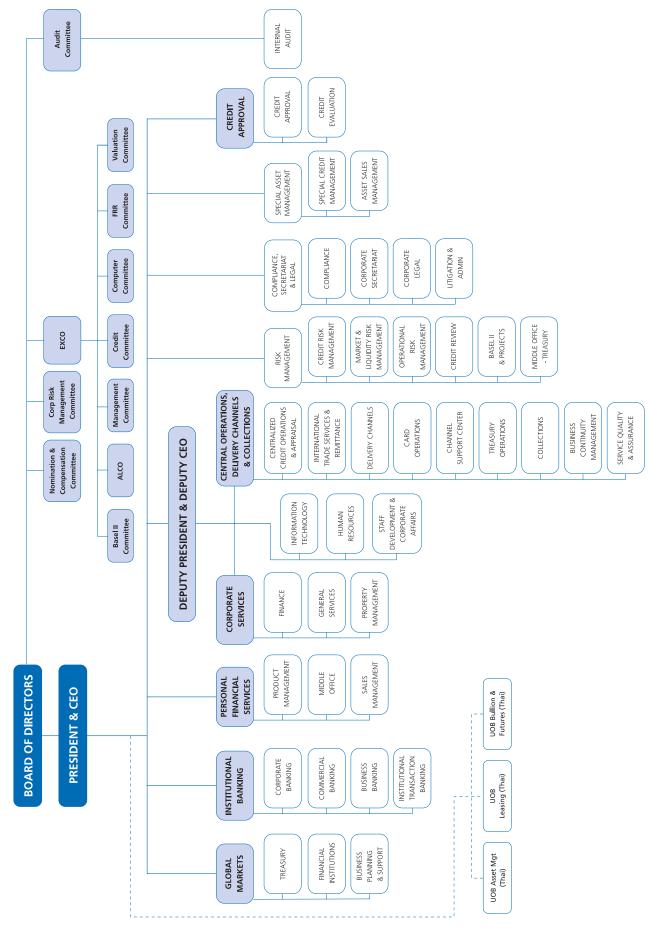
15. Mrs. Pimolrat <u>Tangkosakul</u> Executive Vice President, Staff Development & Corporate Affairs Sector
 16. Mr. Pornchai <u>Wiwatpattarakul</u> Executive Vice President, Compliance, Secretariat, and Legal Sector

17. Mrs. Roongthip <u>Angkasirisan</u> Senior Vice President, Risk Management Sector

18. Miss Vajee <u>Pramualrat</u> Senior Vice President, Special Asset Management Sector

Miss Piyaporn Ratanaprasartporn
 Miss Piyaporn Ratanaprasartporn
 Mrs. Sasitorn Rattanakul
 Senior Vice President, Business Banking Sector
 Mr. Lek Ruangnaovarat
 Miss Montira Utarapichat
 Senior Vice President, Internal Audit Sector
 Senior Vice President, Treasury Sector

ORGANIZATION CHART



Statutory Financial Results

The Bank reported a net loss of THB 89 million for the year 2007, compared to a net profit of THB 598 million in last year. This was mainly due to higher operating expenses and higher provision for loans.

Summarized Statutory Financial Results For the year ended 31 December 2007 and 2006

			THB million
Profit & Loss Statements	2007	2006	% change
	audited	audited	
Net income from interest and dividends	6,666	6,324	5.4
Non-interest income	2,457	2,375	3.5
Total income	9,123	8,699	4.9
Operating expenses	6,831	6,103	11.9
Operating profit	2,292	2,596	(11.7)
Provisions for doubtful debts	2,343	1,985	18.0
Net (loss) profit before tax	(51)	611	(108.3)
Income tax	38	13	192.3
Net (loss) profit after tax	(89)	598	(114.9)

			THB million
Key Balance Sheet Items	31 Dec. 07	31 Dec. 06	% change
	audited	audited	
Total assets	211,938	189,257	12.0
Total loans	148,341	157,543	(5.8)
NPLs	7,798	18,277	(57.3)
Total deposits	158,269	149,472	5.9

Net Interest Income (NII)

NII for the year 2007 was THB 6,666 million, an increase of THB 342 million or 5.4% compared to last year. Interest income grew 13.3% to THB 11,741 million, whereas interest expenses grew 25.7% to THB 5,074 million. This was due to the upward average interest rates in lending and deposit combined with significant increase in deposit volume and inter-bank lending.

Non-interest Income

Non-interest income was THB 2,457 million, an increase of 3.5% compared to last year. Gain on investment for the year 2007 was THB 135 million compared to the loss on investment of THB 192 million in last year. The improved gains on sale of government securities was from an active government securities market this year as well as a THB 60 million gain from the divestment of securities following the resolution of a major restructured account. Fee and services income, which is the major component of non-interest income, grew by 6.7% over the previous year to THB 1,856 million, mainly driven by higher fee income from sale of wealth management products. However, gain on foreign exchange declined by THB 235 million due mainly to higher FX swap cost of inter-bank placement. Rental income also dropped by THB 65 million, primarily from a decline in the Bank's subsidiary-UOB Leasing Co., Ltd's car rental portfolio.

Operating Expenses

The Bank's non-interest expense for the year 2007 was THB 6,831 million, an increase of 11.9% from last year. Staff expenses increased by 9.8% following higher average headcount and salary base compared to last year. The increase in non-interest expenses is also resulted from higher provision for properties foreclosed following prudent policy, and higher cost incurred for Basel II project.

Loan Provision

The Bank set aside the total of THB 2,343 million in loan loss provisions for the year 2007, which is THB 358 million higher than provision set for the year 2006. The incremental provision was largely for phase 2 and 3 of BOT's regulation on provision requirement, provisioning policies alignment to synchronize with the UOB Group Basel II program, sale of a major part of NPLs portfolio, and downgrading of a few accounts to NPLs status.

Capital Expenditure

Capital expenditure for 2007 totalled THB 780 million, compared to THB 309 million in 2006. The 2007 capital expenditure was mainly for computer equipment and application software for the Bank's Basel II project.

Dividend Payment

The Bank did not declare any dividends for 2007 since it still had a retained loss of THB 33,910 million as of end-2007 (in compliance with the Public Company Act that prohibits companies with negative retained earnings from declaring dividends).

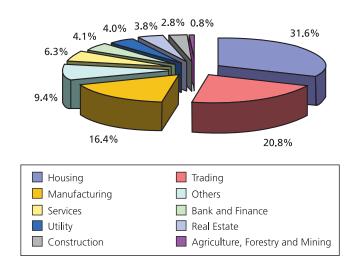
Assets

The total assets of the Bank and its subsidiaries as at 31 December 2007 were THB 211,938 million, an increase of 12.0% from 31 December 2006. The rise was largely from higher interbank and money market assets, which rose 157% from THB 7,718 million in 2006 to THB 19,811 million as at end-2007. Outstanding loans declined by THB 9,202 million or 5.8% to THB 148,341 million due primarily to THB 10.6 billion NPLs sold in April 2007.

Loans Portfolio

	% of :	% of total loans	
	2007	2006	
Housing	31.6	29.4	
Trading	20.8	19.6	
Manufacturing	16.4	19.6	
Others	9.4	9.2	
Services	6.3	5.6	
Bank and Finance	4.1	4.4	
Utility	4.0	4.5	
Real Estate	3.8	3.6	
Construction	2.8	2.8	
Agriculture, Forestry and Mining	0.8	1.3	
Total Loans	100.0	100.0	

Loan by Industry 2007



The Bank's housing loan portfolio grew from 29.4% of total loan as at end-2006 to 31.6% as at end-2007 due to competitive promotional campaigns. Proportion of loans to the trading industry also increased by 1.1% from 19.6% to 20.8%. However, loans to manufacturing industry declined by 3.2% to 16.4%.

Loans to Top 10 Customer Groups

	% 1	% to total loans	
	2007	2006	
Loans to top 10 customer groups	10.9	8.6	
Others	89.1	91.4	
Total Loans	100.0	100.0	

As at end-2007, loans to the 10 largest customer groups accounted for 10.9% of total loans, 2.3% points higher than the 8.6% recorded as at end-2006.

Classification of Loans*

		2007		2006
	THB million	%	THB million	%
Pass	138,256	93.8	137,998	87.2
Special mention	1,404	1.0	1,908	1.2
Total Performing loans	139,660	94.8	139,906	88.4
Substandard	1,324	0.9	1,951	1.2
Doubtful	949	0.6	1,029	0.7
Doubtful of loss	5,525	3.7	15,297	9.7
Total NPLs	7,798	5.2	18,277	11.6
Grand Total	147,458	100.0	158,183	100.0

Remarks * include interbank and money market loans

Asset Quality Ratios

		%
	2007	2006
NPLs / Total loans*	5.2	11.6
Provision doubtful accounts / NPLs	68.9	65.0
Provision for doubtful accounts / Total loans	3.6	7.5

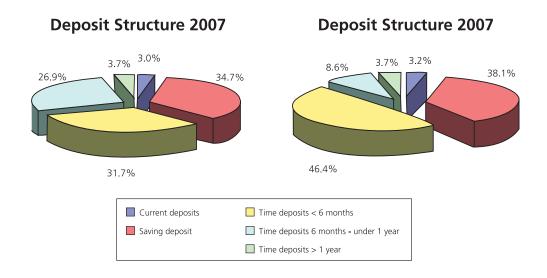
Remarks * include interbank and money market loans

NPLs Management

NPLs as at end-2007 amounted to THB 7.8 billion or 5.2% of total loans compared to THB 18.3 billion or 11.6% as at end-2006. The decrease in NPLs ratio was due primarily to the sale of a large amount of Non Performing Loans with principal balance of THB 10.6 billion in April 2007.

Deposit Structure

% to total deposits 2006 2007 Current deposits 3.0 3.2 Saving deposits 34.7 38.1 Time deposits 62.3 58.7 - under 6 months 31.7 46.4 - 6 months - under 1 year 26.9 8.6 - over 1 year 3.7 3.7 100.0 100.0 Total



As at 31 December 2007, the Bank and its subsidiaries had total deposits of THB 158,269 million, a rise of 5.9% from end-2006. Total saving deposits accounted for 34.7% of total deposits, whereas fixed deposits were 62.3%. The remaining of 3.0% was in current deposits. Loans to deposits ratio was 93.7% as at end-2007 compared to 105.4% as at end-2006.

Capital Funds

Capital Adequacy Ratios

		2007		2006
	THB million	%	THB million	%
Total capital	23,358	17.68	23,679	17.44
Tier 1 capital	21,833	16.53	22,211	16.36
Tier 2 capital and others	1,525	1.15	1,468	1.08

Total capital adequacy ratio stayed strong at 17.68% as at end-2007, an improvement over the 17.44% as at end-2006. Tier 1 capital rose to 16.53%. While, Tier 2 capital was 1.15% as at end-2007. Total capital adequacy and Tier 1 ratios were above the minimum requirement of the Bank of Thailand's of 8.50% and 4.25% respectively.

In an Extraordinary General Meeting held on 30 November 2007, shareholders approved the Bank's capital restructuring plan to eliminate its historical retained losses via a 72.5% reduction in the number of all shareholders on a pro-rata basis. In addition, shareholders also approved a plan to raise an additional THB 2.2 billion new capital to support future growth plans. This capital restructuring plan will be completed by end of March 2008.

REPORT OF INDEPENDENT AUDITOR

To The Shareholders of United Overseas Bank (Thai) Public Company Limited

I have audited the accompanying consolidated balance sheets of United Overseas Bank (Thai) Public Company Limited

and its subsidiaries as at 31 December 2007 and 2006, the related consolidated statements of income, changes in shareholders' equity and cash flows for the years then ended, and the separate financial statements of United

Overseas Bank (Thai) Public Company Limited for the same periods. These financial statements are the responsibility

of the Bank's management as to their correctness and the completeness of the presentation. My responsibility is to

express an opinion on these financial statements based on my audits.

I conducted my audits in accordance with generally accepted auditing standards. Those standards require that I plan

and perform the audit to obtain reasonable assurance about whether the financial statements are free of material

misstatement. An audit includes examining, on a test basis, evidence supporting the amounts and disclosures in the financial statements. An audit also includes assessing the accounting principles used and significant estimates

made by management, as well as evaluating the overall financial statements presentation. I believe that my audits

provide a reasonable basis for my opinion.

In my opinion, the financial statements referred to above present fairly, in all material respects, the financial position

of United Overseas Bank (Thai) Public Company Limited and its subsidiaries and of United Overseas Bank (Thai)

Public Company Limited as at 31 December 2007 and 2006, the results of their operations, and cash flows for the years

then ended in accordance with generally accepted accounting principles.

Without qualifying my opinion on the above financial statements, I draw attention to the matter as discussed in

Note 5 to the financial statements whereby, effective 1 January 2007, the Bank changed its accounting policy for

recording investments in subsidiaries and associates in the separate financial statements from the equity method to

the cost method. The Bank has thus restated the separate financial statements as at 31 December 2006 and for the year then ended to reflect this accounting change.

Under my report on the financial statements for the year ended 31 December 2006, I previously draw attention

to matter relating to a provision for non-performing loans, whereby in December 2006 the Bank of Thailand has

changed its guidelines in determining provisions for non-performing loans. Those new guidelines are effective in

three phases in the years 2006 and 2007. The Bank has set up provisions in 2006 against those loans which fall

under the 2006 criteria as required under the guidelines. The Bank will have to set up additional provision in 2007

in accordance with those guidelines but the amount cannot be determined at that stage as detailed in the report

for such period.

Ratana Jala

Certified Public Accountant (Thailand) No. 3734

Ernst & Young Office Limited

Bangkok: 5 March 2008

BALANCE SHEETS

AS AT 31 DECEMBER 2007 AND 2006

(Unit : Baht)

		CONCOL	DATED	CEDAR	(Unit : Bant)
		CONSOLI		SEPARATE NTS FINANCIAL STATEME	
	N	FINANCIAL S			
	Note	2007	2006	2007	2006
ACCETC			(Restated)		(Restated)
ASSETS	7	2 054 057 725	2 004 002 002	2 054 045 720	2 204 644 160
Cash	7	2,954,057,735	3,864,803,062	2,954,015,730	3,864,644,169
Interbank and money market items Domestic items	8				
Interest bearing		2 207 919 660	2 066 166 092	2 205 214 200	2 012 047 000
Non-interest bearing		2,297,818,660 1,330,904,777	2,066,166,983 1,486,477,824	2,285,214,398 1,328,584,233	2,013,947,880 1,486,425,545
Foreign items		1,330,904,777	1,400,477,024	1,320,304,233	1,460,425,545
Interest bearing		14 124 105 050	2 220 627 002	14 124 105 050	2 220 627 002
Non-interest bearing		14,134,195,858 2,048,218,441	3,238,637,002 926,320,898	14,134,195,858 2,048,218,441	3,238,637,002 926,320,898
Total interbank and money		2,040,210,441	920,320,696	2,046,216,441	920,320,696
market items - net		10 011 127 726	7 717 602 707	19,796,212,930	7,665,331,325
Securities purchased under resale		19,811,137,736	7,717,602,707	19,790,212,930	7,005,551,525
·	9	1,200,000,000	1,590,000,000	1,200,000,000	1,590,000,000
agreements Investments	10	1,200,000,000	1,390,000,000	1,200,000,000	1,390,000,000
Current investments - net	10	17,026,515,488	3,193,272,889	17,025,328,937	3,192,022,689
Long-term investments - net		8,882,630,120	7,014,861,536	8,875,737,296	7,006,160,329
Investments in subsidiaries and		0,002,030,120	7,014,001,550	0,073,737,290	7,000,100,329
associated companies - net	10.6	197,592,395	104,886,657	781,373,158	762,623,158
Total investments - net	10.0	26,106,738,003	10,313,021,082	26,682,439,391	10,960,806,176
Loans and accrued interest receivables	11	20,100,730,003	10,515,021,002	20,002,433,331	10,300,000,170
Loans		148,341,242,517	157,542,554,843	147,458,491,118	156,678,852,869
Accrued interest receivables		461,385,345	1,039,993,631	469,516,775	1,047,126,287
Total loans and accrued interest		401,303,343	1,033,333,031	403,310,773	1,047,120,207
receivables		148,802,627,862	158,582,548,474	147,928,007,893	157 725 979 156
Less : Allowance for doubtful		. 10,002,027,002	130,302,310,171	,520,001,055	137,723,373,130
accounts	12	(5.374.708.788)	(11,841,552,248)	(5.184.856.284)	(11 704 495 187)
Less : Revaluation allowance for		(2,21 1,1 00,1 00,	(,6,652,26)	(5) 10 1,050,20 1,	(,,,
debt restructuring	13	(695,808)	(30,388,805)	(695,808)	(30,388,805)
Loans and accrued interest		(220,022,	(==,===,===,	(000,000,	(==,==,,===,
receivables - net		143,427,223,266	146,710,607,421	142,742,455,801	145,991,095,164
Properties foreclosed - net	14	10,827,358,852	12,097,415,475	10,827,358,851	12,097,415,473
Customers' liabilities under acceptances		161,763,991	111,086,566	161,763,991	111,086,566
Premises and equipment - net	15	4,031,990,808	3,995,461,038	3,968,328,137	3,849,719,588
Unrealised gain on derivatives		1,243,610,138	1,060,376,501	1,243,610,138	1,060,376,501
Intangible assets - net	16	947,013,082	787,530,078	941,262,986	781,781,480
Other assets - net	17	1,227,125,364	1,009,196,385	1,122,079,549	942,193,510
TOTAL ASSETS		211,938,018,975	189,257,100,315	211,639,527,504	188,914,449,952

The accompanying notes are an integral part of the financial statements.

BALANCE SHEETS (CONTINUED)

AS AT 31 DECEMBER 2007 AND 2006

(Unit : Baht)

	CONSOLIDATED			SEPAR	ATE
		FINANCIAL S	TATEMENTS	FINANCIAL ST	TATEMENTS
	Note	2007	2006	2007	2006
			(Restated)		(Restated)
LIABILITIES AND SHAREHOLDERS'	EQU	ITY			
Deposits	19				
Deposits in Baht		157,121,739,494	148,161,633,219	157,226,676,157	148,329,449,000
Deposits in foreign currencies		1,147,444,549	1,310,393,140	1,147,444,549	1,310,393,140
Total deposits		158,269,184,043	149,472,026,359	158,374,120,706	149,639,842,140
Interbank and money market items	20				
Domestic items					
Interest bearing		8,682,290,424	5,497,424,370	8,951,156,407	5,456,629,108
Non-interest bearing		437,484,682	327,209,028	437,489,682	327,214,028
Foreign items					
Interest bearing		3,129,972	3,051,103	3,129,972	3,051,103
Non-interest bearing		507,474,110	726,373,272	507,474,110	726,373,272
Total interbank and money market items		9,630,379,188	6,554,057,773	9,899,250,171	6,513,267,511
Liabilities payable on demand		2,546,598,312	1,816,596,138	2,546,598,312	1,816,596,138
Borrowings	21				
Short-term borrowings		11,904,377,396	1,996,797,683	11,904,377,396	2,046,797,683
Long-term borrowings		39,927,533	15,170,000	39,927,533	15,170,000
Total borrowings		11,944,304,929	2,011,967,683	11,944,304,929	2,061,967,683
Bank's liabilities under acceptances		161,763,991	111,086,566	161,763,991	111,086,566
Interest payable		1,299,517,145	717,944,634	1,301,572,898	718,180,635
Accrued expenses		1,568,230,366	1,442,225,948	1,491,284,793	1,385,767,406
Unrealised loss on derivatives		797,204,090	873,188,456	797,204,090	873,188,456
Other liabilities	22	1,342,875,853	1,978,391,166	1,239,477,000	1,909,426,236
TOTAL LIABILITIES		187,560,057,917	164,977,484,723	187,755,576,890	165,029,322,771

BALANCE SHEETS (CONTINUED)

AS AT 31 DECEMBER 2007 AND 2006

(Unit : Baht)

		CONSOLI	DATED	SEPARATE	
		FINANCIAL ST	TATEMENTS	FINANCIAL STATEMENTS	
	Note	2007	2006	2007	2006
			(Restated)		(Restated)
SHAREHOLDERS' EQUITY					
Share capital	23				
Registered share capital					
8,217,062,166 ordinary shares					
at par value of Baht 10 each		82,170,621,660	82,170,621,660	82,170,621,660	82,170,621,660
Issued and fully paid-up share capital					
8,217,062,166 ordinary shares					
at par value of Baht 10 each		82,170,621,660	82,170,621,660	82,170,621,660	82,170,621,660
Discount on share capital		(25,661,349,235)	(25,661,349,235)	(25,661,349,235)	(25,661,349,235)
Revaluation surplus on fixed assets		1,060,402,698	1,056,108,003	1,060,402,698	1,056,108,003
Revaluation surplus on investments	10.3	251,975,386	96,007,816	242,305,359	90,424,490
Retained earnings (Deficits)					
Appropriated					
Statutory reserve	24	367,591,201	367,591,201	367,591,201	367,591,201
Other reserve	25	72,000,000	72,000,000	72,000,000	72,000,000
Unappropriated (deficits)		(33,910,602,074)	(33,845,763,070)	(34,367,621,069)	(34,210,268,938)
Equity attributable to the Bank's					
shareholders		24,350,639,636	24,255,216,375	23,883,950,614	23,885,127,181
Minority interests		27,321,422	24,399,217	-	-
TOTAL SHAREHOLDERS' EQUITY		24,377,961,058	24,279,615,592	23,883,950,614	23,885,127,181
TOTAL LIABILITIES AND					
SHAREHOLDERS' EQUITY		211,938,018,975	189,257,100,315	211,639,527,504	188,914,449,952

BALANCE SHEETS (CONTINUED)

AS AT 31 DECEMBER 2007 AND 2006

					_			
•		n			B	2 1	1	٠١
•	u	ш	ı	-	D	aı	ш	.,

					` ,		
		CONSOL	IDATED	SEPAR	SEPARATE		
		FINANCIAL S	TATEMENTS	FINANCIAL ST	TATEMENTS		
	Note	2007	2006	2007	2006		
			(Restated)		(Restated)		
OFF-BALANCE SHEET ITEMS	29.1						
- CONTINGENCIES AND							
COMMITMENTS							
Avals to bills and guarantees							
of loans		962,428,681	1,052,238,507	962,428,681	1,052,238,507		
Liabilities under unmatured							
import bills		1,368,606,270	1,158,858,246	1,368,606,270	1,158,858,246		
Letters of credit		3,732,541,640	2,134,030,581	3,732,541,640	2,134,030,581		
Other contingencies and							
commitments		192,779,867,660	125,208,312,836	192,779,867,660	125,208,312,836		

(Wong Kim Choong)
President & Chief Executive Officer

SUPERS BAIR (THAN PUBLIC CONTROLLAR)

(Lee Tse Tiong)

Director & Senior Executive Vice President

INCOME STATEMENTS

FOR THE YEARS ENDED 31 DECEMBER 2007 AND 2006

(Unit : Baht)

	CONSOLIDATED			SEPARATE		
		FINANCIAL ST	TATEMENTS	FINANCIAL ST	ATEMENTS	
	Note	2007	2006	2007	2006	
			(Restated)		(Restated)	
Interest and dividend income						
Loans		9,266,905,246	9,245,218,179	9,341,968,553	9,316,911,119	
Interbank and money market items		1,530,210,910	419,477,489	1,529,394,346	416,745,156	
Hire-purchase and financial lease		192,095,593	177,965,600	-	-	
Investments		751,500,209	518,847,582	758,513,729	529,499,512	
Total interest and dividend income		11,740,711,958	10,361,508,850	11,629,876,628	10,263,155,787	
Interest expenses						
Deposits		4,804,456,434	3,639,412,969	4,807,321,929	3,641,071,753	
Interbank and money market items		196,925,974	307,824,683	198,739,403	310,685,436	
Short-term borrowings		72,841,995	58,164,792	73,222,132	57,454,142	
Long-term borrowings		-	32,410,959	-	32,410,959	
Total interest expenses		5,074,224,403	4,037,813,403	5,079,283,464	4,041,622,290	
Net interest and dividend income		6,666,487,555	6,323,695,447	6,550,593,164	6,221,533,497	
Bad debts and doubtful accounts		(2,343,359,857)	(1,985,212,188)	(2,282,374,827)	(1,980,834,478)	
Net interest and dividend income after						
bad debts and doubtful accounts		4,323,127,698	4,338,483,259	4,268,218,337	4,240,699,019	
Non-interest income						
Gains (losses) on investments	27	134,963,895	(192,225,302)	132,713,895	(192,275,902)	
Share of (loss) profit from investment						
in associated company		(12,590,624)	9,949,475	-	-	
Fees and service income						
Acceptances, avals and guarantees		10,289,200	11,848,914	10,289,200	11,848,914	
Others		1,845,215,572	1,727,345,305	1,556,253,002	1,579,553,541	
Gains on exchange		189,897,684	425,113,272	189,897,700	425,113,272	
Rental income		165,436,562	230,210,560	99,429,932	102,825,951	
Other income		123,573,141	162,404,798	49,090,428	86,810,656	
Total non-interest income		2,456,785,430	2,374,647,022	2,037,674,157	2,013,876,432	

INCOME STATEMENTS (CONTINUED)

FOR THE YEARS ENDED 31 DECEMBER 2007 AND 2006

(Unit: Baht)

		CONSOLIE	DATED	SEPARATE		
		FINANCIAL ST	ATEMENTS	FINANCIAL STA	ATEMENTS	
	Note	2007	2006	2007	2006	
			(Restated)		(Restated)	
Non-interest expenses						
Personnel expenses		2,679,885,831	2,441,596,845	2,533,993,156	2,321,698,602	
Premises and equipment expenses		1,178,586,576	1,086,029,694	1,094,957,323	937,161,490	
Taxes and duties		434,123,002	452,267,776	432,858,220	450,906,084	
Fees and service expenses		715,083,089	691,947,792	652,236,395	678,089,365	
Directors' remuneration	33	8,625,000	10,100,000	8,460,000	8,775,000	
Payments to the Financial Institutions						
Development Fund		651,490,072	613,537,598	651,490,073	613,537,598	
Losses (gains) on properties						
foreclosed	28	252,478,510	(91,821,581)	252,545,398	(90,038,704)	
Other expenses		913,774,257	898,298,930	860,513,165	852,120,602	
Total non-interest expenses		6,834,046,337	6,101,957,054	6,487,053,730	5,772,250,037	
(Loss) Income before income tax and						
minority interests		(54,133,209)	611,173,227	(181,161,236)	482,325,414	
Income tax	34	37,842,695	13,456,145	-	-	
(Loss) Income before minority interests		(91,975,904)	597,717,082	(181,161,236)	482,325,414	
Losses in subsidiaries in respect of						
minority shareholders		3,327,795	486,649	-	_	
Net (loss) income for the years		(88,648,109)	598,203,731	(181,161,236)	482,325,414	
- · //	25					
Basic (losses) earnings per share	35	40		(a		
Net (loss) income		(0.01)	0.07	(0.02)	0.06	

STATEMENTS OF CHANGES IN SHAREHOLDERS' EQUITY

FOR THE YEARS ENDED 31 DECEMBER 2007 AND 2006

CONSOLIDATED FINANCIAL STATEMENTS

(Unit: Baht)

						1		
			Revaluation	Revaluation				
4	Issued and paid-up	Discount on	surplus on	surplus on	Retained earr	Retained earnings (Deficits)	Minority	
	share capital	share capital	fixed assets	investments	Appropriated	Unappropriated	interests	Total
Beginning balance as of 1 January 2006 - as previously reported	82,170,621,660	(25,661,349,235)	740,810,478	132,139,592	439,591,201	(34,420,038,394)	6,136,040	23,407,911,342
Cumulative effect of the change in an accounting policy								
of an associated company (Note 5)	1	ı	ı	1,520,143	•	(28,210,700)	•	(26,690,557)
Beginning balance as of 1 January 2006 - as restated	82,170,621,660	(25,661,349,235)	740,810,478	133,659,735	439,591,201	(34,448,249,094)	6,136,040	23,381,220,785
Revaluation surplus on fixed assets	1	ı	319,579,818	1	•	1	•	319,579,818
Amortisation of revaluation surplus on fixed assets	1	•	(4,282,293)	1	•	4,282,293	•	•
Decrease in revaluation surplus on investments	1	ı	•	(37,651,919)	•		•	(37,651,919)
Gains (losses) not yet recognised in the income statements	82,170,621,660	(25,661,349,235)	1,056,108,003	96,007,816	439,591,201	(34,443,966,801)	6,136,040	23,663,148,684
Minority interests	1	ı	•	•	•	1	18,749,826	18,749,826
Net income for the year (Restated)	1	ı	•	•	•	598,203,731	(486,649)	597,717,082
Ending balance as of 31 December 2006	82,170,621,660	(25,661,349,235)	1,056,108,003	96,007,816	439,591,201	(33,845,763,070)	24,399,217	24,279,615,592
Beginning balance as of 1 January 2007 - as previously reported	82,170,621,660	(25,661,349,235) 1,056,108,003	1,056,108,003	93,744,071	439,591,201	439,591,201 (33,814,579,517)	24,399,217	24,399,217 24,308,535,400
Cumulative effect of the change in an accounting policy								
of an associated company (Note 5)	1	1	1	2,263,745		(31,183,553)		(28,919,808)
Beginning balance as of 1 January 2007 - as restated	82,170,621,660	(25,661,349,235)	1,056,108,003	96,007,816	439,591,201	(33,845,763,070)	24,399,217	24,279,615,592
Revaluation surplus on fixed assets	1	1	28,103,800	•	•	ı		28,103,800
Amortisation of revaluation surplus on fixed assets	1	ı	(23,809,105)	•	•	23,809,105	•	•
Increase in revaluation surplus on investments	•	1	ı	155,967,570	•	1	•	155,967,570
Gains (losses) not yet recognised in the income statements	82,170,621,660	(25,661,349,235) 1,060,402,698	1,060,402,698	251,975,386	439,591,201	(33,821,953,965)	24,399,217	24,463,686,962
Minority interests	ı	•		1	•	ı	6,250,000	6,250,000

The accompanying notes are an integral part of the financial statements.

(91,975,904) 24,377,961,058

(3,327,795)

(88,648,109) (33,910,602,074)

439,591,201

251,975,386

(25,661,349,235) 1,060,402,698

82,170,621,660

Ending balance as of 31 December 2007

Net loss for the year

STATEMENTS OF CHANGES IN SHAREHOLDERS' EQUITY

FOR THE YEARS ENDED 31 DECEMBER 2007 AND 2006

(Unit: Baht)

			SEPARATE FI	SEPARATE FINANCIAL STATEMENTS	ENTS		
			Revaluation	Revaluation			
	Issued and paid-up	Discount on	surplus on	surplus on	Retained earr	Retained earnings (Deficits)	
	share capital	share capital	fixed assets	investments	Appropriated	Unappropriated	Total
Beginning balance as of 1 January 2006 - as previously reported	82,170,621,660	(25,661,349,235)	740,810,478	132,139,592	439,591,201	(34,420,038,394)	23,401,775,302
Cumulative effect of the change in accounting policy for investment							
in subsidiaries and an associated company (Note 5)	•	1	•	3,394,012	•	(276,838,251)	(273,444,239)
Beginning balance as of 1 January 2006 - as restated	82,170,621,660	(25,661,349,235)	740,810,478	135,533,604	439,591,201	(34,696,876,645)	23,128,331,063
Revaluation surplus on fixed assets	1	ı	319,579,818	1	•	1	319,579,818
Amortisation of revaluation surplus on fixed assets	1	ı	(4,282,293)	1	•	4,282,293	1
Decrease in revaluation surplus on investments	1	ı	•	(45,109,114)	•	1	(45,109,114)
Gains (losses) not yet recognised in the income statements	82,170,621,660	(25,661,349,235)	1,056,108,003	90,424,490	439,591,201	(34,692,594,352)	23,402,801,767
Net income for the year (Restated)	•	ı	1	1	•	482,325,414	482,325,414
Ending balance as of 31 December 2006	82,170,621,660	(25,661,349,235)	1,056,108,003	90,424,490	439,591,201	(34,210,268,938)	23,885,127,181
Beginning balance as of 1 January 2007- as previously reported	82,170,621,660	(25,661,349,235)	1,056,108,003	93,744,071	439,591,201	(33,814,579,517)	24,284,136,183
Cumulative effect of the change in accounting policy for investment							
in subsidiaries and an associated company (Note 5)	1	1	•	(3,319,581)	,	(395,689,421)	(300'600'668)
Beginning balance as of 1 January 2007 - as restated	82,170,621,660	(25,661,349,235)	1,056,108,003	90,424,490	439,591,201	(34,210,268,938)	23,885,127,181
Revaluation surplus on fixed assets	1	ı	28,103,800	1	•	1	28,103,800
Amortisation of revaluation surplus on fixed assets	1	ı	(23,809,105)	1	•	23,809,105	1
Increase in revaluation surplus on investments	•	1		151,880,869		1	151,880,869
Gains (losses) not yet recognised in the income statements	82,170,621,660	(25,661,349,235)	1,060,402,698	242,305,359	439,591,201	(34,186,459,833)	24,065,111,850
Net loss for the year	•	1	•	-	•	(181,161,236)	(181,161,236)
Ending balance as of 31 December 2007	82,170,621,660	(25,661,349,235)	1,060,402,698	242,305,359	439,591,201	(34,367,621,069)	23,883,950,614

The accompanying notes are an integral part of the financial statements.

CASH FLOWS STATEMENTS

FOR THE YEARS ENDED 31 DECEMBER 2007 AND 2006

(Unit : Baht)

	CONSOLIDATED		SEPARATE		
	FINANCIAL ST	ATEMENTS	FINANCIAL STA	ATEMENTS	
	2007	2006	2007	2006	
		(Restated)		(Restated)	
CASH FLOWS FROM OPERATING ACTIVITIES					
Net income (loss) for the years	(88,648,109)	598,203,731	(181,161,236)	482,325,414	
Adjustments to reconcile net income (loss)					
to net cash provided by (used in)					
operating activities:					
Losses in subsidiaries in respect of					
minority shareholders	(3,327,795)	(486,649)	-	-	
Share of (profit) loss from investment in					
an associated company under equity					
method	12,590,624	(9,949,475)	-	-	
Depreciation	431,152,113	453,394,342	365,570,022	327,130,256	
Amortisation and losses on assets written off	117,242,595	105,673,705	116,758,232	105,689,524	
Amortisation of goodwills	1,654,767	1,654,767	-	-	
Unrealised losses on revaluation of investments	7,726,160	2,838,353	7,726,160	2,838,353	
Losses on impairment of investments					
(Reversal)	1,367,101	274,915,359	16,367,101	274,915,359	
Bad debt and doubtful accounts - loans					
and accrued interest receivables	2,769,873,586	2,459,583,411	2,707,873,585	2,456,363,411	
Losses on impairment of other assets	14,520,296	(75,371,791)	14,520,296	(75,371,791)	
Interest income recognised by amortisation					
of revaluation allowance from debt					
restructuring	(811,304)	(3,156,936)	(811,304)	(3,156,936)	
Losses on impairment of properties foreclosed	300,000,000	208,281,745	300,000,000	209,674,864	
Gain on disposal of investments	(26,563,410)	(47,349,823)	(39,313,410)	(47,299,223)	
Gains on disposal of premises and equipment	(75,259,823)	(76,614,620)	(9,217,584)	(17,256,848)	
Gains on exchange	(489,947,202)	(220,655,469)	(489,947,202)	(220,655,469)	
Amortisation of premium (discount) on					
long-term investments - net	280,345	(3,795,415)	280,345	(3,725,827)	
Amortisation of prepaid interest expenses	20,750,170	7,569,010	20,750,170	7,569,010	
Increase in interest and dividend income					
receivables	(44,664,949)	(102,347,017)	(45,663,722)	(103,415,410)	
Decrease (increase) in accrued other income	67,567,226	(9,935,915)	67,300,487	(17,827,962)	
Increase in accrued interest expenses	581,573,653	390,008,325	583,393,405	390,124,354	
Increase in accrued other expenses	126,004,418	21,428,895	105,517,387	33,982,110	
Net income from operating activities before					
changes in operating assets and liabilities	3,723,080,462	3,973,888,533	3,539,942,732	3,801,903,189	

The accompanying notes are an integral part of the financial statements.

CASH FLOWS STATEMENTS (CONTINUED)

FOR THE YEARS ENDED 31 DECEMBER 2007 AND 2006

(Unit: Baht)

	CONSOLII	DATED	SEPARATE		
	FINANCIAL ST		FINANCIAL ST		
	2007	2006	2007	2006	
		(Restated)		(Restated)	
(Increase) decrease in operating assets					
Interbank and money market items	(12,143,449,034)	4,451,695,545	(12,180,528,871)	4,436,589,629	
Securities purchased under resale					
agreements	390,000,000	(590,000,000)	390,000,000	(590,000,000)	
Investment in securities for trading	(12,219,256,182)	(1,930,019,982)	(12,219,256,182)	(1,930,019,982)	
Loans	(180,296,729)	7,671,753	(130,129,555)	199,390,265	
Properties foreclosed	1,430,345,747	1,209,761,940	1,408,432,554	1,203,539,116	
Other assets	404,468,221	398,042,880	442,511,161	383,902,731	
Increase (decrease) in operating liabilities					
Deposits	8,672,838,920	(3,260,353,603)	8,720,034,191	(3,119,346,107)	
Interbank and money market items	3,077,246,429	(2,950,436,330)	3,386,907,674	(10,596,446,055)	
Liabilities payable on demand	730,633,718	(392,504,150)	730,633,718	(392,504,150)	
Securities sold under repurchase					
agreements	-	(100,000,000)	-	(100,000,000)	
Short-term borrowings	9,907,579,713	(1,106,412,317)	9,857,579,713	(826,412,317)	
Other liabilities	(773,832,756)	452,759,656	(808,266,679)	468,383,825	
Net cash provide by (used in) operating					
activities	3,019,358,509	164,093,925	3,137,860,456	(7,061,019,856)	
CASH FLOWS FROM INVESTING ACTIVIT	IES				
Proceeds from sales of investments	27,102,234,529	5,094,663,733	27,096,380,038	5,062,597,545	
Cash paid for investments	(30,413,259,246)	(4,126,526,388)	(30,432,009,245)	(4,182,776,563)	
Capital refunded from a liquidated					
subsidiary	-	-	-	7,429,987,457	
Dividend received from investment in					
an associated company	7,132,270	11,044,518	-	-	
Proceeds from sales of premises and					
equipment	125,387,460	117,155,158	9,449,397	21,605,022	
Purchases of premises and equipment	(519,964,606)	(195,443,105)	(486,565,470)	(189,364,113)	
Purchases of intangible assets	(262,641,776)	(152,311,314)	(260,501,148)	(149,716,216)	
Net cash (used in) provided by investing					
activities	(3,961,111,369)	748,582,602	(4,073,246,428)	7,992,333,132	

CASH FLOWS STATEMENTS (CONTINUED)

FOR THE YEARS ENDED 31 DECEMBER 2007 AND 2006

(Unit : Baht)

	CONSOLI	DATED	SEPARATE		
	FINANCIAL ST	TATEMENTS	FINANCIAL STA	ATEMENTS	
	2007	2006	2007	2006	
		(Restated)		(Restated)	
CASH FLOWS FROM FINANCING ACTIVITIES					
Cash received from minority interest for					
call-up share capital of a subsidiary company	6,250,000	18,749,826	-	-	
Increase (decrease) in long-term borrowings	24,757,533	(2,000,862,689)	24,757,533	(2,000,862,689)	
Net cash provided by (used in) financing					
activities	31,007,533	(1,982,112,863)	24,757,533	(2,000,862,689)	
NET DECREASE IN CASH	(910,745,327)	(1,069,436,336)	(910,628,439)	(1,069,549,413	
CASH AS AT 1 JANUARY	3,864,803,062	4,934,239,398	3,864,644,169	4,934,193,582	
CASH AS AT 31 DECEMBER	2,954,057,735	3,864,803,062	2,954,015,730	3,864,644,169	
SUPPLEMENTAL DISCLOSURES					
OF CASH FLOWS INFORMATION					
Cash paid during the years for					
Interest expenses	4,492,650,750	3,647,805,078	4,495,890,059	3,651,497,935	
Income tax	68,077,048	64,462,903	41,480,916	38,791,809	
Non-cash item					
Properties foreclosed received in					
settlement of debts from borrowers	460,289,124	483,418,143	438,375,932	472,298,349	

NOTES TO CONSOLIDATED FINANCIAL STATEMENTS

FOR THE YEARS ENDED 31 DECEMBER 2007 AND 2006

1. GENERAL INFORMATION

United Overseas Bank (Thai) Public Company Limited ("the Bank") was incorporated as a public company under Thai Laws. Its registered head office is located at 191 South Sathon Road, Sathon, Bangkok. The Bank's main business is commercial banking. As at 31 December 2007, the Bank conducts its business through a network of 152 branches, covering all parts of Thailand, and 1 overseas branch (2006: 153 domestic branches and 1 overseas branch). Its major shareholder is United Overseas Bank Limited, a company registered in Singapore. As at 31 December 2007 and 2006, the combined staff of the Bank and its subsidiaries totaled 4,114 persons and 4,114 persons, respectively (The Bank only: 3,972 persons and 3,968 persons, respectively).

On 16 March 2006, a meeting of the Bank's Board of Directors approved the delisting of the Bank's ordinary shares from the Stock Exchange of Thailand ("SET") because the Bank currently has no intention to raise funds via the SET for its business expansion, and with the existing small number of minority shares on the market, there is little interest in its shares from investors through the SET. This voluntary delisting was approved by the Bank's Annual General Meeting of shareholders on 21 April 2006.

United Overseas Bank Limited (UOB) in Singapore undertook a delisting tender offer for the remaining share capital of United Overseas Bank (Thai) Public Company Limited in accordance with the prevailing regulatory requirements. Following the completion of the delisting tender offer at end July 2006, UOB held 99.58% of United Overseas Bank (Thai) Public Company Limited. Subsequently as at 31 December 2007, UOB holds 99.60% of United Overseas Bank (Thai) Public Company Limited (2006: 99.59%).

The Board of Governors of the Stock Exchange of Thailand then approved the delisting of the Bank. The Bank was formally delisted from the Stock Exchange of Thailand on 12 August 2006.

2. MERGER

The merger between Bank of Asia Public Company Limited ("BOA") and UOB Radanasin Bank Public Company Limited ("UOBR") under Section 38 quarter of the Commercial Banking Act 2505 ("CBA") was completed on 28 November 2005, with UOBR transferring all of its business, including all assets, rights, obligations and encumbrances, to the Bank. Following the merger, the Bank has changed its name to United Overseas Bank (Thai) Public Company Limited ("UOBT"). Subsequently, on 2 May 2006, the Bank had again registered the change of its Thai name to Ta-na-karn UOB Jam-kad (Ma-ha-chon) with the Ministry of Commerce.

Under the merger plan, UOBR's net asset value was transferred to UOBT in exchange of a promissory note amounted Baht 7,529 million, due at call and bearing interest at a fixed rate of 0.01 percent per annum.

As part of the merger approval obtained from the Ministry of Finance on 7 September 2005, UOBR returned its banking license to the Ministry of Finance on 4 September 2006. On 20 November 2006, the Shareholders of UOBR approved to liquidate the company, appointed a liquidator and changed the name from UOB Radanasin Bank Public Company Limited to UOB Radanasin Public Company Limited. On 25 December 2006, UOBR called back the full amount of P/N plus interest from UOBT and on 26 December 2006, UOBR had partially returned the capital fund amounting to Baht 7,430 million to its shareholders, including UOBT.

On 18 May 2005, the Ministry of Finance had granted permission for the combination of the BIBF operation with the Bank's commercial banking operations and ordering the Bank to return its BIBF license in due course. The Bank then returned its BIBF license to the Bank of Thailand and the Ministry of Finance on 13 October 2006.

3. BASIS OF PREPARATION

The financial statements have been prepared in accordance with accounting standards enunciated under the Accounting Profession Act B.E. 2547. The presentation of the financial statements has been made in compliance with the requirement of the Notification of the Bank of Thailand ("The BOT") dated 10 May 2001 relating to the format of the financial statements of commercial banks.

The financial statements have been prepared on a historical cost basis except for those that have been disclosed in the accounting policy.

4. BASIS OF CONSOLIDATION

These consolidated financial statements include the financial statements of United Overseas Bank (Thai) Public Company Limited and the following subsidiaries.

							Percentage of	f income
					Percentage	of total	included	l in
			Percenta	ige of	assets incl	uded in	consolidated	income
			share ho	ldings	consolidate	d assets	for the year	ended
		Country of	As at 31 De	ecember	As at 31 De	cember	31 Decen	nber
	Business type	registration	2007	2006	2007	2006	2007	2006
Subsidiaries								
UOB Leasing (Tha	ni)							
Co., Ltd.	Leasing	g Thailand	99.99	99.99	1.27	1.50	2.61	3.25
UOB Asset								
Management	Fund	d						
(Thai) Co., Ltd.	Managemen	t Thailand	99.99	99.99	0.03	0.06	3.00	1.79
UOB Bullion &								
Futures (Thai)	Derivative	S						
Co., Ltd.	Brokerage	e Thailand	75.00	75.00	0.02	-	0.01	-
Subsidiary not i	ncluded							
in consolidate	d							
financial state	ements							
UOB Radanasin								
Public Co., Ltd.	Liquidation	n Thailand	99.99	99.99	-	-	-	-

Subsidiaries are entities in which the Bank has control over financial and operating policies of those entities. Subsidiaries are consolidated from the date on which effective control is transferred to the Bank and are no longer consolidated from the date of disposal. Significant accounting policies of subsidiaries are also consistent with the

policies adopted by the Bank. The effects to the consolidated financial statements of all significant transactions between the Bank and its subsidiaries are eliminated in the consolidated financial statements, including investment in subsidiaries and share capital of subsidiaries. Minority interest is disclosed separately in shareholders' equity.

The consolidated financial statements for the year ended 31 December 2007 excluded the financial statements of a subsidiary company, UOB Radanasin Public Company Limited, which was registered for dissolution with the Ministry of Commerce and was under liquidation process, and the Bangkok International Banking Facility, which was combined with the Bank's operation and returned license to the Ministry of Finance.

The accompanying financial statements include the accounts of all branches after elimination of significant inter-branch transactions and balances.

However, if the Bank receives shares as a result of debt restructuring of a borrower, which causes the Bank to hold more than 20 or 50 percent of the shares of such company, the Bank will not treat that investee company as an associated or a subsidiary company, but will treat it as general investments since the Bank intends to hold such shares only temporarily.

The consolidated financial statements do not include the financial statements of unit trusts in which the Bank holds more than 50 percent of their issued units since the Bank has no control over their financial and operating policies.

The separate financial statements, which present investments in subsidiaries and associates presented under the cost method, have been prepared solely for the benefit of the public.

5. ADOPTION OF NEW ACCOUNTING STANDARDS

5.1 Adoption of new accounting standards during the year

The Federation of Accounting Professions (FAP) has issued Notification No. 9/2550, 38/2550 and 62/2550 that mandates the use of the following new Thai Accounting Standards:-

a) Accounting Standards effective for the current year

TAS 44 (revised 2007) Consolidated Financial Statements and Separate Financial Statements
TAS 45 (revised 2007) Investments in Associates

TAS 46 (revised 2007) Interests in Joint Ventures

These accounting standards become effective for the financial statements for fiscal years beginning on or after 1 January 2007. During the current year, the Company changed its accounting policy for recording investments in subsidiaries and associate in the separate financial statements in order to comply with the revised Thai Accounting Standards No. 44 and 45 as discussed in Note 5.2.

b) Accounting Standards which are not effective for the current year

TAS 25 (revised 2007)	Cash Flow Statements
TAS 29 (revised 2007)	Leases
TAS 31 (revised 2007)	Inventories
TAS 33 (revised 2007)	Borrowing Costs
TAS 35 (revised 2007)	Presentation of Financial Statements
TAS 39 (revised 2007)	Accounting Policies, Changes in Accounting Estimates and Errors
TAS 41 (revised 2007)	Interim Financial Reporting
TAS 43 (revised 2007)	Business Combinations
TAS 49 (revised 2007)	Construction Contracts
TAS 51	Intangible Assets

These accounting standards will become effective for the financial statements for fiscal years beginning on or after 1 January 2008. The management has assessed the effect of these revised accounting standards and believes that they will not have any significant impact on the financial statements for the year in which they are initially applied.

5.2 Change in accounting policy for recording investments in subsidiaries and associate in the separate financial statements

During the current year, the Bank changed its accounting policy for recording investments in subsidiary and associated companies in the separate financial statements from the equity method to the cost method, in compliance with Accounting Standard No. 44 (Revised 2007) regarding "Consolidated Financial Statements and Separate Financial Statements", under which investments in subsidiaries, jointly controlled entities and associates are to be presented in the separate financial statements under the cost method. In addition, the accounting policies of the subsidiary and associated companies presented in consolidated financial statement has also been changed to comply with the Bank's accounting policies for like transactions and other events in similar circumstance.

In this regard, the Bank has restated the previous period's separate financial statements as though the investments in the subsidiary and associated companies had originally been recorded using the cost method. The change has the effect of decreasing net income in the separate income statements for the years ended 31 December 2007 and 2006 by Baht 93 million (Baht 0.01 per share) and Baht 119 million (Baht 0.01 per share), respectively. The cumulative effect of the change in accounting policy has been presented under the heading of "Cumulative effect of the change in accounting policy for investments in subsidiaries and an associated company" in the separate statements of changes in shareholders' equity.

In addition to the change as detailed above, the Bank has adjusted the financial statements of an associated company which applied deferred income tax accounting policy. The change was made in order to align accounting policy of that company with those of the Bank, which do not adopt deferred income tax accounting. In this regard, the Bank restated its prior year financial statements as though significant accounting policies of such associated company are consistent with the policies adopted by the Bank. The cumulative effect of the change in accounting policy of an associated company has been presented under the heading of "Cumulative effect of the change in an accounting policy of an associated company" in the consolidated statements of changes in shareholders' equity.

6. SIGNIFICANT ACCOUNTING POLICIES

Significant accounting policies adopted by the Bank and its subsidiaries are summarised below.

6.1 Revenue recognition

(a) Interest and discount on loans

The Bank recognises interest on loans as income on an accrual basis. In accordance with the Bank of Thailand's regulation, interest in arrears for more than three months from the due date, regardless of whether the loans are covered by collateral, is not accrued as interest income but is instead recognised as income when received. In addition, interest accrued in arrears for three months is reversed against interest income.

Interest income from loans under litigation is recognised on a cash basis.

(b) Revenue recognition of subsidiaries

Revenues from hire-purchase and finance lease contracts are recognised on an accrual basis using the sum-of-the-year-digits method except for installments overdue more than three months, which are recognised on a cash basis.

Rental income from operating lease contracts and car rent are recognised based on the term of lease except for receivables overdue more than three months, which are recognised on a cash basis.

Revenues from factoring are recognised on an accrual basis except for overdue receivables more than three months, which are recognised on a cash basis.

Interest income from loans under legal/litigation process is recognised on a cash basis.

Management fees and registrar fees are calculated as a percentage of the net asset value of the funds managed by a subsidiary or fixed amount as mentioned in prospectus and recognised as income on an accrual basis.

6.2 Expenses recognition

The Bank and its subsidiaries recognise expenses on an accrual basis.

6.3 Cash

Cash is that amount included in the balance sheet under the caption of cash, and consist of cash on hand and cheques in transit.

6.4 Investments

The Bank and its subsidiaries classify investments in all types of debt securities and marketable equity securities as either trading securities, available-for-sale securities, or held-to-maturity securities, and classify non-marketable equity securities as general investment or investments in subsidiaries and associated companies.

Investments classified as trading securities are stated at fair value. Unrealised gains or losses arising on the revaluation of trading securities are reflected in the income statement.

Investments classified as available-for-sale securities are stated at fair value. Unrealised gains or losses arising on the revaluation of available-for-sale securities are shown as a separate component of shareholders' equity. Loss on impairment is charged to the income statement.

Investments in debt securities held-to-maturity are separated into current or long-term investments based on residual maturity and are stated at amortised cost net of allowance for impairment. Premiums and discounts arising on the acquisition of securities held-to-maturity are amortised or accreted to interest income in the income statement based on effective yield rate over the term of the securities. Any loss from impairment is charged to the income statement.

General investments, other than investments in subsidiaries and associated companies, are stated at cost net of allowance for impairment. Loss on impairment is charged to the income statement.

Purchases and sales of investments are recognised on trade date except for investments in debt securities, which are recognised on settlement date.

Realised gains or losses resulting from the disposal of securities are recognised in the income statement by using the weighted average cost calculation method.

Interest income from debt securities is recognised on an accrual basis by using effective interest rate.

Dividend income is recognised in the income statement on the date that the dividend is declared to the Bank.

Income from equity investments and other non-fixed income investments is recognised as dividend income when it accrues.

Fair values of securities are calculated on the following bases:

- (i) For Government securities and state enterprises securities, fair values are calculated by using the Bank of Thailand formula, based on the average latest bidding price posted on the Thai Bond Market Association.
- (ii) For listed equity securities, fair value is the last bid price quoted in The Stock Exchange of Thailand on the last business day of the year.

- (iii) For unit trust, fair value is the Net Assets Value (NAV) as at the end of the year.
- (iv) For private enterprises debt securities, the average latest bidding price of the Thai Bond Market Association are used as fair values. In the absence of such prices, fair values are determined by applying the aforementioned Bank of Thailand's yield curve adjusted for risk in accordance with the criteria established by the Bank of Thailand.

6.5 Investments in subsidiary and associated companies

Separate financial statements

Investments in subsidiary and associated companies are stated at cost net of allowance for impairment (if any). Loss on impairment is charged to the income statement.

Consolidated financial statements

Investments in associated companies are recorded using the equity method. Under this method, investments are initially recorded at the acquisition cost and are adjusted to reflect the attributable share of the profits or losses from the operations of the associated company, in proportion to the investment. The difference between the cost of the investment and the net book value at the acquisition date is amortised over 10 years.

6.6 Securities purchased (sold) under resale (repurchase) agreements

The Bank enters into purchases (sales) of securities under agreements to resell (repurchase) securities at certain dates in the future at a fixed price. Amounts paid for securities purchased subject to a commitment to be resold at a future date are presented as securities purchased under resale agreements in the balance sheet. These receivables are shown as collateralised by the underlying security.

Securities sold under repurchase agreements presented as liabilities in the balance sheet are stated at amounts received from the sale of those securities and the underlying securities are treated as collaterals.

The difference between the sale and purchase considerations is recognised on an accrual basis over the period of the transaction and is included in interest income or expense.

6.7 Loans

Loans include overdrafts, term-loans, trade bills, hire-purchase and financial lease receivables and other loans. All items categorised under loans (except for overdrafts) are disclosed as principal amount outstanding net off unearned discounts received in advance, with accrued interest income added as a single line item for all the instruments together.

Overdrafts are stated at the drawn amounts together with any accrued interest.

Discounts received in advance in respect of bills purchased and other unearned interest income are recognised on an accrual basis over the period to maturity of the bills.

6.8 Allowance for doubtful accounts

a) The Bank and its subsidiaries' policies are to classify its loans at a customer level in recognition of the common credit risk attached to all facilities associated with a particular borrower. The Bank and its subsidiaries then conservatively determine an appropriate allowance for doubtful accounts for each customer to hedge against theirs risk of default.

Year 2007

The Bank set provision at 1% and 2% of the loan balance (excluding accrued interest receivable) net of collateral value for normal (including restructured receivables) loans and special mention loans, respectively, as required by the BOT's guidelines.

For non-performing loans and receivables which are classified as substandard, doubtful and doubtful of loss, the Bank records allowance for doubtful accounts at 100% of the debt balance remaining after deducting the present value of expected future cash inflows from debt collection or from collateral disposal, with the discount interest rate and the period of collateral disposal being set with reference to BOT's Notifications, in accordance with the BOT's guidelines issued on 21 December 2006. For unsecured consumer loan, the collective approach is applied based on historical loss experience of each consumer group.

Year 2006

In December 2006, the Bank revised its policies on determining allowance for doubtful accounts and the value of collateral to be deducted against the loan balance when setting provisions for non-performing loans in accordance with the new BOT's guideline which was announced on 21 December 2006. Under the new guidelines, the commercial banks have to make provision at a rate of 100% of the debt balance remaining after deducting the present value of expected future cash flows from debt collection or from collateral disposal, with the discount interest rate and the period of collateral disposal being set with reference to BOT's Notifications, in accordance with the BOT's guidelines. The timeline for implementing these provision guidelines is presented below.

- i) From the second half-year period of 2006 provisions are to be made for receivables for which a court judgment has already been issued, for which a court order is being executed, and against which legal actions have been brought.
- ii) From the half-year period ended 30 June 2007 provisions are to be made for receivables that are classified as doubtful of loss and doubtful.
- iii) From the year ending 31 December 2007 provisions are to be made for receivables that are classified as substandard.

The Bank sets provision at minimum rates of 1% and 2% of the loan balances (excluding accrued interest receivable) net of collateral value for normal loans (including restructured receivables), and special-mentioned loans, respectively, as required by the BOT's guidelines.

In this regard, for the financial statements for the year ended 31 December 2006, the Bank set provision at 100% on receivables for which a court judgment has already been issued, for which a court order is being executed, and against which legal actions have been brought, in accordance with the first phase of the new guidelines of the BOT. For doubtful of loss, doubtful and substandard loans the Bank still apply provisioning rates of 100%, at least 50% and at least 20%, respectively, in accordance with the prior guidelines.

- b) Bad debts are written off during the period that the Bank considers they are uncollectible as approved by the Executive Committee and are deducted from the allowance for doubtful accounts. All bad debt recovered are recognised as income on cash basis which is presented as an off set to bad debts and doubtful accounts in income statement.
- c) The Bank writes off unsecured consumer loans that are overdue more than 180 days. Those unsecured consumer loans comprise of credit card receivables and other unsecured personal loans.

6.9 Troubled debt restructuring

The Bank restructures loans by means of transferring assets, transferring equity or modifying the terms of the loan.

Loans which have been restructured through a modification of terms are stated at the present value of estimated future receivable cash flows using discount rates equivalent to the market interest rates applicable at the time of the restructuring. The difference between the fair value of the loan as at the restructuring date and the previous book value is accounted for as revaluation allowance for debt restructuring and amortised to the income statement as interest income based on the amount received over the remaining period of the restructuring agreement.

6.10 Properties foreclosed

Properties foreclosed of the Bank and a subsidiary are stated at the lower of cost and net realisable value. Net realisable value is determined by using the latest appraisal value, considering selling expenses in accordance with the Bank of Thailand's guidelines. Properties foreclosed which have been received as a result of an asset swap are recorded at the lower of the legally claimable value of the loan or the net realisable value of the foreclosed property.

Losses on impairment are charged to the income statement. Gains or losses on the sale of properties foreclosed are recognised only when such properties are sold.

6.11 Premises and equipment and depreciation

Land is stated at cost or reappraised value. Premises is stated at cost or reappraised value less accumulated depreciation and allowance for impairment (if any). Equipment is stated at cost less accumulated depreciation.

Depreciation is calculated by reference to their cost or reappraised value on a straight-line basis over the following estimated useful lives:

Premises - 50 years Equipment - 5 or 10 years

No depreciation is determined for land and assets under installation.

Depreciation is included in determining income.

Premises and equipment are initially recorded at cost. Land and premises are however subsequently revalued by the independent appraisers to their fair value in accordance with the guidelines announced by the Bank of Thailand. The Bank's policy is to revalue these assets every 5 years in order that the book value of these assets on the balance sheet dates does not differ materially from their fair value.

Differences arising from revaluation are dealt with in the financial statements as follows: -

- When the Bank's carrying amount of asset is increased as a result of a revaluation, the increase is credited directly to equity under the heading of "Revaluation surplus on fixed assets". However, a revaluation increase will be recognised as income to the extent that it reverses a revaluation decrease of the same asset previously recognised as an expense.
- When the Bank's carrying amount of asset is decreased as a result of a revaluation, the decrease is recognised as an expense in the income statements. However, a revaluation decrease is to be charged directly against the related "Revaluation surplus on fixed assets" to the extent that the decrease does not exceed the amount held in the "Revaluation surplus on fixed assets" in respect of those same assets. Any excess amount is to be recognised as an expense in the income statement.

Amortisation of the revaluation surplus on assets is transferred directly to retained earnings (deficit).

The revaluation surplus can neither be offset against deficit nor used for dividend payment.

6.12 Intangible assets and amortisation

Intangible assets are stated at cost less accumulated amortisation. Amortisation is included as an expense in the income statement and is calculated using the straight-line basis over the estimated useful lives of the assets as follows:

Leasehold rights Over the lease period

Application softwares 5 or 10 years

Others 5 years

Amortisation is included in determing income.

6.13 Provisions

Provisions are recognised when the Bank has a present obligation as a result of a past event and it is probable that an outflow of resources embodying economic benefits will be required to settle the obligation. In the event that no independent market value can be obtained, then an estimate is assessed.

6.14 Related party transactions

Related parties comprise enterprises and individuals that control or are controlled by the Bank and its subsidiaries, whether directly or indirectly, or which are under common control with the Bank and its subsidiaries.

They also include associated companies and individuals which directly or indirectly own a voting interest in the Bank and its subsidiaries that gives them significant influence over the Bank and its subsidiaries, key management personnel, directors and officers with authority in the planning and direction of the Bank's and its subsidiaries operations.

6.15 Employee benefits

Salaries, wages, bonuses and contributions to the social security fund and provident fund are recognised as expenses when incurred.

The Bank and its employees established the provident funds under the Provident Fund Act B.E. 2530. According to the Fund's regulations, every employee, after the probation period, is entitled to apply for membership. The employees contribute to the fund at the rate of 2% or 5% of basic salary and the Bank contributes to the fund at the rate of 5% of basic salary. The employees are entitled to the benefits upon termination of employment status except when the terminated employee has violated the rules of the Bank.

The Bank's subsidiaries and their employees also established their provident funds under the Provident Fund Act B.E. 2530. The Bank's subsidiaries and their employees contribute to the fund at the same rate of between 3 to 10 percent of basic salary depending upon the number of years of services of each employee. The funds will be paid to employees upon termination in accordance with the rules of the funds.

The funds set up by the Bank and its subsidiaries are managed independently by UOB Asset Management (Thai) Co., Ltd. and therefore do not appear in the consolidated or individual balance sheets of the Bank and the relevant subsidiaries.

The Bank has a gratuities scheme for employees with at least 5-years' continuous employment period and do not contribute to the Provident Fund, the benefit being based on percent of monthly salary plus interest and pays out every 5 years. The Bank also has a severance payment scheme for employees who have employment period of not less than 15 years only for the Bank of Asia's employees who joined the Bank before 16 May 2005, the benefit being based on the latest month's salary and the years of service. Employees will receive half of this severance payment when they resign or will receive it in full when they retire. The provisions for both schemes are recorded as expenses in the income statements.

6.16 Contributions to the Financial Institutions Development Fund

Contributions to the Financial Institutions Development Fund are recorded as expenses for the period on an accrual basis.

6.17 Income tax

Income tax are recorded by the Bank and its subsidiaries based on the taxable profits determined in accordance with tax legislation.

6.18 Translation of foreign currency

Transactions in foreign currencies are translated into Baht at the foreign exchange rate ruling at the date of the transaction. Monetary assets and liabilities denominated in foreign currencies and off-balance sheet items, which related to forward exchange contracts and currency swap contracts, outstanding on the balance sheet date, have been translated into Baht at the exchange rate ruling on the balance sheet date announced by the Bank of Thailand.

All foreign exchange gains or losses are recognised in the income statement.

6.19 Financial derivatives

Financial derivative contracts are recorded as off-balance sheet items and the changes in fair value are recorded in the income statements.

Outstanding financial derivative contracts are valued at fair value. At the balance sheet date, the unrealised gains or losses on outstanding financial derivative contracts, are included in other assets or other liabilities in the balance sheet.

6.20 Offsetting

Financial assets and liabilities are offset and the net amount is reported in the balance sheet when the Bank and its subsidiaries have a legally enforceable right to set off the recognised amount and the transactions are intended to be settled on a net basis.

6.21 Use of accounting estimates

Preparation of financial statements in conformity with generally accepted accounting principles requires management to make estimates and assumptions in certain circumstances, affecting amounts reported in these financial statements and related notes. Actual results could differ from these estimates.

7. CASH

(Unit: Million Baht) CONSOLIDATED **SEPARATE FINANCIAL STATEMENTS FINANCIAL STATEMENTS** As at 31 December As at 31 December 2007 2007 2006 2006 2,705 2,705 3,674 Cash 3,674 Cheques in transit 249 191 249 191 Total 2,954 3,865 2,954 3,865

8. INTERBANK AND MONEY MARKET ITEMS (ASSETS)

(Unit : Million Baht)

	CONSOLIDATED FINANCIAL STATEMENTS								
	As at 31 D	ecember 20	07	As at 31 December 2006					
	On demand	Term	Total	On demand	Term	Total			
Domestic items									
The Bank of Thailand and									
Financial Institutions									
Development Fund	1,296	100	1,396	1,474	-	1,474			
Commercial banks	48	903	951	28	1,052	1,080			
Other banks	-	-	-	1	-	1			
Finance companies,									
securities companies and									
credit foncier companies	100	400	500	-	400	400			
Other financial institutions	-	789	789	-	598	598			
Total domestic items	1,444	2,192	3,636	1,503	2,050	3,553			
Add: Accrued interest receivables	-	7	7	-	5	5			
Less: Allowance for doubtful									
accounts	-	(14)	(14)	-	(5)	(5)			
Domestic items – net	1,444	2,185	3,629	1,503	2,050	3,553			
Foreign items									
US Dollar	1,501	14,134	15,635	487	3,239	3,726			
Yen	115	-	115	65	-	65			
EURO	191	-	191	180	-	180			
Pound sterling	45	-	45	70	-	70			
Other currencies	196		196	124	-	124			
Total foreign items	2,048	14,134	16,182	926	3,239	4,165			
Domestic and foreign items – net	3,492	16,319	19,811	2,429	5,289	7,718			

(Unit : Million Baht)

	Ac at 21 D	ecember 200	17 TIVAIV	As at 31 December 2006			
	On demand	Term	Total	On demand	Term	Total	
Domestic items							
The Bank of Thailand and							
Financial Institutions							
Development Fund	1,296	100	1,396	1,474	-	1,474	
Commercial banks	33	903	936	13	1,014	1,027	
Other banks	-	-	-	1	-	1	
Financial companies,							
securities companies and							
credit foncier companies	100	400	500	-	400	400	
Other financial institutions	-	789	789	-	598	598	
Total domestic items	1,429	2,192	3,621	1,488	2,012	3,500	
Add: Accrued interest receivables	-	7	7	-	5	5	
Less: Allowance for doubtful							
accounts	-	(14)	(14)	-	(5)	(5	
Domestic items – net	1,429	2,185	3,614	1,488	2,012	3,500	
Foreign items							
US Dollar	1,501	14,134	15,635	487	3,239	3,726	
Yen	115	-	115	65	-	65	
EURO	191	-	191	180	-	180	
Pound sterling	45	-	45	70	-	70	
Other currencies	196	-	196	124	-	124	
Total foreign items	2,048	14,134	16,182	926	3,239	4,165	
Domestic and foreign items-net	3,477	16,319	19,796	2,414	5,251	7,665	

9. SECURITIES PURCHASED UNDER RESALE AGREEMENTS

(Unit : Million Baht)
CONSOLIDATED AND SEPARATE

FINANCIAL STATEMENTS

	As at 31 Dece	As at 31 December		
	2007	2006		
Government and Bank of Thailand bonds	1,200	1,590		
Total	1,200	1,590		

10. INVESTMENTS

10.1 Classified by types of investment

(Unit : Million Baht)

	CONSOLIDATED FINANCIAL STATEMENTS				
	As at 31 Dece	As at 31 December 2007		mber 2006	
	Cost/		Cost/		
	amortised		amortised		
	cost	Fair value	cost	Fair value	
Current investments					
Securities for trading					
Government and state enterprises securities	14,774	14,770	2,555	2,558	
(Less) add : Allowance for revaluation	(4)	-	3	_	
Total	14,770	14,770	2,558	2,558	
Available-for-sale securities					
Government and state enterprises securities	2,229	2,255	514	514	
Private sector debt securities	1	1	124	121	
Total	2,230	2,256	638	635	
Add : Allowance for revaluation	26	-	5	-	
Less: Allowance for impairment of securities	-	-	(8)	_	
Total	2,256	2,256	635	635	
Total current investments - net	17,026		3,193		

(Unit : Million Baht)

CONSOLIDATED FINANCIAL STATEMENTS

	CONSOLIDATED FINANCIAL STATEMENT				
	As at 31 Dece	ember 2007	As at 31 Decei	mber 2006	
	Cost/		Cost/		
	amortised		amortised		
	cost	Fair value	cost	Fair value	
Long - term investments					
Available-for-sale securities					
Government and state enterprises securities	4,722	4,686	2,544	2,558	
Private sector debt securities	258	211	53	4	
Marketable domestic equity securities	327	358	357	398	
Unit trusts	1,870	1,815	2,006	1,755	
Total	7,177	7,070	4,960	4,715	
Add: Allowance for revaluation	213	-	81	-	
Less: Allowance for impairment of securities	(320)	-	(326)	-	
Total	7,070	7,070	4,715	4,715	
Held-to-maturity debt instruments					
Thai Asset Management Corporation promissory notes	3,725		4,116		
Less: Allowance for impairment of securities	(2,104)		(2,014)		
Total	1,621		2,102		
General investment					
Non-marketable domestic equity securities	98		172		
Non-marketable foreign equity securities	15		15		
Unit trusts	144		151		
Total	257		338		
Less : Allowance for impairment of securities	(65)		(140)		
Total	192		198		
Total long - term investments - net	8,883		7,015		

(Unit : Million Baht)
SEPARATE FINANCIAL STATEMENTS

	SEPARATE FINANCIAL STATEMENTS					
	As at 31 Dece	ember 2007	As at 31 Decei	mber 2006		
	Cost/		Cost/			
	amortised		amortised			
	cost	Fair value	cost	Fair value		
Current investments						
Securities for trading						
Government and state enterprises securities	14,774	14,770	2,555	2,558		
(Less) add : Allowance for revaluation	(4)	-	3	-		
Total	14,770	14,770	2,558	2,558		
Available-for-sale securities						
Government and state enterprises securities	2,229	2,255	514	514		
Private sector debt securities	-	-	123	120		
Total	2,229	2,255	637	634		
Add : Allowance for revaluation	26	-	5	-		
Less: Allowance for impairment of securities	-	-	(8)	-		
Total	2,255	2,255	634	634		
Total current investments - net	17,025		3,192			
Long - term investments						
Available-for-sale securities						
Government and state enterprises securities	4,722	4,686	2,544	2,558		
Private sector debt securities	258	211	49	-		
Marketable domestic equity securities	327	357	357	397		
Unit trusts	1,861	1,810	1,997	1,751		
Total	7,168	7,064	4,947	4,706		
Add : Allowance for revaluation	216	-	85	-		
Less : Allowance for impairment of securities	(320)	-	(326)	-		
Total	7,064	7,064	4,706	4,706		

(Unit : Million Baht)

SEPARATE FINANCIAL STATEMENTS

As at 31 Dece	As at 31 Decer	mber 2006	
Cost/		Cost/	
amortised		amortised	
cost	Fair value	cost	Fair value
3,725		4,116	
(2,104)		(2,014)	
1,621		2,102	
97		157	
15		15	
144		151	
256		323	
(65)		(125)	
191		198	
8,876		7,006	
	Cost/ amortised cost 3,725 (2,104) 1,621 97 15 144 256 (65) 191	amortised cost Fair value 3,725 (2,104) 1,621 97 15 144 256 (65) 191	Cost/ amortised Cost/ amortised cost Fair value cost 3,725 4,116 (2,014) 1,621 2,102 97 157 15 15 144 151 256 323 (65) (125) 191 198

The Bank's accounting policy is to record sales and purchases of investments in debt securities on settlement date. Therefore as at 31 December 2007, the Bank has commitments to purchase debt securities of Baht 7,571 million (2006: Baht 8,659 million) and commitments to sell debt securities of Baht 4,039 million (2006: Baht 5,870 million), which have not been recorded in the book of accounts.

The Bank has commitments in relation to an investment agreement to purchase investment units denominated in US Dollar currency. As at 31 December 2007, the Bank was committed to pay Baht 16 million, (2006: Baht 17 million) converted using the exchange rate ruling on the balance sheet date, for this investment.

10.2 Classified by the remaining period to maturity of the debt securities

Investments in debt instruments, excluding trading debt instruments, classified by remaining maturities are as follows:

(Unit : Million Baht)
CONSOLIDATED FINANCIAL STATEMENTS

As at 31 December 2007 remaining within Over 5 years 1 - 5 years **Total** 1 year Available-for-sale securities 2,229 6,951 Government and state enterprises securities 1,256 3,466 Private sector debt securities 49 210 259 Unit trusts 45 1,398 1,443 2,323 8,653 Total 2,864 3,466 Add (less): Allowance for revaluation 32 171 166 (37)Less: Allowance for impairment of securities (48)(3) (51)2,307 3,032 3,429 8,768 Total **Held-to-maturity debt instruments** Thai Asset Management Corporation promissory notes 3,725 3,725 Less: Allowance for impairment of securities (2,104)(2,104)1,621 Total 1,621

(Unit: Million Baht)

	Consolidated financial statements						
	As at 31 December 2006						
		remaining	within				
			Over				
	1 year	1 – 5 years	5 years	Total			
Available-for-sale securities							
Government and state enterprises securities	514	2,461	83	3,058			
Private sector debt securities	173	4	-	177			
Unit trusts	5	1,574	-	1,579			
Total	692	4,039	83	4,814			
Add (less): Allowance for revaluation	5	53	(5)	53			
Less: Allowance for impairment of securities	(63)	(3)	-	(66)			
Total	634	4,089	78	4,801			
Held-to-maturity debt instruments							
Thai Asset Management Corporation promissory notes	-	4,033	83	4,116			

Less: Allowance for impairment of securities

Total

(41)

42

(2,014)

2,102

(1,973)

2,060

(Unit: Million Baht)

SEPARATE FINANCIAL STATEMENTS

As at 31 December 2007 remaining within

			Over	
	1 year	1 – 5 years	5 years	Total
Available-for-sale securities				
Government and state enterprises securities	2,229	1,256	3,466	6,951
Private sector debt securities	48	210	-	258
Unit trusts	45	1,398	-	1,443
Total	2,322	2,864	3,466	8,652
Add (less): Allowance for revaluation	32	171	(37)	166
Less: Allowance for impairment of securities	(48)	(3)	-	(51)
Total	2,306	3,032	3,429	8,767
Held-to-maturity debt instruments				
Thai Asset Management Corporation promissory notes	-	3,725	-	3,725
Less: Allowance for impairment of securities	-	(2,104)	-	(2,104)
Total	-	1,621	-	1,621

(Unit: Million Baht)

SEPARATE FINANCIAL STATEMENTS

As at 31 December 2006 remaining within

Over

	remaining within						
			Over				
	1 year	1 – 5 years	5 years	Total			
Available-for-sale securities							
Government and state enterprises securities	514	2,461	83	3,058			
Private sector debt securities	172	-	-	172			
Unit trusts	5	1,574	-	1,579			
Total	691	4,035	83	4,809			
Add (less): Allowance for revaluation	5	53	(5)	53			
Less: Allowance for impairment of securities	(63)	(3)	-	(66)			
Total	633	4,085	78	4,796			
Held-to-maturity debt instruments				_			
Thai Asset Management Corporation promissory notes	-	4,033	83	4,116			
Less: Allowance for impairment of securities	-	(1,973)	(41)	(2,014)			
Total	-	2,060	42	2,102			

As at 31 December 2007, investments in unit trusts as recorded in the consolidated financial statements and the separate financial statements included totals of Baht 1,343 million (2006: Baht 1,475 million) which were purchased from mutual funds managed by a subsidiary company. This is to improve the liquidity of these funds managed by the subsidiary in accordance with guidelines approved by BOT. The subsidiary has plans to liquidate these mutual funds.

10.3 Revaluation surplus on investments

(Unit: Million Baht) **CONSOLIDATED SEPARATE FINANCIAL STATEMENTS FINANCIAL STATEMENTS** As at 31 December As at 31 December 2007 2007 2006 2006 (Restated) (Restated) Revaluation surplus on investments 154 Debt securities 236 236 154 **Equity securities** 107 91 93 90 Total 343 245 329 244 Revaluation deficit on investments Debt securities (70) (101)(70)(100)**Equity securities** (21)(48)(17)(54)Total (91) (149) (87) (154)Total 252 96 242 90

10.4 Investments in equity securities in which the Bank and its subsidiaries holds over 10 percent of the paid-up capital, are as follows:

CONSOLIDATED FINANCIAL STATEMENTS

Company's		Type of		Paid-up						
name	Business	securities	sha	re capital	% of inv	estment	Carryir	ng value*	Divide	end
								ı	or the yea	rs ended
			As at 31 D	ecember	As at 31 De	ecember	As at 31 D	ecember	31 Dece	mber
			2007	2006	2007	2006	2007	2006	2007	2006
			(Million	(Million			(Million	(Million	(Million	(Million
			Baht)	Baht)			Baht)	Baht)	Baht)	Baht)
Related comp	panies									
1. Wing Fat	Leather	Common								
Co., Ltd.	manufacturer	stock	70	70	14.29	14.29	-	-	-	-
2. Piyalai Hold	ings Real	Common								
Co., Ltd.	estate	stock	-	600	-	10.00	-	-	-	-
3. JAT Leasing	Hire-	Common								
Co., Ltd.	purchase	stock	-	90	-	14.96	-	-	-	-

^{*} Carrying value represents the cost less the allowance for impairment (if any).

SEPARATE FINANCIAL STATEMENTS

Company's		Type of		Paid-up						
name	Business	securities	share capital % of investment		Carryin	ıg value*	Divide	end		
								I	For the yea	rs ended
			As at 31 D	ecember	As at 31 De	ecember	As at 31 D	ecember	31 Dece	mber
			2007	2006	2007	2006	2007	2006	2007	2006
			(Million	(Million			(Million	(Million	(Million	(Million
			Baht)	Baht)			Baht)	Baht)	Baht)	Baht)
Related compar	nies									
1. Wing Fat	Leather	Common								
Co., Ltd. m	nanufacturer	stock	70	70	14.29	14.29	-	-	-	-
2. Piyalai Holding	ıs Real	Common								
Co., Ltd.	estate	stock	-	600	-	10.00	-	-	-	-

^{*} Carrying value represents the cost less the allowance for impairment (if any).

During the year ended 31 December 2007, the Bank disposed its investment in Piyalai Holdings Co., Ltd. at the par value as part of a trouble debt restructuring of that company and the Bank and a subsidiary also disposed their investment in JAT Leasing Co., Ltd. to a related company of JAT Leasing Co., Ltd.

10.5 Investments in unit trusts in which the Bank and its subsidiaries hold more than 10 percent of total fund, classified by type of fund, are as follows:

			(Unit : N	Million Baht)
	CONSO	LIDATED	SEPA	RATE
	FINANCIAL S	STATEMENTS	FINANCIAL S	STATEMENTS
	As at 31	December	As at 31 [December
	2007	2006	2007	2006
Investment in equity fund	200	150	195	146
Investment in fixed income fund	692	784	692	784
Investment in flexible fund	923	821	923	821
Total	1,815	1,755	1,810	1,751

10.6 Investments in subsidiaries and associated companies

							Investment value	ent value			
						SEPARATE	RATE	CONSOI	CONSOLIDATED		
						FINANCIAL	ICIAL	FINA	FINANCIAL		
	Nature of					STATEMENT	MENT	STATE	STATEMENT		
Company's name	business	Paid-up share capital	re capital	Percentage of holding	of holding	(Cost method)	ethod)	(Equity	(Equity method)	Dividend received	ceived
		As at 31 December	ecember	As at 31 December	ecember	As at 31 December	ecember	As at 31 [As at 31 December	For the year end	ar end
		2007	2006	2007	2006	2007	2006	2007	2006	2007	2006
		Million	Million	%	%	Million	Million	Million	Million	Million	Million
		Baht	Baht			Baht	Baht	Baht	Baht	Baht	Baht
						1)	(Restated)		(Restated)		
Subsidiaries											
UOB Leasing (Thai) Co., Ltd.	Leasing	320	320	66.66	66.66	320	320	٠			1
UOB Asset Management	Fund										
(Thai) Co., Ltd.	management	100	100	66.66	66.66	136	136	•	•		1
UOB Radanasin Plc.	Liquidation	5,417	5,417	66.66	66.66	111	111	111*	•		1
UOB Bullion & Futures	Derivatives										
(Thai) Co., Ltd.	brokerage	125	100	75.00	75.00	94	75	•	ı		1
Associated company											
AXA Insurance Public Co., Ltd.	Non-life insurance	353	353	22.06	22.06	121	121	87	105	7	11
Investments in subsidiaries and											
associated companies - net						782	763	198	105	7	11

* The consolidated financial statements for the year ended 31 December 2007 excluded the financial statements of UOB Radanasin Plc., which was deregistered and under liquidation. This investment is stated at cost.

Summarised financial information of an associated company, AXA Insurance Public Co., Ltd.

(Unit: Million Baht)

	As at 31 D	ecember
	2007	2006
Paid-up capital	353	353
Fair values of investments (Net Asset Value)	126	130
Total assets	1,822	1,610
Total liabilities	1,249	1,020
Total revenues for the year	1,361	1,102
Net income (loss) for the year	(6)	34
Dividend received during the year	7	11

A reconciliation of shareholders' equity in the consolidated financial statements and the separate financial statements are as follows: -

	As at 31 [December
	2007	2006
Shareholders' equity in the separate financial statements	23,884	23,885
Reconciliation items		
Accumulated share of profit from investments under equity method	528	432
Accumulated dividend received from subsidiary and associated companies	(69)	(62)
Minority interest	27	24
Accumulated amortisation of goodwill	(2)	(2)
Share premium (discount) of subsidiaries/associated company in consolidated		
financial statements	10	3
Total reconciliation items	494	395
Shareholders' equity in consolidated financial statements	24,378	24,280

11. LOANS AND ACCRUED INTEREST RECEIVABLE

11.1 Classified by loan type

			(Unit :	Million Baht)
	CONSC	LIDATED	SEP	ARATE
	FINANCIAL	STATEMENTS	FINANCIAL	STATEMENTS
	As at 31	December	As at 31	December
	2007	2006	2007	2006
Overdrafts	15,172	16,349	15,172	16,349
Loans	86,940	93,039	86,853	92,950
Trade bills	43,274	44,764	45,170	46,671
Hire-purchase receivables	254	166	-	-
Financial lease receivables	2,084	2,109	-	-
Others	617	1,116	263	709
Total	148,341	157,543	147,458	156,679
Add: Accrued interest receivables	462	1,040	470	1,047
Less: Allowance for doubtful accounts	(5,375)	(11,842)	(5,185)	(11,705)
Less: Revaluation allowance for				
debt restructuring	(1)	(30)	(1)	(30)
Total	143,427	146,711	142,742	145,991

11.2 Classified by the remaining periods of contracts

(Unit: Million Baht) **CONSOLIDATED SEPARATE FINANCIAL STATEMENTS FINANCIAL STATEMENTS** As at 31 December As at 31 December 2007 2006 2007 2006 Not over 1 year* 83,837 82,897 90,647 91,821 Over 1 year 64,504 65,722 64,561 66,032 Total 148,341 157,543 147,458 156,679 Add: Accrued interest receivables 470 1,047 462 1,040 Total loans and accrued interest receivables 148,803 158,583 147,928 157,726

^{*} Including contracts without maturity date and expired contracts

11.3 Classified by currencies and residential status of debtors

(Unit : Million Baht)

CONSOLIDATED FINANCIAL STATEMENTS

	As at 3	31 December	2007	As at 3	1 December	2006
	Domestic	Overseas	Total	Domestic	Overseas	Total
Baht	144,237	-	144,237	153,764	-	153,764
US Dollar	3,896	-	3,896	3,581	-	3,581
Other currencies	208	-	208	198	-	198
Total	148,341	-	148,341	157,543	-	157,543
Add : Accrued interest receivables	462	-	462	1,040	-	1,040
Total loans and accrued						
interest receivables	148,803	-	148,803	158,583	-	158,583

(Unit : Million Baht)

	As at 3	31 December	2007	As at 3	1 December	2006
	Domestic	Overseas	Total	Domestic	Overseas	Total
Baht	143,354	-	143,354	152,900	-	152,900
US Dollar	3,896	-	3,896	3,581	-	3,581
Other currencies	208	-	208	198	-	198
Total	147,458	-	147,458	156,679	-	156,679
Add : Accrued interest receivables	470	-	470	1,047	-	1,047
Total loans and accrued						
interest receivables	147,928	-	147,928	157,726	-	157,726

11.4 Classified by types of business and classified loans

(Unit : Million Baht)

SEPARATE FINANCIAL STATEMENTS

		А	s at 31 Decen	nber 2007		
		Special	Sub-		Doubtful	
	Normal	mention	standard	Doubtful	of loss	Total
Agriculture and mining	804	11	22	10	466	1,313
Manufacturing and commerce	50,020	252	522	295	3,680	54,769
Real estate and construction	9,235	48	120	34	312	9,749
Public utilities and services	14,656	69	60	24	239	15,048
Housing loans	44,572	549	394	387	665	46,567
Others	18,969	475	207	199	162	20,012
Total	138,256	1,404	1,325	949	5,524	147,458
Add : Accrued interest receivables	452	13	-	-	5	470
Total loans and accrued interest						
receivables	138,708	1,417	1,325	949	5,529	147,928

(Unit: Million Baht)

		А	s at 31 Decem	ber 2006		
		Special	Sub-		Doubtful	
	Normal	mention	standard	Doubtful	of loss	Total
Agriculture and mining	1,288	19	10	53	751	2,121
Manufacturing and commerce	50,277	379	960	221	9,642	61,479
Real estate and construction	7,171	43	92	83	2,639	10,028
Public utilities and services	13,471	521	323	365	1,047	15,727
Housing loans	44,365	585	223	235	639	46,047
Others	19,922	360	344	72	579	21,277
Total	136,494	1,907	1,952	1,029	15,297	156,679
Add : Accrued interest receivables	460	9	8	3	567	1,047
Total loans and accrued interest						
receivables	136,954	1,916	1,960	1,032	15,864	157,726

As at 31 December 2007 and 2006, the status of the loans of a subsidiary classified by past due performance are as follows:

(Unit: Million Baht)

	As at 31	December
	2007	2006
Current	2,234	2,363
1 - 3 months past due	330	232
4 - 6 months past due	81	17
7 - 12 months past due	2	25
Over 12 months past due	132	133
Total	2,779	2,770

11.5 Classified by loan classification in accordance with the Notification of the Bank of Thailand

(Unit: Million Baht)

		SEPAR	ATE FINAN	CIAL STATEMEN	ITS	
		-	As at 31 De	cember 2007		
				Outstanding	The	
	Loans and		I	balance (after	average	
	accrued			deduction of	rate of	
	interest	Other		collateral	provision	Provision
	receivables	claims	Total	value)**	(%)	amount
Pass*	138,708	5	138,713	46,835	1.0	468
Special mention*	1,417	1	1,418	442	2.0	9
Substandard	1,325	-	1,325	442	100.0	442
Doubtful	949	-	949	415	100.0	415
Doubtful of loss	5,529	2	5,531	3,551	100.0	3,551
Provision in addition to the minimum						
requirement of the BOT	-	-	-	-		300
Total	147,928	8	147,936	51,685		5,185

Notes :

- * Debt balance/book value of normal and special mention loans used in the calculation of provision excludes accrued interest receivable
- ** Outstanding balance after deduction of collateral value represented loans balance less (1) present value of discounted future cash flow to be received from customer or (2) present value of discounted cash flow of collateral value or (3) recoverable loan balance based on collective approach.

As at 31 December 2007, the bank has already set up provision for non-performing loans in accordance with the new guidelines of the BOT dated 21 December 2006.

(Unit: Million Baht)

SEPARATE FINANCIAL STATEMENTS

		As at 31 Dec	cember 2006		
				Outstanding	
	Loans and			balance (after	
	accrued			deduction of	
	interest	Other		collateral	Provision
	receivables	claims	Total	value)	amount
Pass *	136,954	8	136,962	50,302	503
Special mention *	1,916	1	1,917	1,515	30
Substandard	1,960	-	1,960	1,166	233
Doubtful	1,032	1	1,033	521	261
Doubtful of loss	15,864	18	15,882	10,225	10,225
Provision in addition to the minimum					
requirement of the BOT	-	-	-	-	453
Total	157,726	28	157,754	63,729	11,705

Notes:

As at 31 December 2006, the Bank set provision at 100% for receivables for which a court judgment has already been issued, for which a court order is being executed, and against which legal actions have been brought, in accordance with the first phase of the new guidelines of the BOT, which are based on the balance of debt remaining after deducting the present value of expected future cash flows from debt collection or from collateral disposal. For doubtful of loss, doubtful, and substandard loans the Bank still apply provisioning rates at 100%, at least 50% and at least 20%, respectively, in accordance with the prior guidelines.

As at 31 December 2007, loan provisions include provision for other claims, amounting to Baht 2 million (2006: Baht 19 million).

As at 31 December 2007, a subsidiary company has recorded allowance for doubtful accounts amounting to Baht 190 million (2006: Baht 137 million).

As at 31 December 2007, the amounts of deferred interest attributable to bills purchased at a discount, hire-purchase contracts and financial lease receivables, which have been set off against amounts recorded as receivables in the consolidated balance sheets of the Bank and a subsidiary, are Baht 239 million (2006: Baht 218 million) and Baht 13 million (2006: Baht 17 million) in the separate financial statements.

^{*} Debt balance/book value of normal and special mention loans used in the calculation of provision excludes accrued interest receivable

11.6 Non-performing loans

The Bank had non-performing loans, according to the BOT's criteria as follows:

(Unit : Million Baht)
SEPARATE

FINANCIAL STATEMENTS

	As at 31	December
	2007	2006
Non-performing loans (principal only)	7,797	18,277
Percentage of total loans*	5.21	11.55

^{*} Including interbank and money market loans.

Non-performing loans as at 31 December 2007 and 2006, according to the BOT's criteria, as mentioned above were presented in accordance with the Notification of the BOT dated 16 January 2003, defining the non-performing loans to be the debts classified as substandard, doubtful and doubtful of loss and excluded outstanding loans for which debt restructuring agreements have been made and conditions to upgrade to 'pass' class or 'special mention' class in accordance with the BOT's criteria have already been fulfilled.

As at 31 December 2007, a subsidiary had the non-accrued loans, which has ceased recognising revenues in accordance with its accounting policy as detailed in note 6.1 amounting to Baht 209 million (2006: Baht 159 million) which represented 7.52% (2006: 4.97%) of its total loans.

11.7 Troubled debt restructuring

During the years ended 31 December 2007 and 2006, the Bank entered into troubled debt restructuring agreements with debtors. The number of debtors and their debt balances (including recorded accrued interest receivables) before restructuring can be summarised below.

(Unit : Million Baht) SEPARATE

FINANCIAL STATEMENTS

	For the year ended 31 December
	2007 2006
Debt balances before restructuring	3,292 3,795
Total number of customers	4,478 1,055

Detail of the restructured debtors for the year ended 31 December 2007 and 2006 referred to above can be classified by method of troubled debt restructuring as follows:-

(Unit : Million Baht)

SEPARATE FINANCIAL STATEMENTS

	For the year ended 31 December 2007					
	Number of	Debt	Type of	Fair value	Debt	
Type of restructuring	customers	balances	assets/	of assets/	balances as	
	subject to	before	equity	equity	at the end	
	restructuring	restructuring	acquired	acquired	of period	
Asset swap for settlement	231	1,455	Cash	1,455	_	
Modification of terms	1,582	621	-	-	621	
Transfer of assets and modification of terms	2,665	1,216	Cash	193	1,023	
Total	4,478	3,292		1,648	1,644	

(Unit: Million Baht)

SEPARATE FINANCIAL STATEMENTS

	SELAKATE HIVAKCIAE STATEMENTS					
	For the year ended 31 December 2006					
	Number of	Debt	Type of	Fair value	Debt	
Type of restructuring	customers	balances	assets/	of assets/	balances as	
Type of restructuring	subject to	before	equity	equity	at the end	
	restructuring	restructuring	acquired	acquired	of period	
Asset swap for settlement	69	2,538	Cash	2,538	-	
Modification of terms	330	316	-	-	316	
Transfer of assets and modification of terms	656	941	Cash	193	747	
Total	1,055	3,795		2,731	1,063	

The Bank recorded losses on restructuring in relation to certain particular customers as utilisation of allowance for doubtful accounts rather than charging to in the income statements for the periods since the Bank had already fully provided allowance for those loans.

The debts restructured by means of modification of the term of repayment and combination of methods referred to above during the year ended 31 December 2007 and 2006 can be classified by the term of repayment under the restructuring agreement as follows:

SEPARATE FINANCIAL STATEMENTS

	For the year ended 31 December 2007			
		Debt balances	(Million Baht)	
		Before	After	
	Number of debtors	restructuring	restructuring	
Term of repayment according to the				
restructuring agreements :				
Not more than 5 years	3,756	890	714	
5 – 10 years	109	151	146	
10 – 15 years	159	293	286	
More than 15 years	223	503	498	
Total	4,247	1,837	1,644	

	For the year ended 31 December 2006			
		Debt balances	(Million Baht)	
		Before	After	
	Number of debtors	restructuring	restructuring	
Term of repayment according to the				
restructuring agreements :				
Not more than 5 years	660	672	503	
5 – 10 years	108	229	214	
10 – 15 years	97	135	128	
More than 15 years	121	221	218	
Total	986	1,257	1,063	

As at 31 December 2007 and 2006, the troubled debtors for which the Bank completed the restructuring can be summarised as follows:

(Unit : Million Baht)
SEPARATE FINANCIAL STATEMENTS

	Number of	Debt balances
	debtors	after restructuring
Balance of restructured debtors as at 31 December 2007	7,259	3,220
Balance of restructured debtors as at 31 December 2006	5,696	4,559

As at 31 December 2007, the Bank has committed additional funds to restructured debtors amounting to Baht 164 million (2006: Baht 94 million).

11.8 Transfer of Assets to the Thai Asset Management Corporation (TAMC)

On 12 October 2001, the Bank entered into an agreement with the Thai Asset Management Corporation (TAMC) to transfer non-performing loans in accordance with the Emergency Decree on the Thai Asset Management Corporation B.E. 2544. Under the agreement, the Bank will receive a ten-year non-transferable promissory note avaled by the Financial Institutions Development Fund, which beared interest at a rate based on the quarterly average deposit rate of the 5 major Thai commercial banks payable annually on the last working day of the year. The face value of the promissory note will be determined based on the lower of (a) the collateral value or (b) the net book value of the loans including three months accrued interest receivable as determined by the TAMC.

In accordance with the Emergency Decree on the Thai Asset Management Corporation B.E. 2544, the TAMC and the Bank will jointly be responsible for any profits or losses arising from managing the impaired assets in accordance with the conditions specified in the agreement at the end of the fifth year and at the end of the tenth year commencing 1 July 2001. The calculation of such profits or losses shall take into consideration the cost of transfer and all operating expenses of the TAMC, including interest on the promissory note. In the event that the TAMC incurs losses on the impaired assets transferred to it by the Bank, the Bank will be responsible for the first portion of losses, not exceeding 20% of the transfer price. The second portion of losses, not exceeding 20% of the transfer price, will be equally shared between the TAMC and the Bank. The remaining losses will be absorbed by the TAMC. In the event that the TAMC makes profits on the impaired assets transferred to it by the Bank, the first portion of profits, not exceeding 20% of the transfer price, will be equally shared between the TAMC and the Bank. Should there be any profits remaining, the Bank is entitled to the remaining profits up to an amount not exceeding the sum of the book value of the assets transferred less the transfer price and the Bank's share of the first portion of the profits.

On 20 May 2004, the TAMC issued a letter to the Bank informing that it was reviewing whether to reduce the value of machinery and inventory which had been pledged as collateral relating to a major debtor. The receivable relating to this debtor was one of the assets transferred to the TAMC in October 2001. The letter argues that, as the pledged machinery and inventory was never moved to the location of the pledgee, the pledge agreement had been made with no intention of actual obligation and, as such, was invalid.

Based on legal advice received from independent legal counsel, the Bank's management assessed as remote, the possibility that the Bank will have to accept a reduction in the value of the promissory note from the TAMC because of the TAMC's contention that the above pledge of assets was invalid. As such, the Bank expected no loss, as a result of that mentioned matter.

On 30 June 2006, the Bank received a letter from TAMC informing that TAMC will not give value to such machinery, given that those assets were not valid collateral and asks the Bank to make adjustment to the original list of assets transferred by reducing the value of the pledged collateral and hence the transfer value of such debtor totaling Baht 1,660 million. However, the Bank's Management does not agree with TAMC's position. The Bank has written to the TAMC on 31 July 2006 to confirm that the original transfer value is correct.

In addition, the Bank also received TAMC's letter dated 10 July 2006 and 7 December 2006 requesting the Bank to review the value of collateral of the transferred non-performing loans which are leasehold rights and whether the Bank's right over the leasehold rights are valid. If the Bank's legal right over the leasehold rights are invalid, the Bank is requested to adjust the collateral value and its transferred price amounting to Baht 5.4 million. The Bank's Management has confirmed the Bank's right over such collateral at the transfer date and therefore maintained the transfer price as previously reported as correct.

On 28 November 2006, the Bank received a TAMC loss sharing report for the end of the first 5 - year period, which the Bank was required to inform TAMC if any disputes arose from such report. The Bank has responded to the TAMC on the loss sharing report to TAMC on 15 January 2007, which included the confirmation of original transfer value as mentioned in the two preceding paragraphs.

On 15 October 2007, the bank filed a law suit against TAMC regarding to the above matter. As at 31 December 2007, the law suit case is still under the court's process.

The gross book value (before deduction of allowance for doubtful accounts) of non-performing loans transferred to TAMC was Baht 10,582 million, with the total transfer price based on the lower of collateral value or net book value of loans and accrued interest receivable totaling of Baht 6,399 million, of which included the value of collaterals as detailed above. Against this, the Bank has provided a provision for contingent loss from the gain/loss sharing from managing the impaired assets totaling of Baht 2,104 million.

As at 31 December 2007 and 2006, the outstanding of TAMC's promissory note (before the price adjustment as informed according to TAMC's letter as mentioned above) was Baht 3,725 million and Baht 4,116 million, respectively. During the year ended 31 December 2007, the Bank received a payment from TAMC for a principal and interest amounting to Baht 391 million and Baht 13 million, respectively (2006: principal of Baht 388 million and interest of Baht 47 million, respectively).

11.9 Sale of Non-performing Loans

In April 2007, the Bank sold an NPL portfolio, with outstanding principal balance of Baht 10,657 million, to a local asset management company. The full impact of this NPL sale including contingent liabilities estimated to be incurred has been fully taken into the income statement for the year ended 31 December 2007.

12. ALLOWANCE FOR DOUBTFUL ACCOUNTS

(Unit: Million Baht)

SEPARATE FINANCIAL STATEMENTS

	For the year ended 31 December 2007						
		Special			Doubtful	Additional	
	Pass	mention	Substandard	Doubtful	of loss	provision	Total
Beginning balance	503	30	233	261	10,225	453	11,705
Doubtful accounts (reversal)	(26)	(21)	209	154	2,545	(153)	2,708
Reversal due to debt							
restructuring	-	-	-	-	(479)	-	(479)
Reversal due to sale of NPL	-	-	-	-	(7,601)	-	(7,601)
Loans to interbank and							
money market	(9)	-	-	-	-	-	(9)
Bad debts written off	-	-	-	-	(1,079)	-	(1,079)
Transfer from allowance							
for debt restructuring	-	-	-	-	2	-	2
Others	-	-	-	-	(62)	-	(62)
Ending balance	468	9	442	415	3,551	300	5,185

(Unit: Million Baht)

			For the y	ear ended 31	December 20	06	
		Special			Doubtful	Additional	
	Pass	mention	Substandard	Doubtful	of loss	provision	Total
Beginning balance	479	56	194	160	7,389	2,281	10,559
Doubtful accounts (reversal)	25	(26)	39	101	4,145	(1,828)	2,456
Reversal due to debt							
restructuring	-	-	-	-	(490)	-	(490)
Reversal due to sale of NPL	-	-	-	-	-	-	-
Loans to interbank and							
money market	(1)	-	-	-	-	-	(1)
Bad debts written off	-	-	-	-	(938)	-	(938)
Transfer from allowance							
for debt restructuring	-	-	-	-	196	-	196
Others	-	-	-	-	(77)	-	(77)
Ending balance	503	30	233	261	10,225	453	11,705

As at 31 December 2007 and 2006, the allowance for doubtful accounts of a subsidiary is as follows:

(Unit: Million Baht)

	For the year end	For the year ended 31 December		
	2007	2006		
Beginning balance	137	134		
Doubtful accounts	62	3		
Bad debt written off	(9)	-		
Ending balance	190	137		

13. REVALUATION ALLOWANCE FOR DEBT RESTRUCTURING

(Unit : Million Baht)

CONSOLIDATED AND SEPARATE

	For the year ended 31 December		
	2007	2006	
Beginning balance	30	229	
Reversal due to sale of NPL	(26)	-	
Transfer to allowance for doubtful accounts	(2)	(196)	
Amortisation	(1)	(3)	
Ending balance	1	30	

14. PROPERTIES FORECLOSED

Properties foreclosed represent properties from debtors as a result of debt restructuring or properties obtained as a result of a successful bid for the mortgaged assets of debtors at auction.

Under the debt restructuring agreements, in cases where the debtors restructure their debts by means of a debt/asset swap, the Bank grants buyback options or first refusal rights to certain debtors for a certain period, at prices as agreed in the debt restructuring agreements. The buy back prices are normally agreed to be the transfer prices of the properties on the restructuring dates or plus interest.

Under BOT rules, the commercial banks are also required to treat owned closed branch's premises as "Properties foreclosed".

As at 31 December 2007 and 2006, the details of properties foreclosed are as follows:

(Unit : Million Baht)

CONSOLIDATED FINANCIAL STATEMENTS

	For the year ended 31 December 2007					
					Obligations	
					with regard	
Type of properties foreclosed					to buy back	
	Beginning			Ending	options or first	
	balance	Addition	Disposal	balance	refusal rights	
Immovable	12,887	365	(1,336)	11,916	783	
Movable	1	22	(23)	-	<u>-</u>	
Total	12,888	387	(1,359)	11,916	783	
Others	97	73	(72)	98		
Total properties foreclosed	12,985	460	(1,431)	12,014	783	
Less : Allowance for impairment	(888)	(300)	1	(1,187)	(29)	
Properties foreclosed - net	12,097	160	(1,430)	10,827	754	

(Unit : Million Baht)

	For the year ended 31 December 2006					
					Obligations	
					with regard	
Type of properties foreclosed					to buy back	
	Beginning			Ending	options or first	
	balance	Addition	Disposal	balance	refusal rights	
Immovable	13,586	466	(1,165)	12,887	803	
Movable	2	16	(17)	1	_	
Total	13,588	482	(1,182)	12,888	803	
Others	103	1	(7)	97		
Total properties foreclosed	13,691	483	(1,189)	12,985	803	
Less : Allowance for impairment	(679)	(210)	1	(888)	(47)	
Properties foreclosed - net	13,012	273	(1,188)	12,097	756	

(Unit : Million Baht)

SEPARATE FINANCIAL STATEMENTS

For the year ended 31 December 2007

Obligations with regard to buy back

	Beginning			Ending	options or first
Type of properties foreclosed	balance	Addition	Disposal	balance	refusal rights
Immovable	12,887	365	(1,336)	11,916	783
Movable	-	-	-	-	-
Total	12,887	365	(1,336)	11,916	783
Others	97	73	(72)	98	-
Total properties foreclosed	12,984	438	(1,408)	12,014	783
Less : Allowance for impairment	(887)	(300)	-	(1,187)	(29)
Properties foreclosed - net	12,097	138	(1,408)	10,827	754

(Unit : Million Baht)

		For the year	r ended 31 D	ecember 200	16
					Obligations
					with regard
					to buy back
	Beginning			Ending	options or first
Type of properties foreclosed	balance	Addition	Disposal	balance	refusal rights
Immovable	13,586	466	(1,165)	12,887	803
Movable	-	5	(5)	-	-
Total	13,586	471	(1,170)	12,887	803
Others	103	1	(7)	97	-
Total properties foreclosed	13,689	472	(1,177)	12,984	803
Less : Allowance for impairment	(677)	(210)	-	(887)	(47)
Properties foreclosed - net	13,012	262	(1,177)	12,097	756

15. PREMISES AND EQUIPMENT

2007

(Unit : Million Baht)

	CONSOLIDATED FINANCIAL STATEMENTS						
				Assets under			
	Land	Premises	Equipment	installation	Total		
Cost							
31 December 2006	1,382	1,427	3,736	51	6,596		
Acquisition	-	-	183	309	492		
Transfer in (out)	-	-	339	(339)	-		
Disposal and written-off	-	-	(292)	-	(292)		
31 December 2007	1,382	1,427	3,966	21	6,796		
Increase from revaluation							
31 December 2006	891	188	-	-	1,079		
Increased	-	28	-	-	28		
31 December 2007	891	216	-	-	1,107		
Accumulated depreciation							
31 December 2006	-	(769)	(2,430)	-	(3,199)		
Depreciation charged for the year	-	(38)	(392)	-	(430)		
Disposal and written-off	-	-	255	-	255		
31 December 2007	-	(807)	(2,567)	-	(3,374)		
Impairment loss							
31 December 2006	(355)	(124)	(2)	-	(481)		
Increased	-	(16)	-	-	(16)		
31 December 2007	(355)	(140)	(2)	-	(497)		
Net book value							
31 December 2006	1,918	722	1,304	51	3,995		
31 December 2007	1,918	696	1,397	21	4,032		
Depreciation charge included in							
the income statements for							
the year ended 31 December :-							
2006					453		

430

(Unit: Million Baht)

SEPARATE FINANCIAL STATEMENTS

				Assets under	
	Land	Premises	Equipment	installation	Total
Cost					
31 December 2006	1,382	1,427	3,120	51	5,980
Acquisition	-	-	175	309	484
Transfer in (out)	-	-	339	(339)	-
Disposal and written-off	-	-	(109)	-	(109)
31 December 2007	1,382	1,427	3,525	21	6,355
Increase from revaluation					
31 December 2006	891	188	-	-	1,079
Increased	-	28	-	-	28
31 December 2007	891	216	-	-	1,107
Accumulated depreciation					
31 December 2006	-	(769)	(1,961)	-	(2,730)
Depreciation charged for the year	-	(38)	(327)	-	(365)
Disposal and written-off	-	-	96	-	96
31 December 2007	-	(807)	(2,192)	-	(2,999)
Impairment loss					
31 December 2006	(355)	(124)	-	-	(479)
Increased	-	(16)	-	-	(16)
31 December 2007	(355)	(140)	-	-	(495)
Net book value					
31 December 2006	1,918	722	1,159	51	3,850
31 December 2007	1,918	696	1,333	21	3,968
Depreciation charge included in					
the income statements for					
the year ended 31 December :-					
2006					327
2007					365

During the year, the Bank's land and buildings were appraised by independent appraisers. The reappraisal approaches are as follow:-

Land Fair market approach

Premises Depreciated replacement cost

Difference arising from revaluation is recorded in the Bank's financial statement in accordance with the accounting policy as detailed in note 6.11 to financial statements.

As at 31 December 2007, certain premises and equipment items of the Bank and its subsidiaries have been fully depreciated but are still in use. The original cost, before deducting accumulated depreciation, of those assets amounted to Baht 1,290 million (2006: Baht 1,114 million). (The Bank only: Baht 1,262 million, 2006: Baht 1,061 million)

16. INTANGIBLE ASSETS

As at 31 December 2007 and 2006, the intangible assets are as follows:-

(Unit : Million Baht)
CONSOLIDATED FINANCIAL STATEMENTS

	Leasehold	Application	Assets under		
	rights	software	installation	Others	Total
Cost					
31 December 2006	388	1,044	24	5	1,461
Acquisition	-	42	221	-	263
Transfer in (out)	-	162	(162)	-	-
Disposal and written-off	-	(10)	-	-	(10)
31 December 2007	388	1,238	83	5	1,714
Accumulated amortisation					
31 December 2006	(195)	(479)	-	-	(674)
Amortisation for the year	(17)	(76)	-	(2)	(95)
Disposal and written -off	-	2	-	-	2
31 December 2007	(212)	(553)	-	(2)	(767)
Net book value					
31 December 2006	193	565	24	5	787
31 December 2007	176	685	83	3	947
Remaining useful lives (years)	1-23	1-10	-	1	
Amortisation for the year ended 31 December					
2006					82
2007					95

(Unit: Million Baht)

SEPARATE FINANCIAL STATEMENTS

	Leasehold	Application	Assets under		
	rights	software	installation	Others	Total
Cost					
31 December 2006	388	1,021	24	2	1,435
Acquisition	-	39	221	-	260
Transfer in (out)	-	162	(162)	-	-
Disposal and written-off	-	(10)	-	-	(10)
31 December 2007	388	1,212	83	2	1,685
Accumulated amortisation					
31 December 2006	(195)	(458)	-	-	(653)
Amortisation for the year	(17)	(76)	-	-	(93)
Disposal and written-off	-	2	-	-	2
31 December 2007	(212)	(532)	-	-	(744)
Net book value					
31 December 2006	193	563	24	2	782
31 December 2007	176	680	83	2	941
Remaining useful lives (years)	1-23	1-10	-	-	
Amortisation for the year ended 31 December					
2006					81
2007					93

As at 31 December 2007, certain intangible assets of the Bank and its subsidiaries have been fully amortised but are still in use. The original cost, before deducting accumulated amortisation, of those assets amounted to Baht 182 million (2006: Baht 156 million). (The Bank only: Baht 155 million, 2006: Baht 154 million)

17. OTHER ASSETS

			(Unit : N	Million Baht)
	CONSO	LIDATED	SEPARATE	
	FINANCIAL S	STATEMENTS	FINANCIAL S	TATEMENTS
	As at 31	December	As at 31 December	
	2007	2006	2007	2006
Accrued income	658	432	624	418
Suspense debtors	164	282	164	282
Prepaid and deferred expenses	210	143	189	129
Deposits	101	91	89	89
Other debtors	6	12	-	3
Others	88	49	56	21
Total	1,227	1,009	1,122	942

18. CLASSIFIED ASSETS

(Unit : Million Baht)

SEPARATE FINANCIAL STATEMENTS

	As at 31 December 2007							
			Properties					
	Investments	Loans ⁽¹⁾	foreclosed	Othera ssets(2)	Total			
Classifications								
Pass	-	140,549	-	5	140,554			
Special mention	-	1,404	-	-	1,405			
Substandard	-	1,325	-	-	1,324			
Doubtful	-	949	-	1	950			
Doubtful of loss	2,624	5,524	789	87	9,024			
Total	2,624	149,751	789	93	153,257			

 $[\]ensuremath{^{(1)}}$ Including interbank and money market loans.

(Unit: Million Baht)

	As at 31 December 2006						
			Properties				
	Investments	Loans ⁽¹⁾	foreclosed	Other assets ⁽²⁾	Total		
Classifications							
Pass	-	137,998	-	9	138,007		
Special mention	-	1,908	-	-	1,908		
Substandard	-	1,951	-	8	1,959		
Doubtful	-	1,029	-	4	1,033		
Doubtful of loss	2,606	15,297	528	664	19,095		
Total	2,606	158,183	528	685	162,002		

 $[\]ensuremath{^{(1)}}$ Including interbank and money market loans.

⁽²⁾ Including accrued interest receivable for non-performing loans.

⁽²⁾ Including accrued interest receivable for non-performing loans.

19. DEPOSITS

19.1 Classified by types of deposits

(Unit: Million Baht) **CONSOLIDATED SEPARATE FINANCIAL STATEMENTS FINANCIAL STATEMENTS** As at 31 December As at 31 December 2007 2007 2006 2006 4,734 Current accounts 4,784 4,725 4,792 Savings accounts 54,914 56,939 54,924 57,062 Fixed deposits - Less than 6 months 50,185 69,320 50,272 69,356 - 6 months - 1 year 42,496 12,852 42,496 12,852 - Over 1 year 5,890 5,636 5,890 5,636 Total 158,269 149,472 158,374 149,640

19.2 Classified by the remaining period of contracts

			(Unit :	Million Baht)
	CON	CONSOLIDATED		ARATE
	FINANCIA	AL STATEMENTS	FINANCIAL	STATEMENTS
	As at 3	As at 31 December		December
	2007	2006	2007	2006
Not over 1 year	154,274	146,965	154,379	147,133
Over 1 year	3,995	2,507	3,995	2,507
Total	158,269	149,472	158,374	149,640

19.3 Classified by currencies and residential status of depositors

(Unit: Million Baht)

	CONSOLIDATED FINANCIAL STATEMENTS					
	As at 31 December 2007			As at 31 December 2006		
	Domestic	Overseas	Total	Domestic	Overseas	Total
Baht	154,601	2,520	157,121	145,726	2,435	148,161
US Dollar	648	143	791	808	164	972
Others	137	220	357	129	210	339
Total	155,386	2,883	158,269	146,663	2,809	149,472

(Unit : Million Baht)

SEPARATE FINANCIAL STATEMENTS

	As at 31 December 2007			As at 31 December 2006		
	Domestic	Overseas	Total	Domestic	Overseas	Total
Baht	154,706	2,520	157,226	145,894	2,435	148,329
US Dollar	648	143	791	808	164	972
Others	137	220	357	129	210	339
Total	155,491	2,883	158,374	146,831	2,809	149,640

20. INTERBANK AND MONEY MARKET ITEMS (LIABILITIES)

(Unit: Million Baht)

CONSOLIDATED	FINANCIAL	STATEMENTS
CONSOLIDATED	IIIIAIICIAL	SIMILIVILIVIS

	As at 31 December 2007			As at 31 December 2006		
	On demand	Term	Total	On demand	Term	Total
Domestic items						
The Bank of Thailand and						
Financial Institutions						
Development Fund	-	1,278	1,278	-	1,128	1,128
Commercial banks	552	-	552	753	10	763
Other banks	1	4,000	4,001	10	-	10
Finance companies,						
securities companies and						
credit foncier companies	705	16	721	1,719	252	1,971
Other financial institutions	1,199	1,369	2,568	1,349	604	1,953
Total domestic items	2,457	6,663	9,120	3,831	1,994	5,825
Foreign items						
US Dollar	34	-	34	35	-	35
Other currencies	476	-	476	694	-	694
Total foreign items	510	-	510	729	-	729
Total domestic and foreign items	2,967	6,663	9,630	4,560	1,994	6,554

(Unit: Million Baht)

SEPARATE FINANCIAL STATEMENTS

	As at 31 December 2007			As at 31 December 2006		
	On demand	Term	Total	On demand	Term	Total
Domestic items						
The Bank of Thailand and						
Financial Institutions						
Development Fund	-	1,278	1,278	-	1,128	1,128
Commercial banks	552	-	552	642	80	722
Other banks	1	4,000	4,001	10	-	10
Finance companies,						
securities companies and						
credit foncier companies	705	16	721	1,719	252	1,971
Other financial institutions	1,298	1,539	2,837	1,349	604	1,953
Total domestic items	2,556	6,833	9,389	3,720	2,064	5,784
Foreign items						
US Dollar	34	-	34	35	-	35
Other currencies	476	-	476	694	-	694
Total foreign items	510	-	510	729	-	729
Total domestic and foreign items	3,066	6,833	9,899	4,449	2,064	6,513

21. BORROWINGS

As at 31 December 2007 and 2006, borrowings comprising only domestic borrowings in Baht currency are classified by type of securities, maturity and interest rate as follows:-

(Unit: Million Baht)

CONSOLIDATED FINANCIAL STATEMENTS

	As at 31 December 2007					
		Interest rate				
Types	Maturity	per annum	Amount			
Short – term borrowings						
Bills of exchange	1 January 2008 – 26 December 2008	2.00 – 3.25%	11,904			
Total short – term borrowings			11,904			
Long – term borrowings						
Term loan agreement	31 March 2009 – 4 September 2014	-	40			
Total long – term borrowings			40			
Total borrowings			11,944			

(Unit: Million Baht)

CONSOLIDATED FINANCIAL STATEMENTS

	As at 31 De	cember 2006	
		Interest rate	
Types	Maturity	per annum	Amount
Short – term borrowings			
Bills of exchange	4 January 2007 – 26 June 2007	4.00 – 5.00 %	1,995
Term loan agreement	10 October 2007	-	2
Total short-term borrowings			1,997
Long – term borrowings			
Term loan agreement	31 March 2009 – 20 January 2013	-	15
Total long – term borrowings			15
Total borrowings			2,012

(Unit : Million Baht)

SEPARATE FINANCIAL STATEMENTS

	As at 31 Dec	cember 2007	
		Interest rate	
Types	Maturity	per annum	Amount
Short – term borrowings			
Bills of exchange	1 January 2008 – 26 December 2008	2.00 – 3.25%	11,904
Total short – term borrowings			11,904
Long – term borrowings			
Term loan agreement	31 March 2009 – 4 September 2014	-	40
Total long – term borrowings			40
Total borrowings			11,944

(Unit : Million Baht)

SEPARATE FINANCIAL STATEMENTS

	As at 31 De	cember 2006	
		Interest rate	
Types	Maturity	per annum	Amount
Short – term borrowings			
Bills of exchange	4 January 2007 – 26 June 2007	4.00 – 5.00 %	2,045
Term loan agreement	10 October 2007	-	2
Total short – term borrowings			2,047
Long – term borrowings			
Term loan agreement	31 March 2009 – 20 January 2013	-	15
Total long – term borrowings			15
Total borrowings			2,062

22. OTHER LIABILITIES

(Unit: Million Baht) **CONSOLIDATED SEPARATE FINANCIAL STATEMENTS** FINANCIAL STATEMENTS As at 31 December As at 31 December 2007 2006 2007 2006 137 Accounts payable - others 156 706 689 Suspense creditors 437 551 433 547 Provision of contingencies liabilities 240 240 198 198 Deposits - others 318 103 314 98 Bills collection - branches 43 179 43 179 Rental income received in advance 15 16 Others 134 225 72 198 1,239 Total 1,343 1,978 1,909

23. SHARE CAPITAL

At the Extraordinary General Meeting No. 1/2007 held on 30 November 2007, the Bank's shareholders have approved the following actions for the Bank's share capital restructuring.

- (1) Approve the decrease of the registered and paid-up share capital of the Bank from Baht 82,171 million to Baht 22,597 million by way of reducing the number of the Bank's shares by 72.50% of all the Bank's shares sold or by 5,957,370,070 shares, at the par value of THB 10 per share, pro-rata to the number of shares held by each shareholder. The shares remaining as a result of the decrease of shares will be 2,259,692,096 shares, at the par value of THB 10 per share.
- (2) Approve the increase of the registered share capital of the Bank from Baht 22,597 million to Baht 24,857 million by way of issuing 225,969,209 new ordinary shares at a par value of THB 10 per share.
- (3) Approve the allocation of 225,969,209 new ordinary shares at a par value of THB 10 per share and offer them to the existing shareholders by pro-rata to the number of shares held by each shareholder at the ratio of 1 new share to every 10 existing shares, at the price of THB 10 per share.
- (4) Approve the handing of ordinary shares remaining as a result of non-subscription by any shareholders as per the subscription right of such shareholders.

As to the new shares that were not subscribed after the allotment, the shareholders approve any 2 out of the 6 authorized directors, or the persons designated by those authorized directors, to have the power to wholly or partially allot the remainder and offer them to United Overseas Bank Limited Singapore at the price of THB 10 per share.

(5) Approve the transfer of reserve funds to eliminate the retained losses.

The shareholders approve the transfer the reserve funds to eliminate the retained losses as follows:-

	(Unit : Million Baht)
1. Other reserve	72
2. Statutory reserve	367
3. Premium reserve	4,449
	4,888

The Bank has already registered to decrease its registered and paid-up capital and also registered to increase its registered share capital with the Ministry of Commerce in accordance with the above approvals on 15 February 2008 and 18 February 2008, respectively.

The process of restructure capital as mentioned above expected to be completed within first half of year 2008.

24. STATUTORY RESERVE

Under the Public Company Limited Act B.E. 2535, the Bank is required to set aside to a statutory reserve at least 5 percent of its net income, after deducting any balance of deficit brought forward, until such reserve reaches 10 percent of the Bank's registered share capital.

In addition, under the Civil and Commercial Code, the subsidiaries are required to set aside a statutory reserve at least 5 percent of their net income each time dividend is declared until the reserve reaches 10 percent of registered share capital. The statutory reserve cannot be used for dividend payment.

25. OTHER RESERVE

The Bank allocates part of its net income to become other reserves which are classified or considered to be general reserve with no specific purpose.

26. CAPITAL FUND

(Unit : Million Baht)
SEPARATE
FINANCIAL STATEMENTS

	As at 31	December
	2007	2006
Tier 1 capital		
Paid-up share capital and discount on share capital	56,509	56,509
Statutory reserve	368	368
Other reserve	72	72
Deficit	(25,051)	(25,261)
Less : Net loss	(906)	(318)
Less : Merger adjustment	(9,159)	(9,159)
	21,833	22,211
Tier 2 capital		
Unrealised increment on land appraisal (70%)	624	468
Unrealised increment on buildings appraisal (50%)	85	22
Provision for pass loans and receivables	782	961
Revaluation gain on investment in available-for-sale		
equity securities (45%)	34	17
	1,525	1,468
Total capital fund	23,358	23,679

As at 31 December 2007 and 2006, the Bank's capital ratio which is calculated based on the BOT's regulation is as follows:

	As at 31 De	cember 2007	As at 31 Dec	ember 2006
		Minimum		Minimum
	Capital ratio	requirement	Capital ratio	requirement
	of the Bank	by BOT	of the Bank	by BOT
Tier 1 capital ratio (%)	16.53	4.25	16.36	4.25
Total capital ratio (%)	17.68	8.50	17.44	8.50

27. GAINS (LOSSES) ON INVESTMENTS

(Unit : Million Baht)

	CONSOLID	ATED	SEPARA	TE
	FINANCIAL STA	TEMENTS	FINANCIAL STA	TEMENTS
	For the year ended	31 December	For the year ended	31 December
	2007	2006	2007	2006
Gain on disposal of investments	144	86	157	86
Loss on impairment of investment	(1)	(275)	(16)	(275)
Loss on revaluation of investments	(8)	(3)	(8)	(3)
Gains (losses) on investments	135	(192)	133	(192)

28. LOSSES (GAINS) ON PROPERTIES FORECLOSED

(Unit: Million Baht) **SEPARATE CONSOLIDATED FINANCIAL STATEMENTS FINANCIAL STATEMENTS** For the year ended 31 December For the year ended 31 December 2007 2007 2006 2006 Gain on disposal of properties foreclosed (48) (302)(47) (300)Loss on impairment of properties foreclosed 300 210 300 210 Losses (gains) on properties foreclosed 252 (92)253 (90)

29. COMMITMENTS AND CONTINGENCIES LIABILITIES

29.1 Commitments

(Unit : Million Baht)
CONSOLIDATED AND SEPARATE FINANCIAL STATEMENTS

	As at	31 December	2007	As at :	31 December	2006
	Baht	Foreign		Baht	Foreign	
	currency	currencies	Total	currency	currencies	Total
Aval to bills	470	-	470	488	-	488
Guarantees of loans	65	427	492	80	484	564
Other guarantees	12,233	525	12,758	12,515	376	12,891
Letters of credit	183	3,549	3,732	47	2,087	2,134
Foreign exchange contracts						
Bought	-	42,636	42,636	-	23,979	23,979
Sold	-	59,156	59,156	-	26,630	26,630
Interest rate swap contracts	47,797	68	47,865	34,621	1,587	36,208
Cross currency interest rate						
swap contracts						
Bought	-	3,140	3,140	-	2,035	2,035
Sold	-	3,917	3,917	-	1,942	1,942
Foreign exchange options						
Bought	-	132	132	-	72	72
Sold	-	132	132	-	72	72
Equity - linked options						
Bought	1,662	-	1,662	1,009	-	1,009
Sold	1,608	-	1,608	1,009	-	1,009
Undrawn overdraft amount	19,774	-	19,774	19,361	-	19,361
Liability under unmatured						
import bills	39	1,330	1,369	34	1,125	1,159
Total	83,831	115,012	198,843	69,164	60,389	129,553

29.2 Commitments under long-term lease agreements

As at 31 December 2007 and 2006, the Bank and its subsidiaries had land/building lease agreements for branch offices and vehicles lease agreements, for which the lease terms range from 3 - 30 years and are renewable. The Bank and its subsidiaries also have committed to pay future rental payments which can be summarised as follows:

(Unit: Million Baht) **CONSOLIDATED SEPARATE FINANCIAL STATEMENTS FINANCIAL STATEMENTS** As at 31 December As at 31 December 2007 2007 2006 2006 Land and building rental commitments 210 242 200 221 Car rental commitments 76 68 100 110 286 Total 310 300 331

29.3 Other commitments

The Bank has the contractual commitments in respect of the purchase and servicing of information technology systems as well as other services. The outstanding balances of these major contractual commitments as at 31 December 2007 was approximately Baht 159 million (2006: Baht 395 million).

As at 31 December 2007, the Bank also has commitments in relation to various "to-sell and to-purchase" agreements for its foreclosed properties, the net book value of which was Baht 1,848 million (2006: Baht 1,599 million). The estimated gains under those agreements is Baht 454 million (2006: Baht 131 million), and the Bank recognises the sales transactions and the gains arising therefrom on the transfer dates.

In addition, the Bank has commitments in respect of the loss sharing under the Non-performing Loan Transfer Agreement made with TAMC, as discussed in Note 11.8 and commitments in respect of an asset sales and purchase agreement for the sale of the non-performing loans, as discussed in note 11.9.

30. ASSETS PLEDGED AS COLLATERAL

(Unit : Million Baht)
CONSOLIDATED AND SEPARATE

	FINANCIAL S	TATEMENTS
	Net book value as	at 31 December
	2007	2006
Government bonds		
Pledged as collateral for securities sold under repurchase agreement	3,750	927
Pledged as collateral for Government departments	1,976	1,940

31. LITIGATION

In the course of operating its banking business the Bank has had various labor suits and civil suits brought against it, including cases of tort. Under these lawsuits, claims against the Bank as at 31 December 2007 totaled Baht 1,592 million (2006: Baht 1,633 million). The Bank's management believes that the liability (if any) resulting from the lawsuits will not have a material impact to the Bank's financial position or results of operations.

32. RELATED PARTY TRANSACTIONS

During the year, the Bank had significant business transactions with its subsidiaries, associated, related companies (related by ways of shareholding and/or common shareholders and/or common directors) and related persons (directors or executives from level of Senior Vice President upwards). These transactions, have been concluded on commercial terms and based agreed upon in the ordinary course of business between the Bank and those companies. Interest rates on loans to employees are calculated based on the Bank's employee welfare policy.

As at 31 December 2007, the Bank also has staff welfare loans to executives from level of Senior Vice President upwards of Baht 20 million (2006: Baht 18 million) and also has normal loans to its executive officers from Senior Vice President level upwards and their close family members with the outstanding balance as at 31 December 2007 of Baht 27 million (2006: Baht 21 million) and the average balance for the year then ended of Baht 25 million (2006: Baht 23 million).

In addition as at 31 December 2007, the Bank also has deposits of those staff and their close family members of Baht 101 million (2006: Baht 75 million).

Significant transactions, outstanding balances, income and expenses incurred with related parties, apart from those disclosed in the other notes, are summarised below.

(Unit : Million Baht)

CONSOLIDATED FINANCIAL STATEMENTS

			For the ye	ar ende	d 31 Decemb	er		
		2007				2006		
			Group				Group	
			of major				of major	
	Associated	Related	shareholder		Associated	Related	shareholder	
	company	companies	(UOB)	Total	company	companies	(UOB)	Total
Interest income	-	1	393	394	-	92	136	228
Gain on exchange	-	-	125	125	-	1	65	66
Commission and								
service income	21	1	-	22	18	1	-	19
Interest expenses	-	15	4	19	-	8	3	11
Other expenses	-	-	39	39	-	-	26	26
Insurance expenses	-	-	26	26	-	-	18	18
Commission and service	e							
expenses	-	-	181	181	-	-	100	100

(Unit : Million Baht)

SEPARATE FINANCIAL STATEMENTS

				For the ye	ar enc	led 31 Dec	ember			
			2007					2006		
				Group					Group	
				of major					of major	
		Associated	Related	shareholder			Associated	Related	shareholder	
	Subsidiaries	company	companies	(UOB)	Total	Subsidiaries	company	companies	(UOB)	Total
Interest income	108	-	1	393	502	105	-	92	136	333
Gain on exchange	-	-	-	125	125	-	-	1	65	66
Commission and										
service income	140	21	1	-	162	78	18	1	-	97
Interest expenses	11	-	15	4	30	5	-	8	3	16
Other expenses	-	-	-	39	39	-	-	-	26	26
Insurance expenses	-	-	-	26	26	-	-	-	18	18
Commission and										
service expenses	-	-	-	181	181	-	-	-	100	100
Premises and equip	ment									
expenses	22	-	-	-	22	25	-	-	-	25

The outstanding balances of significant related party transactions as at 31 December 2007 and 2006, are as follows:

(Unit: Million Baht)

CONSOLIDATED FINANCIAL STATEMENTS

			Interbank					Interbank					Interbank				=				
	Average		and money	Š		Commitment		and money	Unrealised	j				Unrealised	-	Commitment	an		Unrealised	140	Edicing FOOC
	loans outstanding	oustanding	Outstanding market items loans (assets)	gain on derivatives	s assets		Deposits	(liabilities)	derivatives	<u>.e</u>	outstanding	outstanding loans	(assets)	derivatives	assets /ul		Deposits (li	(liabilities) d	derivatives	liabilities	2007 FILLING policy of loans
Subsidiary company				'			11		'	'	'			'			105		,	,	A/N
																	0				:
Associated company AXA Insurance Plc.	٠			•	м		17		•	-	1	1	1	•	2	•	23		•	•	N/A
Related companies																					
Wing Fat Co., Ltd.	92			'		_	•	'	•	'	367	367	,	,	,	_	,	,	,	,	NPL
Piyalai Holdings Co., Ltd.*	•			•		•	•	•	•	•	574	574	•	•	,	•		•	•	•	NPL
JAT Leasing Co., Ltd.*	•			•	1	•	•	•	•	•	9	•	•	•		•			٠	•	MLR reference rate
First Andaman Co., Ltd.	•			•		•	•	•	•	•	186	186	•	•		•			٠	•	NPL
Loxley Plc.	19	44	4	•		129	•	•	'	•	16	13	•	,		7	-	•	•	,	4.88 - 8.00% p.a.
Ceva Logistics (Thailand)																					
Co., Ltd (Formerly known as																					
" TNT Logistics (Thailand)																					
Co., Ltd.")	•					•	105	•		•	•	•	•	•		•	106		•	•	N/A
The Muangthai Life Assurance																					
Co., Ltd.	•			•		•	•	210		•	•	•	•	•	,	,	,	7	•	•	N/A
Siam City Securities Co., Ltd.	•			•		•	•	2	•	•	•	•	•	•				2	•	•	N/A
Thai Samut Asset Co., Ltd .																					
(Formerly known as																					
"Ocean Assurance Co., Ltd")	•			•		•	120	•	•	•	•	•	•	•	,	٠	10	•	•	•	Z
Underwaterworld Pattaya Co., Ltd.	td.					•	144	•	•	•	•	•	•	•			140		٠	٠	N/A
PPHR (Thailand) Limited.	•			•	1	•	2	•	•	•	•	•	•	•		•	2		٠	•	Z
Haw Par Tiger Balm (Thailand) Limited	- mited -					•	29	•	•	•	٠	•	•	•	,	,	36	,	•	,	A/N
United B MEC (Thai)																					
Co., Ltd.	•			•		-	6	•	•	•	•	•	•	•		_	4		•	٠	N/A
Professional Laboratory																					
Management Co., Ltd.	22	20		•		•	_	•	•	•	•	•	•	•	•	•			•	•	7.05 - 7.50% p.a.
Major shareholders																					
United Overseas Bank Limited	•		- 8,146	23		810	•	352	16	20	•	•	3,322	23		3,025		39	157	47	Money market
United Overseas Bank Group					•	!		;													Money Market
OT C DMDANIPS								000							•	,					The same of the sa

* During the year ended 31 December 2007, the Bank disposed its investment in Piyalai Holdings Co., Ltd. at the par value as part of a trouble debt restructuring of that company and the Bank and a subsidiary also disposed their investment in JAT Leasing Co., Ltd. to a related company of such company.

SEPARATE FINANCIAL STATEMENTS

Particular Par				⋖	As at 31 December 2007	Decei	mber 20	200							As	at 31	As at 31 December 2006	ber 20	900			
Marche M				Interbank	:	'			Interbank	:					:	(-		
1,594 1,596 1,596 1, 1,596 1, 1,596 1, 1,596 1, 1, 1, 1, 1, 1, 1, 1, 1, 1, 1, 1, 1,		Average	Outstanding 1	and money market items	Unrealised gain on	Other /c			and money narket items			Average						=		Unrealised loss on	Other	2007 Pricing
1991 1996 3.	Subsidiary companies	outstalluling	Sign	(dassets)	delivatives	daseta		reposits	(Habilities)			Guraranung	Sign			assers			(ildollitics)	OCI IVALIVES	IIIIIIII	policy of ic
Co. Lid Co.	UOB Leasing (Thai) Co., Ltd.	1,991	1,896	•	•	6	22	15	•	٠	٠	2,218	1,906	•	•	44	46	20	٠	•	•	3.63 - 6.25% p.a.
Co., Led. 1. 1. 1. 1. 1. 1. 1. 1. 1. 1. 1. 1. 1. 1	UOB Asset Management																					
Co, Lut 3	(Thai) Co., Ltd.	•	•	•	•	15		٠	269	•	-	٠	٠	٠	•	2	•	,	134	•	•	Z
1 2 2 2 2 2 2 2 2 2	UOB Bullion & Futures (Thai) Co.	, Ltd	٠	•	٠		٠	8	•	•	-	•	•	٠	•	,	•	43	•	•	20	NA
22	UOB Radanasin Plc.	•	•	•	•			11	•	•	•	•	•	•	•	,	•	105	•	•	1	WA
19. 1. 1. 1. 1. 1. 1. 1. 1. 1. 1. 1. 1. 1.	Associated company																					
19 14 17 18 18 18 18 18 18 18	AXA Insurance Plc.	•			•			11	•	•		•	•	•	•	,	•	23	1	•	1	WA
92 - 1 - 1 - 1 - 1 - 1 - 1 - 1 - 1 - 1 -	Related companies																					
19 44 - 1 - 1 - 1 - 1 - 1 - 1 - 1 - 1 - 1	Wing Fat Co., Ltd.	92	٠	•	•		-	٠	•	•	٠	367	367	•	,	,	-	,	•	•	,	NPL
Little 44	Piyalai Holdings Co., Ltd. *	٠	٠	•	٠	٠	٠	٠	٠	•	٠	574	574	٠	,	,	,	,	•	•	,	NPL
14) 44	JAT Leasing Co., Ltd. *	•	•	•	•		•	•	•	•	•	9	•	٠	•	,	•		٠	•	•	MLR reference
19 44 129 16 13 16 13 16 14 18 14 18 14 18 14	First Andaman Co., Ltd.	•	•	•	•		٠	٠	•	•	٠	186	186	٠	•	,	•	,	٠	•	•	
LIMICAL STATE OF THE PROPERTY	Loxley Plc.	19	4	•	•	٠	129	٠	•	•	٠	16	13	٠	•	,	7	_	٠	•	•	4.88 - 8.00%
[d ³] [d	Ceva Logistics (Thailand) Co., Ltu	Ţ.																				
Color Colo	(Formerly known as																					
The control of the co	" TNT Logistics (Thailand)																					
e (d ²) - 1 - 2 - 1 - 2 - 1 - 2 - 2 - 1 - 2 - 2	Co., Ltd.")	•	•	•	•		•	105	•	•	•	٠	•	٠	•	,	•	106	٠	•	•	
1	The Muangthai Life Assurance																					
1d°) 120 120 120 120 120 120 120 144	Co., Ltd.	•	•	•	•	٠		٠	210	•	٠	٠	•	٠	•	,	•		7	•	1	WA
d ⁻¹) 144 144	Siam City Securities Co., Ltd.	•	•	•	•		•	•	2	•	•	•	•	٠	•	,	•		2	•	•	NA
d ³ /2 1 2 <td>Thai Samut Asset Co., Ltd.</td> <td></td>	Thai Samut Asset Co., Ltd.																					
d°) 120 144 144 144	(Formerly known as																					
1, Ltd	"Ocean Assurance Co., Ltd"	•	•	•	•		•	120	•	•	•	•	•	•	•	,	•	10	•	•	•	
1 1 2 2 2 2 2 2 2 2	Underwaterworld Pattaya Co., L	td.	•	•	•		•	4	•	•	٠	٠	•	٠	•	,	•	140	٠	•	•	
1 1 2 2 2 2 2 2 2 2	PPHR (Thailand) Limited.	٠	٠	٠	٠	•	٠	7	٠	٠	٠	٠	٠	•	•	,	,	2	,	•	,	
22 20	Haw Par Tiger Balm (Thailand) L	mited -	•	•	•			29	•	•	•	٠	•	•	٠			36	•	•	•	
22 20 1	United B MEC (Thai) Co., Ltd.	•	٠	•	٠	٠	-	6	٠	•	٠	•	•	٠	,	,	-	4	٠	•	'	WA
22 20 -	Professional Laboratory																					
8,146 23 810 352 16 50 . 3322 23 . 3,025 . 39 157 47 1 17 . 160 1 36 . 613 . .	Management Co., Ltd.	22	20	•	•	•	•	-	•	•	•	1	1	•	1	,	•		1	•	•	7.05 - 7.50% p.a.
8,146 23 - 810 - 352 16 50 3,322 23 - 3,025 - 39 157 47 11 1	Major shareholders																					
2 17 . 160 1 36 . 613	United Overseas Bank Limited		•	8,146	23	•	810	'	352	16	20	1	1	3,322	23	,	3,025		39	157	47	Money Market
	United Overseas Bank Group of Companies	•	•	•	•	2	11		160	•	•	1	1	1	1	-	36		613	i	1	Money Mar reference

* During the year ended 31 December 2007, the Bank disposed its investment in Piyalai Holdings Co., Ltd. at the par value as part of a trouble debt restructuring of that company and the Bank and a subsidiary also disposed their investment in JAT Leasing Co., Ltd. to a related company of such company.

In addition, during the year ended 31 December 2007, the Bank purchased application software from United Overseas Bank Limited of Baht 106 million.

33. BENEFITS OF DIRECTORS AND MANAGEMENT

As at 31 December 2007 and 2006, the Bank and its subsidiaries had not paid other benefits except for normal staff benefits to their directors and management.

34. CORPORATE INCOME TAX

After adjusting profits for accounting purposes for non-tax deductible expenses and tax-exempt revenues in the tax computation, there is no income tax payable by the Bank for the year ended 31 December 2007 and 2006 since the tax loss brought forward from previous year exceeds the net profit for the year.

Corporate income tax of the subsidiaries on the net profit for the years have been calculated after adding back certain expenses which are disallowed for tax computation purpose.

35. BASIC EARNINGS (LOSS) PER SHARE

Earning (loss) per share as presented in the income statements is basic earning (loss) per share, which is calculated by dividing net income (loss) for the years by the weighted average number of ordinary shares in issue during the years.

The Bank had the basic earnings (loss) per share as follows:

	CONSO	LIDATED	SEPA	ARATE
	FINANCIAL S	STATEMENTS	FINANCIAL	STATEMENTS
	For the year end	ded 31 December	For the year end	ded 31 December
	2007	2006	2007	2006
		(Restated)		(Restated)
Net income (loss) (Million Baht)	(89)	598	(181)	482
Weighted average number of				
ordinary shares (shares)	8,217,062,166	8,217,062,166	8,217,062,166	8,217,062,166
Basic earnings (loss) per share				
(Baht)	(0.01)	0.07	(0.02)	0.06

36. FINANCIAL POSITIONS AND RESULTS OF OPERATIONS CLASSIFIED BY TYPE OF BUSINESSES

Financial position as at 31 December 2007 and 2006, classified by type of business are as follows:

(Unit : Million Baht)

CONSOLIDATED FINANCIAL STATEMENTS

			As at 31 De	ecember 20	07	
					Eliminated C	onsolidated
	Bank	Leasing	Others	Total	transaction	total
Total assets	211,640	2,714	463	214,817	(2,879)	211,938
Interbank and money market						
items - net (assets)	19,796	28	363	20,187	(376)	19,811
Investments - net	26,682	7	1	26,690	(583)	26,107
Loans and accrued interest						
receivable - net	142,742	2,590	-	145,332	(1,905)	143,427
Deposits	158,374	-	-	158,374	(105)	158,269
Interbank and money market						
items (liabilities)	9,899	1,896	-	11,795	(2,165)	9,630
Borrowings	11,944	-	-	11,944	-	11,944
Total contingencies -						
off - balance sheet	198,843	-	-	198,843	-	198,843

(Unit: Million Baht)

CONSOLIDATED FINANCIAL STATEMENTS

		As at	31 Decemb	oer 2006 (Res	stated)	
					Eliminated	Consolidated
	Bank	Leasing	Others	Total	transaction	total
Total assets	188,914	2,855	448	192,217	(2,960)	189,257
Interbank and money market						
items - net (assets)	7,665	34	371	8,070	(352)	7,718
Investments - net	10,961	9	1	10,971	(658)	10,313
Loans and accrued interest						
receivable - net	145,991	2,634	-	148,625	(1,914)	146,711
Deposits	149,640	-	-	149,640	(168)	149,472
Interbank and money market						
items (liabilities)	6,513	2,081	-	8,594	(2,040)	6,554
Borrowings	2,062	-	-	2,062	(50)	2,012
Total contingencies -						
off - balance sheet	129,553	-	-	129,553	-	129,553

Financial position of the Bank as at 31 December 2007 and 2006, classified by geographic type are as follows:

(Unit : Million Baht)

CEDVBVIE	EINIANCIAI	STATEMENTS
JEFANAIL	INANCIAL	JIMILIVILIVI

	As at 3	31 December	2007	As at 31 Dec	ember 2006	(Restated)
	Domestic	Overseas	Total	Domestic	Overseas	Total
Total assets	211,637	3	211,640	188,911	3	188,914
Interbank and money market						
items - net (assets)	19,796	-	19,796	7,665	-	7,665
Investments - net	26,682	-	26,682	10,961	-	10,961
Loans and accrued interest						
receivable - net	142,742	-	142,742	145,991	-	145,991
Deposits	158,374	-	158,374	149,640	-	149,640
Interbank and money market						
items (liabilities)	9,899	-	9,899	6,513	-	6,513
Borrowings	11,944	-	11,944	2,062	-	2,062
Total contingencies -						
off - balance sheet	198,843	-	198,843	129,553	-	129,553

Results of the Bank's operations for the years ended 31 December 2007 and 2006 classified by type of business are as follows:

(Unit: Million Baht)

CONSOLIDATED FINANCIAL STATEMENTS

		For the	year ended	31 Decem	ber 2007	
					Eliminated	Consolidated
	Bank	Leasing	Others	Total	transaction	total
Interest and dividend income	11,630	225	11	11,866	(125)	11,741
Interest expenses	(5,079)	(114)	-	(5,193)	119	(5,074)
Net interest and dividend income	6,551	111	11	6,673	(6)	6,667
Non-interest income	2,038	169	426	2,633	(177)	2,456
Non-interest expenses	(8,770)	(189)	(380)	(9,339)	162	(9,177)
Income (loss) before income tax	(181)	91	57	(33)	(21)	(54)

(Unit: Million Baht)

CONSOLIDATED FINANCIAL STATEMENTS

		For the year	ended 31 D	ecember 200	06 (Restated)	
					Eliminated	Consolidated
	Bank	Leasing	Others	Total	transaction	total
Interest and dividend income	10,263	212	8	10,483	(122)	10,361
Interest expenses	(4,042)	(107)	-	(4,149)	111	(4,038)
Net interest and dividend income	6,221	105	8	6,334	(11)	6,323
Non-interest income	2,014	230	226	2,470	(95)	2,375
Non-interest expenses	(7,753)	(235)	(203)	(8,191)	104	(8,087)
Income before income tax	482	100	31	613	(2)	611

Results of the Bank's operations for the years ended 31 December 2007 and 2006 classified by type of geographic are as follows:

(Unit : Million Baht)

SEPARATE FINANCIAL STATEMENTS

	For	the year ende	ed	For t	the year ended	d
	31 [December 200)7	31 Decem	ber 2006 (Res	stated)
	Domestic	Overseas	Total	Domestic	Overseas	Total
Interest and dividend income	11,630	-	11,630	10,263	-	10,263
Interest expenses	(5,079)	-	(5,079)	(4,042)	-	(4,042)
Net interest and dividend income	6,551	-	6,551	6,221	-	6,221
Non-interest income	2,038	-	2,038	2,014	-	2,014
Non-interest expenses	(8,767)	(3)	(8,770)	(7,750)	(3)	(7,753)
Income (loss) before income tax	(178)	(3)	(181)	485	(3)	482

37. DISCLOSURE OF FINANCIAL INSTRUMENTS

The Bank enters into financial instruments with off-balance sheet risk in the normal course of business, in order to meet the financing needs of its customers and to reduce its own exposure to fluctuations in foreign exchange rates and interest rates. These financial instruments with off-balance sheet risk include commitments to extend credit, standby letters of credit, financial guarantees, forward foreign exchange contracts, among others. Such instruments involve, to varying degrees, elements of credit risk, interest rate risk and foreign exchange risk in excess of the amount already recognised in the financial statements. The contracts or notional amounts of those instruments reflect the extent of the Bank's involvement in particular classes of financial instruments.

The Bank enters into derivative contracts as part of its risk management strategy primarily to manage market risks arising from the Bank's underlying assets and liabilities and to reduce customer risks. In entering into off-balance sheet financial instruments, the Bank is governed by policies and parameters proposed by the Assets and Liabilities Committee and endorsed by the Corporate Risk Management Committee and Board of Directors.

37.1 Accounting Policies

Details of significant accounting policies and methods adopted, including criteria for recognition, the basis of measurement and the basis on which revenues and expenses are recognised in respect of each class of financial assets and financial liabilities, are disclosed in Note 6.

37.2 Credit Risk

Credit risk refers to the risk that a counterparty will default on its contractual obligations resulting in a financial loss to the Bank and its subsidiaries. The Bank and its subsidiaries have adopted the policy of only dealing with creditworthy counterparts and obtaining sufficient collateral or other security, where appropriate, as a means of mitigating the risk of financial losses as a result of defaults.

In the case of recognised financial assets, the carrying amount of the assets recorded in the balance sheet, net of allowance for doubtful accounts, represents the Bank's and its subsidiaries' maximum exposure to credit risk.

Furthermore, the Bank's exposure to credit risk in the event of non-performance by the counterparties to commitments to extend credit, standby letters of credit, and financial guarantees is represented by the contractual notional amount of those instruments. The Bank uses the same credit policies in making commitments and accepting conditional obligations as it does for on-balance sheet instruments. For derivatives, the contract or notional amounts do not represent the real exposure to credit loss. The Bank controls the credit risk of its derivatives through the credit approval process, credit limits, and monitoring procedures set by its Executive Committee. Credit risks also arise from the possibility that the counterparty to the off-balance sheet financial instruments will not adhere to the terms of the contract with the Bank when settlement becomes due.

The following table shows the credit equivalent of unmatured off-balance sheet financial instruments in accordance with the BOT's ruling.

(Unit : Million Baht)
CONSOLIDATED AND SEPARATE
FINANCIAL STATEMENTS

	As at 31 [December
	2007	2006
Foreign exchange contracts	1,130	739
Interest rate swap contracts	190	282
Cross currency interest rate swap contracts	464	66
Options	133	4
Avals to bills	470	488
Guarantees of loans	492	564
Performance guarantees	5,951	6,084
Bid guarantees	395	184
Liability under unmatured import bills	274	232
Import letters of credit	746	427
Others	-	54
Total	10,245	9,124

37.3 Interest Rate Risk

Interest rate risk arises when there is the potential for a change in interest rates to have an adverse effect on the net interest income of the Bank and its subsidiaries in the current reporting year, and in the future. Interest rate risk arises from the structure and characteristics of the Bank and its subsidiaries' assets, liabilities, shareholders' equity and interest rate linked derivative contracts, and from maturity mismatch in the repricing dates of their assets and liabilities.

The table below shows the Bank and its subsidiaries' exposure to interest rate risk, the remaining period to the earlier of contractual repricing dates or maturity dates, and the average contractual interest rate, where applicable, for classes of financial assets and financial liabilities subject to interest rate risk.

(Unit: Million Baht)

CONSOLIDATED FINANCIAL STATEMENTS

		,	אואסרוסניוי		LIVILINIS		
			As at 31	As at 31 December 2007			
							Average rate
	Floating rate/			More than	Non-interest		of return per
	Within 3 months	3-12 months	1-5 years	5 years	bearing	Total	annum (%)
Financial assets							
Cash	•	•		•	2,954	2,954	•
Interbank and money market items - net	15,537	•	895	•	3,379	19,811	3.65
Securities purchased under resale agreements	1,200	•		•	•	1,200	3.49
Investments - net	962	16,745	3,622	3,996	948	26,107	3.20
Loans	125,989	11,648	2,689	m	8,012	148,341	6.51
Financial liabilities							
Deposits	123,312	26,178	3,995	•	4,784	158,269	2.20
Interbank and money market items	8,070	410	202	•	945	9,630	5.41
Liabilities payable on demand	•	1	•	•	2,547	2,547	1
Short-term borrowings	11,509	395	•	•	1	11,904	3.06
Long-term borrowings	•	1	2	38	1	40	1
Off-balance sheet financial instruments							
Interest rate swap contracts							
- floating rate payer	14,230	9,371	•	1	1	23,601	4.13
- fixed rate payer	1,900	4,900	16,504	096	•	24,264	4.43
- floating rate payee	12,775	11,489	ı	1	1	24,264	4.07
- fixed rate payee	006	000′9	15,741	096	1	23,601	4.68
Cross currency interest rate swap contracts							
- floating rate payer	169	3,748	•	1	1	3,917	5.95
- fixed rate payer	•	•	617	2,369	•	3,346	6.24
- floating rate payee	•	3,073	•	•	•	3,073	6.18
- fixed rate payee	•	1	1,979	2,369	1	4,348	5.89

(Unit: Million Baht)

2.15 4.76 Average rate 4.95 2.98 1.84 4.77 5.38 4.90 5.44 8.07 5.37 of return per annum (%) 7,718 Total 10,313 6,554 14,893 21,305 21,315 3,865 1,590 57,543 149,472 1,817 14,893 1,262 2,035 1,997 681 2,414 bearing 3,865 851 18,105 4,725 1,053 1,817 Non-interest CONSOLIDATED FINANCIAL STATEMENTS As at 31 December 2006 (Restated) 5 years 328 096 960 More than 4,271 1,756 2,507 10,283 6,711 1,086 1-5 years 98 9,350 3,015 36,176 617 8,493 3,710 3-12 months 80 7,682 131 19,461 721 949 5,075 1,848 118,220 106,064 Within 3 months 1,590 1,380 7,211 712 12,822 3,512 Floating rate/ 5,421 541 602 Securities purchased under resale agreements Off-balance sheet financial instruments Cross currency interest rate swap contracts Interbank and money market items - net Interbank and money market items Liabilities payable on demand Interest rate swap contracts Short-term borrowings - floating rate payee -ong-term borrowings - floating rate payee - floating rate payer floating rate payer Financial liabilities - fixed rate payee - fixed rate payee - fixed rate payer - fixed rate payer Financial assets Investments - net Deposits Loans

(Unit: Million Baht)

SEPARATE FINANCIAL STATEMENTS

			As at 31	As at 31 December 2007			
							Average rate
	Floating rate/			More than	Non-interest		of return per
	Within 3 months	3-12 months	1-5 years	5 years	bearing	Total	annum (%)
Financial assets							
Cash	•	•		•	2,954	2,954	•
Interbank and money market items - net	15,524	•	895	•	3,377	19,796	3.61
Securities purchased under resale agreements	1,200	•		•	•	1,200	3.49
Investments - net	795	16,745	3,622	3,996	1,524	26,682	3.20
Loans	125,616	11,289	2,746	m	7,804	147,458	6.41
Financial liabilities							
Deposits	123,332	26,255	3,995	•	4,792	158,374	2.20
Interbank and money market items	8,319	430	205	•	945	668'6	5.26
Liabilities payable on demand	•	•	•	•	2,547	2,547	•
Short-term borrowings	11,509	395		•	•	11,904	3.06
Long-term borrowings	•	1	7	38	1	40	•
Off-balance sheet financial instruments							
Interest rate swap contracts							
- floating rate payer	14,230	9,371	•	1	•	23,601	4.13
- fixed rate payer	1,900	4,900	16,504	096	1	24,264	4.43
- floating rate payee	12,775	11,489	1	ı	1	24,264	4.07
- fixed rate payee	006	9'000	15,741	096	1	23,601	4.68
Cross currency interest rate swap contracts							
- floating rate payer	169	3,748	1	ı	1	3,917	5.95
- fixed rate payer	•	1	226	2,369	1	3,346	6.24
- floating rate payee	•	3,073	1	1	1	3,073	6.18
- fixed rate payee	•	•	1,979	2,369	•	4,348	5.89

(Unit: Million Baht)

			SEPARATE FIN	SEPARATE FINANCIAL STATEMENTS	SIN		
			As at 31 Dece	As at 31 December 2006 (Restated)	ted)		
							Average rate
	Floating rate/			More than	Non-interest		of return per
	Within 3 months	3-12 months	1-5 years	5 years	bearing	Total	annum (%)
Financial assets							
Cash	1	1	ı	1	3,865	3,865	ı
Interbank and money market items - net	4,953	201	86	1	2,413	7,665	3.54
Securities purchased under resale agreement	1,590	1	,	1	ı	1,590	4.95
Investments - net	1,847	3,015	4,267	328	1,504	10,961	2.15
Loans	117,973	18,713	2,066	1	17,927	156,679	7.67
Financial liabilities							
Deposits	106,223	36,176	2,507	1	4,734	149,640	2.98
Interbank and money market items	5,380	80	•	1	1,053	6,513	1.83
Liabilities payable on demand	1	ı	1	ı	1,817	1,817	I
Short-term borrowings	1,430	617		ı	ı	2,047	4.64
Long-term borrowings	1	1	4	11	ı	15	Ī
Off-balance sheet financial instruments							
Interest rate swap contracts							
- floating rate payer	7,211	7,682		ı	ı	14,893	5.63
- fixed rate payer	712	9,350	10,283	096	ı	21,305	4.77
- floating rate payee	12,822	8,493	1	ı	ı	21,315	5.38
- fixed rate payee	3,512	3,710	6,711	096	I	14,893	4.90
Cross currency interest rate swap contracts							
- floating rate payer	541	721	•	1	I	1,262	5.44
- fixed rate payer	602	ı	79	ı	ı	681	8.07
- floating rate payee	1	ı	ı	ı	ı	1	ı
- fixed rate payee	949	ı	1,086	ı	ı	2,035	5.37

37.4 Liquidity Risk

Liquidity risk is the risk that the Bank and its subsidiaries may not be able to meet their obligations as they fall due as a result of inability to release their assets or to cover funding requirements at an appropriate price, resulting in losses to the Bank and its subsidiaries. The Bank's Assets and Liabilities Committee sets policies and supervises the management of liquidity risk.

The maturity analysis of financial assets, financial liabilities and off-balance sheet items computed from the remaining maturity to repayment date is as follows:

(Unit : Million Baht)
CONSOLIDATED FINANCIAL STATEMENTS

			As a	t 31 Decemb	er 2007		
		Within	3-12		More than	No specific	-
	Call	3 months	months	1-5 years	5 years	maturity	Total
Financial assets							
Cash	2,954	-	-	-	-	-	2,954
Interbank and money							
market items - net	3,492	15,424	-	895	-	-	19,811
Securities purchased under							
resale agreements	-	1,200	-	-	-	-	1,200
Investments - net	-	796	15,124	5,243	3,996	948	26,107
Loans *	23,707	34,192	18,977	25,988	38,516	6,961	148,341
Financial liabilities							
Deposits	59,698	68,398	26,178	3,995	-	-	158,269
Interbank and money							
market items	2,967	6,048	410	205	-	-	9,630
Liabilities payable on demand	2,547	-	-	-	-	-	2,547
Short-term borrowings	-	11,509	395	-	-	-	11,904
Long-term borrowings	-	-	-	2	38	-	40
Off-balance sheet financial in	struments						
Avals to bills	-	402	68	-	-	-	470
Guarantee of loans	23	11	184	87	187	-	492
Other guarantees	6,466	1,798	4,050	435	9	-	12,758
Letters of credit	159	3,409	164	-	-	-	3,732
Foreign exchange contracts	-	42,787	54,798	4,207	-	-	101,792
Interest rate swap contracts	-	2,800	10,900	32,245	1,920	-	47,865
Cross currency interest rate							
swap contracts	-	-	-	2,600	4,457	-	7,057
Foreign exchange options	-	81	183	-	-	-	264
Equity linked options	-	43	211	3,016	-	-	3,270
Undrawn overdraft amount	19,774	-	-	-	-	-	19,774
Liabilities under unmatured							
import bills	-	964	405	-	-	-	1,369

^{*} Under liquidity risk management policy, non-accrual loans such as certain restructured loans and NPLs are reported in the no specific maturity bucket.

(Unit : Million Baht)

CONSOLIDATED FINANCIAL STATEMENTS

			As at 31 [December 200	06 (Restated)		
		Within	3-12		More than	No specific	
	Call	3 months	months	1-5 years	5 years	maturity	Total
Financial assets							
Cash	3,865	-	-	-	-	-	3,865
Interbank and money							
market items – net	2,429	5,060	131	98	-	-	7,718
Securities purchased under							
resale agreements	-	1,590	-	-	-	-	1,590
Investments – net	-	1,848	912	6,331	371	851	10,313
Loans *	20,208	38,412	15,096	24,755	40,967	18,105	157,543
Financial liabilities							
Deposits	61,664	49,125	36,176	2,507	-	-	149,472
Interbank and money							
market items	4,560	1,594	100	300	-	-	6,554
Liabilities payable on demand	1,817	-	-	-	-	-	1,817
Short-term borrowings	-	1,380	617	-	-	-	1,997
Long-term borrowings	-	-	-	4	11	-	15
Off-balance sheet financial ins	struments						
Avals to bills	-	478	10	-	-	-	488
Guarantee of loans	96	17	180	271	-	-	564
Other guarantees	6,584	1,811	3,996	415	85	-	12,891
Letters of credit	133	1,692	309	-	-	-	2,134
Foreign exchange contracts	-	36,777	12,449	1,383	-	-	50,609
Interest rate swap contracts	-	4,233	13,061	16,994	1,920	-	36,208
Cross currency interest rate							
swap contracts	-	1,911	-	2,066	-	-	3,977
Foreign exchange options	-	144	-	-	-	-	144
Equity - linked options	-	-	229	1,789	-	-	2,018
Undrawn overdraft amount	19,361	-	-	-	-	-	19,361
Liabilities under unmatured							
import bills	-	803	356	-	-	-	1,159

^{*} Under liquidity risk management policy, non-accrual loans such as certain restructured loans and NPLs are reported in the no specific maturity bucket.

(Unit: Million Baht)

SEPARATE FINANCIAL STATEMENTS

			As a	t 31 Decemb	er 2007		
		Within	3-12		More than	No specific	
	Call	3 months	months	1-5 years	5 years	maturity	Total
Financial assets							
Cash	2,954	-	-	-	-	-	2,954
Interbank and money							
market items – net	3,477	15,424	-	895	-	-	19,796
Securities purchased under							
resale agreements	-	1,200	-	-	-	-	1,200
Investments – net	-	795	15,124	5,243	3,996	1,524	26,682
Loans *	23,895	33,632	18,618	26,045	38,516	6,752	147,458
Financial liabilities							
Deposits	59,716	68,408	26,255	3,995	-	-	158,374
Interbank and money							
market items	3,066	6,198	430	205	-	-	9,899
Liabilities payable on demand	2,547	-	-	-	-	-	2,547
Short-term borrowings	-	11,509	395	-	-	-	11,904
Long-term borrowings	-	-	-	2	38	-	40
Off-balance sheet financial instr	uments						
Avals to bills	-	402	68	-	-	-	470
Guarantee of loans	23	11	184	87	187	-	492
Other guarantees	6,466	1,798	4,050	435	9	-	12,758
Letters of credit	159	3,409	164	-	-	-	3,732
Foreign exchange contracts	-	42,787	54,798	4,207	-	-	101,792
Interest rate swap contracts	-	2,800	10,900	32,245	1,920	-	47,865
Cross currency interest rate							
swap contracts	-	-	-	2,600	4,457	-	7,057
Foreign exchange options	-	81	183	-	-	-	264
Equity - linked options	-	43	211	3,016	-	-	3,270
Undrawn overdraft amount	19,774	-	-	-	-	-	19,774
Liabilities under unmatured							
import bills	-	964	405	-	-	-	1,369

^{*} Under liquidity risk management policy, non-accrual loans such as certain restructured loans and NPLs are reported in the no specific maturity bucket.

(Unit : Million Baht)

SEPARATE FINANCIAL STATEMENTS

				Parametra 200			
		\ \ \ \ \ \ \ \ \ \ \ \ \ \ \ \ \ \ \		December 200		N	
		Within	3-12		More than	·	
	Call	3 months	months	1-5 years	5 years	maturity	Total
Financial assets							
Cash	3,865	-	-	-	-	-	3,865
Interbank and money							
market items – net	2,414	4,952	201	98	-	-	7,665
Securities purchased under							
resale agreements	-	1,590	-	-	-	-	1,590
Investments – net	-	1,847	912	6,327	371	1,504	10,961
Loans *	20,608	37,765	14,346	25,065	40,967	17,928	156,679
Financial liabilities							
Deposits	61,796	49,161	36,176	2,507	-	-	149,640
Interbank and money							
market items	4,449	1,664	100	300	-	-	6,513
Liabilities payable on demand	1,817	-	-	-	-	-	1,817
Short-term borrowings	-	1,430	617	-	-	-	2,047
Long-term borrowings	-	-	-	4	11	-	15
Off-balance sheet financial ins	struments						
Avals to bills	-	478	10	-	-	-	488
Guarantee of loans	96	17	180	271	-	-	564
Other guarantees	6,584	1,811	3,996	415	85	-	12,891
Letters of credit	133	1,692	309	-	-	-	2,134
Foreign exchange contracts	-	36,777	12,449	1,383	-	-	50,609
Interest rate swap contracts	-	4,233	13,061	16,994	1,920	-	36,208
Cross currency interest rate							
swap contracts	_	1,911	-	2,066	-	_	3,977
Foreign exchange options	_	144	_	_	_	_	144
Equity - linked options	-	-	229	1,789	-	-	2,018
Undrawn overdraft amount	19,361	-	_	-	_	-	19,361
Liabilities under unmatured							
import bills	_	803	356	-	_	-	1,159
•							,

^{*} Under liquidity risk management policy, non-accrual loans such as certain restructured loans and NPLs are reported in the no specific maturity bucket.

37.5 Estimated Fair Value of Financial Instruments

The fair values of financial instruments have been estimated by the Bank and its subsidiaries using available market information and appropriate valuation methodologies.

As at 31 December 2007 and 2006, there are no material differences between the Bank and its subsidiaries' book value of financial instruments and their fair value, except that the fair value of off-balance sheet financial instruments as follows:

(Unit : Million Baht)
CONSOLIDATED AND SEPARATE
FINANCIAL STATEMENTS

	As at 31 Dece	ember 2007	As at 31 December 200		
	Notional value	Fair value*	Notional value	Fair value*	
Foreign exchange contracts	101,792	338	50,609	172	
Interest rate swap contracts	47,865	78	36,208	50	
Cross currency interest rate swap contracts	7,057	185	3,977	57	
Foreign exchange options	264	-	144	-	
Equity - linked options	3,270	4	2,018	-	

^{*} Fair value represents gain (loss) from mark to market as at the balance sheets date

37.6 Methods and assumptions in estimating fair value of financial instruments

The following methods and assumptions were used by the Bank and its subsidiaries in estimating fair value of financial instruments as disclosed herein.

37.6.1 Cash and interbank and money market items

The carrying amounts of cash and interbank and money market items which have remaining maturities of less than 1 year or bear floating rates of interest approximate their fair value. Fair value for fixed rate instruments with remaining maturities greater than 1 year is estimated by using a discounted cash flow calculation applying average interest rates currently being offered on similar instruments.

37.6.2 Securities purchased under resale agreements

The carrying amount of securities purchased under resale agreements is deemed to be the fair value.

37.6.3 Investments

Fair value for securities is based on quoted market prices, where available. If quoted market prices are not available, fair value is based on quoted market prices of comparable instruments after adjusting for risk involved or the net asset values of such securities.

37.6.4 Loans

For floating-rate loans that reprice frequently and have no significant change in credit risk, fair value is based on carrying values. The fair value of fixed rate loans that reprice within 1 year from the balance sheet date is based on the carrying value at the balance sheet date. Fair value for other fixed interest rate loans is estimated using discounted cash flow analysis and using average interest rates currently being offered for loans with similar terms to borrowers of similar credit quality except in case of immaterial, carrying value will be used.

Fair value of hire-purchase and financial lease receivables is estimated by using discounted cash flow analysis and using interest rates currently being offered with average remaining years to maturity.

37.6.5 Accrued interest receivable

Fair value of accrued interest receivable is based on carrying values.

37.6.6 Deposit liabilities

The fair value of deposits which is payable on demand by the depositor, is equal to the carrying value of such deposits. The fair value of floating-rate, certificates of deposit (CDs) and fixed rate deposits repricable within 1 year approximate their carrying value at the reporting date. Fair value for other fixed rate deposits is estimated using a discounted cash flow calculation that applies the current average deposit rates of the four major commercial banks to a schedule of aggregate expected monthly maturities on time deposits except in case of immaterial, carrying value will be used.

37.6.7 Interbank and money market items (liabilities)

The carrying amount of interbank and money market items which have remaining maturities of less than 1 year and/or bear floating rates of interest approximates their fair value at the reporting date. Fair value for fixed rate instruments with remaining maturities greater than 1 year is estimated by using a discounted cash flow calculation applying average interest rates currently being offered on similar instruments.

37.6.8 Securities sold under repurchase agreements

The carrying value of securities sold under repurchase agreements approximates fair value.

37.6.9 Borrowings

The fair value of borrowings with remaining maturities less than 1 year approximates their carrying value at the reporting date. Fair value of borrowings with remaining maturities greater than 1 year is estimated using discounted cash flow analysis based on the average current borrowing rates for similar types of borrowing arrangements.

37.6.10 Fair value of off-balance sheet financial instruments

Commitments to aval, guarantee, and letters of credit

These financial instruments are generally not intended to be sold or traded such that estimated fair values are not readily ascertainable. Fair value of these items were not calculated for the following reasons:

- (i) very few of the commitments extending beyond 1 year would commit the Bank to a predetermined rate of interest:
- (ii) the fees attaching to these commitments are the same as those currently charged to enter into similar arrangements; and
- (iii) the quantum of fees collected under these arrangements, upon which fair value would be determined, is not material.

Other off-balance sheet financial instruments

The fair values of foreign exchange contracts were obtained from quoted market prices of similar foreign exchange contracts. For the other derivative contracts, the fair value is estimated using discounted cash flow.

38. RECLASSIFICATION

In addition to the changes in accounting policies as mentioned in note 5.2 to the financial statements, which affect the previously reported net income and shareholders' equity, certain amounts in the balance sheet as at 31 December 2006, and income statements for the year ended 31 December 2006 have been reclassified to conform to the current year classification.

39. APPROVAL OF FINANCIAL STATEMENTS

These financial statements were authorised for issue by the Bank's Board of Directors on 5 March 2008.

OTHER INFORMATION

1. Companies in which United Overseas Bank (Thai) holds 10% or more of the number of paid up shares

1.1 UOB Asset Management (Thai) Company Limited

Business : Provides asset management for funds, including mutual funds (equity and fixed income)

and provident funds

Location : 5th Fl. Bangkok City Tower Building,

179/6-10 South Sathon Road, Thungmahamek, Sathon, Bangkok 10120

Telephone : 0-2679-5577 Facsimile : 0-2679-5431

Paid-up Capital : THB 100,000,000 (10,000,000 ordinary shares)

UOB Thai's Holding : 99.99%

1.2 UOB Leasing (Thai) Company Limited

Business : Provides leasing and factoring services

Location : 29th Fl. Room No.2902C, 2903-2904 United Center Building,

323 Silom Road, Bangrak, Bangkok 10500

Telephone : 0-2266-7290-9 Facsimile : 0-2266-7300

Paid-up Capital : THB 320,000,000 (32,000,000 ordinary shares)

UOB Thai's Holding : 99.99%

1.3 AXA Insurance Public Company Limited

Business : Non-life insurance company
Location : 23rd Fl. Lumpini Tower Building,

1168/67 Rama IV Road, Thungmahamek, Sathon, Bangkok 10120

Telephone : 0-2285-6385 Facsimile : 0-2285-6383

Paid-up Capital : THB 352,642,100 (3,526,421 ordinary shares)

UOB Thai's Holding : 22.06%

1.4 UOB Bullion & Futures (Thai) Company Limited

Business : Trading in futures contracts

Location : 191 South Sathon Road, Bangkok 10120

Telephone : 0-2213-2611 Facsimile : 0-2213-2614

Paid-up Capital : THB 125,000,000 (1,250,000 ordinary shares)

UOB Thai's Holding : 75.00%

OTHER INFORMATION

1.5 UOB Radanasin Public Company Limited

Business : The Company registered the closure on November 20th, 2006.

Location : 690 Sukhumvit Road, Bangkok 10110

Telephone : 0-2620-2000 Facsimile : 0-2259-6088

Paid-up Capital : THB 12,846,648,210 (1,284,664,821 ordinary shares)

UOB Thai's Holding : 99.99%

2. Shares in United Overseas Bank (Thai)'s subsidiaries and associated companies held by directors

The Bank's directors do not have any shares in the Bank's subsidiaries and associated companies.

3. Details of Directors

Name	Period	Experience
1. Mr. Wee Cho Yaw	Jul 04 - Present	Chairman of the Board of Directors (Authorized Signatory), UOB Thai
	May 07 - Present	Chairman, United Overseas Bank Ltd., Singapore
	1974 - Apr 07	Chairman and CEO, United Overseas Bank Ltd., Singapore
2. Mr. Wee Ee Cheong	Jul 04 - Present	Deputy Chairman of the Board of Directors (Authorized Signatory), UOB Thai
	May 07 - Present	Deputy Chairman and CEO, United Overseas Bank Ltd., Singapore
	2000 - Apr 07	Deputy Chairman and President, United Overseas Bank Ltd.,
		Singapore
3. Mr. Chinnawat Bulsuk	Aug 06 - Present	Chairman of the Statutory Audit Committee, UOB Thai
	Aug 04 - Present	Independent Director, UOB Thai
	2003 - Present	Director & CEO, Thai Samut Asset Co., Ltd.
4. Mr. Suebtrakul Soonthornthum	Aug 04 - Present	Independent Director and Chairman of Nomination and Compensation Committee and Member of the Statutory Audit Committee, UOB Thai
	1992 - Present	Senior Executive Vice President, Loxley Public Company Limited
5. Dr. Pongsak Hoontrakul	Jun 05 - Present	Independent Director and Member of the Statutory Audit Committee, UOB Thai
	2004 - Present	Senior Research Fellow, Sasin of Chulalongkorn University

OTHER INFORMATION

Name	Period	Experience
6. Mr. Lee Chin Yong	Aug 04 - Present 2003 - Present	Director (Authorized Signatory), UOB Thai Senior Executive Vice President, United Overseas Bank Ltd., Singapore
7. Ms. Hwee Wai Cheng	Feb 06 - Present 2001 - Present	Director, UOB Thai Executive Vice President, United Overseas Bank Ltd., Singapore
8. Mr. Wong Kim Choong	Aug 04 - Present 2003 - 2004	 Director and President & CEO (Authorized Signatory), UOB Thai Deputy CEO, United Overseas Bank (Malaysia) Berhad
9. Mr. Chua Teng Hui	Jul 04 - Present 1999 - Jul 04	Director and Deputy President and Deputy CEO (Authorized Signatory), UOB Thai CEO, United Overseas Bank, Philippines
10. Mr. Lee Tse Tiong	Sep 05 - Present Oct 04 - Present	Director (Authorized Signatory), UOB Thai Senior Executive Vice President - Corporate Services, UOB Thai

4. Directors' remuneration

THB

	Board of Directors	Audit Committee	Nomination & Compensation Committee
1. Mr. Wee Cho Yaw	1,440,000	-	-
2. Mr. Wee Ee Cheong	1,080,000	-	90,000
3. Mr. Chinnawat Bulsuk	720,000	720,000	-
4. Mr. Suebtrakul Soonthornthum	720,000	360,000	360,000
5. Dr. Pongsak Hoontrakul	720,000	360,000	-
6. Mr. Lee Chin Yong	360,000	-	90,000
7. Ms. Hwee Wai Cheng	360,000	-	-
8. Mr. Wong Kim Choong	360,000	-	-
9. Mr. Chua Teng Hui	360,000	-	-
10. Mr. Lee Tse Tiong	360,000	-	-
Total	6,480,000	1,440,000	540,000

5. Auditor's remuneration

In 2007, the Bank and its subsidiaries paid a total of THB 9,000,000 audit fee to Ernst & Young Office Limited.

6. Related Party Transactions

Details of all related party transactions are disclosed in Note 32 in the Financial Statements.

RISK MANAGEMENT & BANK'S KEY RISK FACTORS

The management of risk is fundamental to the financial soundness and strength of the Bank. Risk management forms an essential element of the Bank's overall strategy. The risk management philosophy of the Bank is that all risks must be identified, measured, monitored and managed within a robust risk management framework, and that returns must commensurate with the risks taken.

The risk management corporate governance structure takes the form of overall responsibility by the Board of Directors in providing guidance regarding strategies and risk appetite for an integrated view of the Bank's risk exposures. The Corporate Risk Management Committee, a sub-committee with delegated authority from the Board, establishes policies and strategies covering all aspects of risk affecting the Bank, reviews the adequacy of risk policies and highlights new risks and exceptional risk events to the Audit Committee and the Board from time to time. Other internal committees established to directly oversee day-to-day risk related matters include Credit Committee, Credit Risk Committee and Asset and Liability Committee ("ALCO").

The Bank had set-up a centralized Risk Management Sector, which is independent of the business units as well as the support units, to perform the primary roles of implementing risk policies and procedures, monitoring to ensure compliance by the business and support units with these policies and procedures. Regular reporting on risk exposures compliance with risk policies & procedures are updated to the management and various risk related committees.

In 2007, key risk management polices and practices of the Bank were further aligned with those of UOB Group. In line with UOB Group's plan to adopt the more advanced approaches for Basel II compliance, the Bank has also embarked on a significant project to enhance and improve its risk management framework and related systems which would further strengthen overall risk management process of the bank.

The key types of risk closely monitored by the Bank include :-

• Credit Risk

Credit risk is defined as the potential loss arising from any failure by customers to fulfill their obligations, as and when they fall due. These obligations may arise from on-balance sheet or off balance sheet exposures such as direct lending, trade finance, receivables under derivative and foreign exchange contracts and other credit related activities.

Through the Credit Risk Committee and Corporate Risk Management Committee, the Bank establishes well-defined risk parameters for accepting credit risk, credit polices and procedures to ensure that a well diversified and high quality credit portfolio is maintained.

The Bank also has in place a rigorous process to regularly review, monitor and report credit exposures including risk concentrations, industry sector exposures, level of non-performing loans as well as adequacy of provisions.

The key operating units directly involved in managing credit risk include:-

(1) Credit Risk Management Division

This unit is primarily responsible for preparing and proposing credit risk policies and guidelines for consideration and approval by Board and / or its sub-committees. Other responsibilities include monitoring and reviewing credit risk exposures, performing analysis on credit portfolio performance for fine-tuning policies and risk acceptance criteria as well as preparing various credit risk related reports to management.

(2) Credit Approval Division

This unit's main responsibility is to provide independent analysis of the credit proposals submitted by the business units. Through the issuance of a separate credit advice to the approving authority, credit analysts under this unit address the degree of risks and concerns in each risk aspect of the borrower in order to evaluate whether the

RISK MANAGEMENT & BANK'S KEY RISK FACTORS

assessed risks lie within acceptable range of the Bank. The credit advice may also cover suggestion for the restructuring or adjustment of the credit facilities, collateral and other facility terms and conditions to best represent the risk profiles of the borrower.

(3) Credit Review Division

This unit is responsible for performing credit review to ensure that all credits accepted are in compliance with established policies, control procedures as well as to ensure all proper legal documentations are in place.

(4) Financial Restructuring and Recovery Division

This unit focuses on loan restructuring and recovery of the larger non-performing commercial loans with the aim of minimizing damages and losses to the Bank. Non-performing loans are transferred to this unit for intensive follow up and negotiation with the borrower from the early stages of loan default. Depending on the level of co-operation from the borrower, legal proceedings may be commenced against the borrower for loan repayment as well as collateral enforcement. All restructured loans continue to be closely monitored by this unit until they have demonstrated good payment record.

(5) Collections Division

This division monitors and follows up on all delinquent consumer loans as well as the small retail and SME loans. Through the collection system, details of delinquent accounts are auto-routed to the collectors for immediate actions the moment borrowers go into default. Debt restructuring and legal actions may also be employed in order to maximize recovery to the Bank.

(6) Litigation Department

The Litigation Department, a unit within the Collections Division, undertakes and oversees all legal actions and related activities of the Bank. Besides undertaking legal actions against defaulted borrowers on behalf of the Bank, this unit is also in charge of putting up a legal defence against all legal suits filed against the Bank.

Liquidity Risk

Liquidity risk is defined as the potential loss arising from the Bank's inability to meet its contractual obligations when due. Liquidity risk arises in the general funding of the Bank's activities and in the management of its assets. The Bank maintains sufficient liquidity to fund its day-to-day operations, meet customer deposit withdrawals, meet customers' demand for new loans and repay borrowings as they mature.

The management of liquidity risk is carried out throughout the year by a combination of cash flow management, maintenance of high quality liquid assets and other short term investments that can be readily converted to cash, diversification of the funding sources and proactive management of the core deposit base. Liquidity Contingency Funding Plan is drawn up to ensure that alternative funding sources are in place to minimize liquidity risk under any given liquidity crisis scenario.

The Asset and Liability Committee ("ALCO") formulates key strategies and policies on liquidity risk management, sets up control limits and reviews the Bank's asset liability structure on a regular basis. The Asset Liability Management Division under Treasury Management Group undertakes the day to day management of the Bank's liquidity cash flows while the Market & Liquidity Risk Management Division independently monitors and reports liquidity risk exposures to the ALCO on a regular basis.

Balance Sheet Risk

Balance sheet risk is defined as the potential change in earnings arising from the effect of movements in interest rates and foreign exchange rates on the structural banking book of the Bank that is not of a trading nature.

The ALCO establishes policies and strategies to manage and control the balance sheet interest rate risk exposure which may include adjusting lending and deposit rates and the structure and proportion of assets and liabilities. Exposure to currency risk is managed actively by setting limits for both overnight and intra-day position.

RISK MANAGEMENT & BANK'S KEY RISK FACTORS

The Market & Liquidity Risk Management Division monitors and reviews balance sheet interest rate risk exposures by analyzing the mismatches in interest rate re-pricing of the Bank's assets and liabilities and the potential earnings impact as a result of interest rate changes using analytical tools such as maturity/re-pricing schedules. Reports on asset and liability yield and balance sheet risk exposures are submitted to the ALCO on a regular basis.

Market Risk

Market risk is defined as the potential loss in market value of a given portfolio arising from changes in market prices, namely foreign exchange rates, interest rates, equity prices and option volatility rates. The Bank is exposed to market risk in its trading and investment portfolios as the value of its trading and investment positions are sensitive to changes in market prices and rates.

Market risk is managed by using a framework of market risk management policies and risk control procedures, as well as risk and loss limits. Risk and loss limits are proposed by the respective trading desks under Treasury Management Group, reviewed by the Market & Liquidity Risk Management Division and approved by the ALCO and the Board of Directors annually. The monitoring of market risk trading limits and the reporting of any limit excess and ratification are carried out independently by the Middle Office Division on a daily basis.

Market risk is measured using the Value-at-risk (VaR) methodologies on all major trading portfolios of the Bank. In addition, stress testing is also performed on the trading portfolios which serve to provide early warning of potential worst case losses so as to facilitate proactive management of these risks in the rapidly changing financial markets.

Operational Risk

Operational risk is defined as the potential loss arising from breakdown in the Bank's internal control or corporate governance that results in error, fraud, failure/delay to perform, or compromise of the Bank's interests by its employees. Other aspects of operational risk include major failure of information technology systems or events such as fire, flood or other disasters. Potential loss may be in the form of financial loss or other damages, for example, loss of public confidence that will impact the Bank's credibility and ability to transact, maintain liquidity and obtain new business.

The Bank manages operational risk through an internal framework of policies, control procedures and measures. This framework encompasses the identification of significant operational risk exposures and management controls, ongoing conduct of self assessment by business and support units as well as vigilant monitoring and reporting.

Included in the overall framework of operational risk is the disciplined product program process aimed at ensuring the risks associated with each new product/service are identified, analysed and managed before it is approved for launch. In addition, in line with the increasing need to outsource internal operations in order to achieve cost efficiency, an outsourcing policy has also been established to regulate the outsourcing of services to third parties.

To ensure continuity of business with timely recovery of critical functions in the event of a disaster or business disruption, a business continuity plan has been established for all critical business functions under the Bank's Business Continuity Management framework. The business continuity plan is subject to regular testing and exercise to ensure it is relevant, effective and operationally viable.

The Bank continues to emphasize on staff training, improvement and upgrade in systems, processes and procedures as part of overall operational risk management.

REPORT OF THE AUDIT COMMITTEE

The Audit Committee of United Overseas Bank (Thai) Pcl. comprises three independent directors:

Mr. Chinnawat Bulsuk, the Chairman, Mr. Suebtrakul Soonthornthum and Dr. Pongsak Hoontrakul as Committee members. All Committee members are non-executive directors and non-employees of the Bank.

In the year 2007, the Committee held five meetings to review the Bank's internal controls and discussed financial and operational audit issues with the internal auditors and the Bank's external auditors. Relevant management members were invited to attend the meetings to provide additional information and clarification of the internal control systems.

Major matters discussed at the meeting were as follows:

- Reviewed the major items of the financial reports and reviewed the reliability of those reports.
- Proposed the revised Audit Committee Charter for the Board of Directors' approval.
- Approved the revised Internal Audit Charter and IA Codes of Ethics.
- Approved and monitored the Internal Audit Year Plan.
- · Acknowledged major audit findings regarding the compliance with internal and external regulations.
- Acknowledged the quarterly audit reports and major findings.
- Reviewed the adequacy and effectiveness of the Bank's internal control systems by discussion with the senior management.
- Reviewed the reasonableness of the connected and related parties transactions.
- Reviewed and Proposed the Bank's external auditor and audit fees to the Board of Directors.

The Committee has continually reviewed and assessed the Bank's key risks, controls and monitoring system through the Bank's Internal Audit Sector and by discussion with external auditor and senior management. From the evaluation of the Bank's internal control system, it concluded that the Bank's internal controls in the area of financial reporting and risk management are adequate and reliable and that the Bank continues to improve the overall control framework within the Bank. In addition, the Internal Audit System is ISO9001: 2000 certified.

Mr. Chinnawat Bulsuk

Chairman of the Audit Committee

February 20, 2008

OPINION OF THE AUDIT COMMITTEE ON THE BANK'S INTERNAL CONTROL SYSTEM

The Board of Directors has reviewed the opinion and the Assessment Form on the Adequacy of Internal Control System

prepared by the Audit Committee during the Board of Directors' Meeting no. 561 held on March 5, 2007. Participants in

the meeting included the Audit Committee members comprising the three independent directors who are not

employees of the Bank.

The Audit Committee's opinion on the internal control system of the Bank and its subsidiaries was summarized from

the evaluation of the Bank's internal control system in five sections as follows:

Organization Control and Environment Measure

• Risk Management Measure

• Management Control Activities

• Information and Communication Measure

Monitoring

The Audit Committee is of the opinion that the Bank has in place an adequate internal control system. The Audit

Committee has been regularly notified of ongoing issues as they arise.

The external auditor of the Bank is Ms. Ratana Jala, certified public account of Ernst & Young Office Limited which examined the Financial Statements as at December 31, 2007. Ernst & Young has given the opinion in the Audit Report

that the financial statements as at December 31, 2007 present fairly, in all material respects, the financial position

of the Bank, the results of operations and cash flows for the years then ended in conformity with generally accepted accounting principles.

Mr. Chinnawat Bulsuk

Chairman of the Audit Committee

February 20, 2008

CORPORATE GOVERNANCE

United Overseas Bank (Thai) Public Company Limited, one of the subsidiaries of the United Overseas Bank Group of Singapore, is committed to maintain the highest standard of corporate governance. The Board of Directors believes that good corporate governance is fundamental to sustaining business growth, as well as to safeguard the rights and interests of all stakeholders, including shareholders, employees, business partners, customers, regulatory agencies and auditors.

The Bank established a "Code of Conduct" as a set of principles for all employees to adhere to. This code spells out the best practices that all employees should follow to uphold the principles of integrity and trust that our stakeholders placed on the bank. This code of conduct covers, among others, investment on securities, receiving and giving of gifts and entertainment, and preventing money laundering. All employees are required to adhere to this code.

The Bank's Board of Directors and other Bank committees also adhere to the Bank of Thailand's as well as the UOB Group's good governance practices to ensure the interests of all stakeholders are protected.

Control Systems and Internal Audit

The Board of Directors has recognized the importance of having efficient internal control systems, risk management, compliance and internal audit. To this end, the Bank has set up various committees to manage detailed day-to-day operational matters, and has a well-qualified Internal Audit team to audit all controls procedures that have been put in place.

The Internal Audit Division is an independent unit that reports directly to the Board of Directors through the Audit Committee, and is responsible for reviewing and assessing the Bank's internal audit system. The Bank's current audit methodologies are ISO9001: 2000 certified, and are in line with the United Overseas Bank Group's audit standards.

Directors Reporting

The Board of Directors is responsible for the consolidated financial statements of the Bank and its subsidiaries and for the financial information presented in this annual report. The aforementioned financial statements were prepared in accordance with generally accepted accounting standards of Thailand as well as using consistent policies, careful judgment and best estimates. Important information is adequately disclosed in the notes to financial statements.

The Board of Directors has provided and maintained an effective internal control system to ensure that accounting records are accurate, complete and adequate to protect the Bank's assets and uncover weaknesses in order to prevent operational risk or materially irregular operations.

MANAGEMENT STRUCTURE

Board of Directors

The Board of Directors consists of ten qualified directors, three of whom are independent directors. The Board meets at least once every three months and no fewer than half of the total number constitute a quorum for meetings.

The Board of Directors' duties are to set the Bank's policies and operational directions as well as to oversee management to ensure its efficient and effective compliance with the Bank's policies, relevant laws, objectives, articles of association, and the shareholders' resolutions.

The Board of Directors consists of:

1. Mr. Wee Cho Yaw	Chairman
2. Mr. Wee Ee Cheong	Deputy Chairman
3. Mr. Chinnawat Bulsuk	Independent Director
4. Mr. Suebtrakul Soonthornthum	Independent Director
5. Dr. Pongsak Hoontrakul	Independent Director
6. Mr. Lee Chin Yong	Director
7. Ms. Hwee Wai Cheng	Director
8. Mr. Wong Kim Choong	Director
9. Mr. Chua Teng Hui	Director
10. Mr. Lee Tse Tiong	Director

Executive Committee

The Executive Committee (EXCO) is empowered by the Board of Directors to manage the day-to-day operations of the Bank. The EXCO is also given the authority to set credit discretionary limits, approve or ratify approvals for credit applications and debt restructuring cases, and delegate to the Asset and Liability Committee (ALCO) the responsibility to manage and review the Bank's asset liability management. The EXCO also empowers the Bank's President and Chief Executive Officer to set up any necessary functional committees, makes changes to the members of these committees and determine the scope of duties and responsibilities of these committees. In addition, the EXCO is responsible for monitoring the progress of the Bank's business operations.

The Executive Committee consists of:

1. Mr. Wong Kim Choong	Chairman
2. Mr. Wee Ee Cheong	Vice Chairman
3. Mr. Lee Chin Yong	Member
4. Mr. Lee Tse Tiong	Member

Audit Committee

The Audit Committee is appointed by the Board of Directors. Its main responsibilities are to ensure that the Bank has an appropriate and efficient internal control, internal audit systems and operates the business in compliance with the regulations imposed by governing laws, as well as ensure that the process of the preparation and disclosure of information in the financial reports of the Bank is complete and correct. The Audit Committee is also responsible for the selection and nomination of the Bank's auditors, including determining the auditors' remuneration and considering the disclosure of information on related-party transactions or transactions where conflict of interest may occur, to ensure transparency and accuracy.

The Audit Committee consists of:

Mr. Chinnawat Bulsuk Chairman
 Mr. Suebtrakul Soonthornthum Member
 Dr. Pongsak Hoontrakul Member

Nomination and Compensation Committee

The Nomination and Compensation Committee is appointed by the Board of Directors. The Committee is responsible for setting up the policies and criteria for considering the remunerations of the Bank's Board members and senior management. The Committee also considers and makes recommendation on appropriate persons for designated senior positions, and the compensation package of these senior appointments.

The Committee consists of:

1. Mr. Suebtrakul Soonthornthum	Chairman
2. Mr. Wee Ee Cheong	Member
3. Mr. Lee Chin Yong	Member

MANAGEMENT STRUCTURE

Corporate Risk Management Committee

The Committee is responsible for establishing policies and strategies covering all risks that may affect the reputation and the stability of the Bank. In this regard, the Committee will estimate, follow up, and monitor the risks of the Bank to maintain them at an appropriate level. The Committee also reviews the adequacy of these risk policies, risk management guidelines and the efficiency of the procedures to bring them in line with the determined policies, including regular reporting to Board of Directors. This Committee also works closely with the Audit Committee in addressing risk areas for improvement.

The Corporate Risk Management Committee consists of :		
1. President & CEO	Chairman	
2. Deputy President & Deputy CEO	Vice Chairman	
3. Head of Institutional Banking Group		
4. Head of Personal Financial Services G	oup	
5. Head of Corporate Services Group		
6. Head of Credit Approval Group		
7. Head of Global Markets Group		

- 8. Head of Risk Management Group
- 9. Head of Central Operations, Delivery Channels & Collections Group
- 10. Head of Internal Audit Sector
- 11. Head of Compliance, Secretariat & Legal Sector

In addition to these committees, the Board of Directors also has various working committees to manage the day-to-day operational matters. These committees consists appropriate management staff from various functions. These committees include the Management Committee, Assets and Liabilities Management Committee, Credit Committee, Financial Restructuring and Recovery Committee, Asset Valuation and Provisioning Committee, Valuation Committee, Basel II Steering Committee, Computer Committee, and Crisis Management Committee.

In 2007, the Bank's Board of Directors held 5 meetings, and the Audit Committee held 5 meetings. The attendance of each director is as follows:

Board of Directors' meeting	Meetings attended
1. Mr. Wee Cho Yaw	5/5
2. Mr. Wee Ee Cheong	4/5
3. Mr. Chinnawat Bulsuk	5/5
4. Mr. Suebtrakul Soonthornthum	4/5
5. Dr. Pongsak Hoontrakul	5/5
6. Mr. Lee Chin Yong	5/5
7. Ms. Hwee Wai Cheng	5/5
8. Mr. Wong Kim Choong	5/5
9. Mr. Chua Teng Hui	5/5
10. Mr. Lee Tse Tiong	5/5

Audit Committee's meeting	Meetings attended
1. Mr. Chinnawat Bulsuk	5/5
2. Mr. Suebtrakul Soonthornthum	5/5
3. Dr. Pongsak Hoontrakul	5/5

HEAD OFFICE

Sathon Head Office

(8.30 am-5.00 pm)

191 South Sathon Road, Sathon, Bangkok 10120 Telephone: 0-2343-3000 ext. 2682, 2684, 2686

Facsimile : 0-2287-2972

BANGKOK METROPOLITAN BRANCH OFFICES

All Seasons Place

3rd Floor M Thai Tower, All Seasons Place, 87 Wittayu Road, Pathumwan, Bangkok 10330

Telephone : 0-2257-0116-8 Facsimile : 0-2257-0149

Amarin Plaza

(Mon.-Fri. 8.30 am-5.00 pm) (Sat. 11.00 am-5.00 pm)

1st Floor Amarin Plaza, 500 Ploenchit Road,

Pathumwan, Bangkok 10500

Telephone: 0-2252-6292-3, 0-2251-8579, 0-2256-9045-6

Facsimile : 0-2252-7871

Anusavaree Chaisamoraphoom

911/1-3 Phaholyothin Road, Phaya Thai, Bangkok 10400 Telephone: 0-2271-0089, 0-2271-3447, 0-2271-2662,

0-2619-5916

Facsimile : 0-2271-0088

Asoke

1st Floor Ratchapark Building, 163 Sukhumvit 21 Road,

Wattana, Bangkok 10110

Telephone: 0-2258-3259, 0-2258-3261, 0-2258-3265,

0-2258-3268

Facsimile : 0-2258-9552

Bang Bon

72/65-68 Mu 6 Eakchai-Bangbon Road,

Bang Bon, Bangkok 10150

Telephone: 0-2898-0423-5, 0-2415-6984

Facsimile : 0-2898-0426

Bangbuathong

28/33-35 Mu 4 Bangkruay-Sainoi Road, Bangbuathong, Nontaburi 11110

Telephone : 0-2920-2451-5 Facsimile : 0-2920-2450

Bangkae

455/9-11 Petchkasem Road (Soi 51-53),

Bangkae, Bangkok 10160

Telephone: 0-2455-2091,0-2455-2095, 0-2455-2097

Facsimile : 0-2455-2108

Bang Kapi

(8.30 am-5.00 pm)

Mall Avenue Building, 3530 Ladphrao Road,

Bang Kapi, Bangkok 10240

Telephone: 0-2378-0973-4, 0-2375-0201, 0-2375-0203

Facsimile : 0-2378-0975

Bangmod

1/2 Mu 9 Rama II Road, Jomthong, Bangkok 10150

Telephone: 0-2867-0203-5 Facsimile: 0-2867-0914

Bangna K.M.2

21/235-236 Mu 12 Bang Na-Trad Road,

Bangna, Bangkok 10260

Telephone: 0-2396-1931, 0-2393-9825, 0-2399-0178-81

Facsimile : 0-2393-6147

Bangplee

(Mon.-Fri. 10.00 am-5.00 pm)

BIG C Center Bangplee, 89 Mu 9 Taeparak KM 13 Road,

Bangplee, Samutprakarn 10540

Telephone: 0-2752-4505, 0-2752-4507-9

Facsimile : 0-2752-4504

Bangrak

Jems Tower Building, 1249/19, 1249/50, 1249/59 Charoen Krung Road, Bangrak, Bangkok 10500

Telephone: 0-2237-5050-1, 0-2237-8577-8, 0-2234-5265,

0-2266-9896-7

Facsimile : 0-2266-9667

BTS On Nut (Sub Branch)

(everyday 9.30 am-8.00 pm)

BTS On Nut, Sukhumvit Road, Klongtoey, Bangkok 10110

Telephone: 0-2741-4206-7, 0-2741-4210

Facsimile : 0-2741-4208

Buntudthong

56/20, 56/59-62 Rama I Road, Pathumwan, Bangkok 10330

Telephone: 0-2214-1733, 0-2214-2067, 0-2214-2252,

0-2214-1292

Facsimile : 0-2215-4836

Central Pinklao

(everyday 10.00 am-7.00 pm)

Central Pinklao Department Store,

7/1 Baromratchonnanee Road, Bangkok-Noi, Bangkok 10700

Telephone: 0-2884-8030-2 Facsimile: 0-2884-8033

Chaengwatana

Na Nakorn Building, 99/349 Mu 2

Chaengwatana Road, Donmuang, Bangkok 10210

Telephone : 0-2576-1057-60, 0-2576-1490, 0-2576-1544-5

Facsimile : 0-2576-1533

City Complex

(Mon.-Fri. 8.30 am-5.00 pm)

(Sat. 11.00 am-5.00 pm)

City Complex Building, 831 Petchburi Road,

Rajathevee, Bangkok 10400

Telephone: 0-2255-0746, 0-2255-0749, 0-2653-8522,

0-2252-1211

Facsimile : 0-2255-0748

Dao Khanong

1057/9-10 Taksin Road, Thonburi, Bangkok 10600

Telephone: 0-2460-0157, 0-2460-0159, 0-2460-0243

Facsimile : 0-2460-0245

Department of Industrial Works

Department of Industrial Works Building,

75/6 Rama 6 Road, Rajathevee, Bangkok 10400

Telephone: 0-2640-9723-4, 0-2640-9727

Facsimile : 0-2640-9725

Hua Mark

1929/3-5 Ramkamhaeng Road, Bang Kapi, Bangkok 10240

Telephone: 0-2318-8561-4, 0-2718-4624, 0-2319-3062

Facsimile : 0-2318-0139

Imperial (Ladphrao 81)

Basement Floor, Imperial World Department Store,

2539 Ladphrao Road, Wang Thong Lang, Bangkok 10310

Telephone: 0-2934-8686-9, 0-2934-8691

Facsimile : 0-2934-8690

Klong Toey

Rama IV Department Store, 1472-1474 Rama IV Road,

Klongtoey, Bangkok 10110 Telephone: 0-2249-0886-7 Facsimile: 0-2249-4075

Ladphrao

1558 Ladphrao Road, Wang Thong Lang, Bangkok 10310

Telephone: 0-2514-2709, 0-2514-2964, 0-2539-5800,

0-2530-1120

Facsimile : 0-2539-2003

Lumphini (208 Building)

208 Building, Witthayu Road, Pathumwan, Bangkok 10330

Telephone: 0-2256-7071-5 Facsimile: 0-2256-7076

Major Phra Pra Daeng

(everyday 9.30 am-7.00 pm)

Major Phra Pra Daeng Building, 360/1-3 Mu 7 Suksawat Road, Rat Burana, Bangkok 10140

Telephone: 0-2818-1970-2 Facsimile: 0-2818-1973

Muang Thong Thani

339 Maungthongthani, Bondstreet Road,

Parkkred, Nonthaburi 11120 Telephone: 0-2503-4940-3 Facsimile: 0-2503-4914

Ngam Wong Wan

207/15 Mu 6 Ngam Wong Wan Road,

Luksi, Bangkok 10210

Telephone: 0-2591-7902, 0-2591-0770, 0-2591-0772

Facsimile : 0-2591-0771

Nong Khaem

77/207 Mu 2 Phetchkasem Road, Nong Khaem, Bangkok 10160 Telephone: 0-2420-7941-4 Facsimile: 0-2420-7940

Nonthaburi

32/16-19 Pracharat Road, Muang, Nonthaburi 11000

Telephone: 0-2525-1770-2, 0-2968-4592-4

Facsimile : 0-2526-2993

On Nut

1468, 1470 Mu 6 On Nut Road, Suanluang, Bangkok 10250

Telephone: 0-2332-3134-7 Facsimile: 0-2331-8519

On Nut 17

847-849 Sukhumvit 77 Road (Onnut Soi 17),

Suanluang, Bangkok 10250 Telephone : 0-2742-5071-5 Facsimile : 0-2742-5070

Pattanakarn

309/1-4 Pattanakarn Road, Praves, Bangkok 10250

Telephone: 0-2322-0439, 0-2322-0441-3

Facsimile : 0-2322-0438

Phaholyothin K.M.26

1/737 Mu 17 Soi Amporn, Phaholyothin KM 26,

Lam Luk Ka, Pathumthani 12150

Telephone: 0-2532-3645-50, 0-2532-3644

Facsimile : 0-2532-3641

Phaholyothin Soi 19

Rasa Tower Building, 555 Phaholyothin Road,

Chatuchak, Bangkok 10900 Telephone: 0-2937-0300-4 Facsimile: 0-2937-0305

Phahurad

(Mon.-Fri. 8.30 am-5.00 pm) (Sat. 11.00 am-5.00 pm)

The Old Siam Plaza, 2/30-33, 4/11-14 Burapa Road,

Phra Nakhon, Bangkok 10200

Telephone: 0-2222-0176-9, 0-2222-4113-4,

0-2223-1854-5, 0-2223-6233, 0-2221-7236

Facsimile : 0-2223-0708

Phetchakasem 35

(Mon.-Fri. 8.30 am-5.00 pm) (Sat.11.00 am-5.00 pm)

Future Park-Robinson Bangkae, 110 Mu 9

Phetchakasem 35 Road, Phasi Charoen, Bangkok 10160

Telephone: 0-2454-8690-5 Facsimile: 0-2454-8696

Phra Pinklao

30 Charansnidvongs Road, Bangplad, Bangkok 10700

Telephone: 0-2434-7110-3 Facsimile: 0-2434-7114

Pracha-U-Thit Soi 16

459/15-17 Prachauthit Road (Soi 16), Rat Burana,

Bangkok 10140

Telephone: 0-2428-0037, 0-2428-3653-5

Facsimile : 0-2427-1778

Rajchaprarop

(Mon.-Fri. 9.00 am-4.00 pm)

120/126 Rajchaprarop Road, Rajthevee, Bangkok 10400

Telephone: 0-2656-3071-2, 0-2656-3068

Facsimile : 0-2251-0404

Rajchawong

219/2 Rajchawongse Road, Sampandhawongse,

Bangkok 10100

Telephone: 0-2221-7515, 0-2622-7388-90

Facsimile : 0-2622-7392

Ramintra K.M.9

(Mon.-Fri. 8.30 am-5.00 pm)

(Sat.-Sun. 11.00 am-5.00 pm)

Fashion Island Department Store,

5/5-6 Mu 7 Ramintra Road, Kunayao, Bangkok 10230

Telephone: 0-2947-5307-9, 0-2947-5311

Facsimile : 0-2947-5310

Rangsit

(Mon.-Fri. 8.30 am-5.00 pm)

(Sat.-Sun. 11.00 am-5.00 pm)

Future Park Rangsit Building,

94 Mu 2 Tanya Buri, Pathumthani 12110

Telephone: 0-2958-0562-7 Facsimile: 0-2958-0568

Ratchada-Huay Khwang

167/8 Ratchadaphisek Road, Din Daeng, Bangkok 10320

Telephone: 0-2276-9408-11, 0-2276-9414

Facsimile : 0-2276-9413

Ratchada-Sathupradit

127/1 Nonsee Road, Yannawa, Bangkok 10120

Telephone: 0-2681-1111-5 Facsimile: 0-2681-1110

Ratchada-Thaphra

Hansawat Building, 299 Ratchdapisek Road,

Thonburi, Bangkok 10600 Telephone: 0-2476-9945-9 Facsimile: 0-2476-9944

Samrong

999/99 Mu 1 Sukhumvit Road,

Muang, Samutprakan 10270

Telephone: 0-2384-7656, 0-2384-4510, 0-2394-0422,

0-2394-0428

Facsimile : 0-2384-4352

Sam Yaek

601 Charoen Krung Road, Samphanthawongse,

Bangkok 10100

Telephone : 0-2222-5111-6 Facsimile : 0-2222-1354

Saphan Khao

325/168 Lukluang Road, Dusit, Bangkok 10300

Telephone: 0-2282-3665, 0-2282-3796, 0-2282-4374,

0-2282-3694-5

Facsimile : 0-2282-1914

Sathon 2

Bangkok City Tower Building,

179/3 South Sathon Road, Sathon, Bangkok 10120

Telephone: 0-2679-5700-2, 0-2679-5704

Facsimile : 0-2679-5703

Senanikom

126/19 Phaholyothin 32 Road (Soi Senanikom 1),

Chatuchak, Bangkok 10900

Telephone: 0-2561-3100-1, 0-2579-6248, 0-2561-1054

Facsimile : 0-2579-9088

Seri Center

(Mon.-Fri. 8.30 am-5.00 pm)

(Sat.-Sun. 11.00 am-5.00 pm)

Seri Center Building, 12/90 Mu 6 Srinakarin Road,

Praves, Bangkok 10260 Telephone: 0-2746-0816-8

Facsimile : 0-2746-0819

Siam Paragon

(everyday 10.00 am-7.00 pm)

Main Level Unit M14 Siam Paragon Shopping Center,

991 Rama 1 Road, Pathumwan, Bangkok 10330

Telephone : 0-2129-4570-2 Facsimile : 0-2129-4573

Siam Square

(Mon.-Fri. 8.30 am-5.00 pm)

(Sat. 11.00 am-5.00 pm)

410-410/1 Siam Square Soi 6, Rama 1 Road,

Pathumwan, Bangkok 10500

Telephone: 0-2251-3343, 0-2251-2145, 0-2251-2278,

0-2254-6800

Facsimile : 0-2251-2280

Silom 2

14 Silom Road, Bangrak, Bangkok 10500 Telephone: 0-2632-8801-3, 0-2632-8805

Facsimile : 0-2632-8804

Silom Complex

(8.30 am-5.00 pm)

Silom Complex Building, 191 Silom Road,

Bangrak, Bangkok 10500

Telephone: 0-2231-3139-40, 0-2231-3100-1

Facsimile : 0-2231-3137

Si Phraya

(8.30 am-5.00 pm)

295 Si Phraya Road, Bangrak, Bangkok 10500

Telephone: 0-2235-2884-7, 0-2236-6805

Facsimile : 0-2235-2882

Si Yeak Sriwara

573/139 Soi Ramkhamhaeng 39, Prachauthit Road,

Wang Thong Lang, Bangkok 10310

Telephone: 0-2934-7941-4 Facsimile: 0-2934-7945

Soi Chokechai 4

141/3-4 Soi Chokechai 4 (Ladphrao 53), Wang Thong Lang, Bangkok 10310

Telephone: 0-2539-6111-3 Facsimile: 0-2539-3500

Soi Sukhumvit 101/1

(8.30 am-5.00 pm)

339/101-102 Soi Sukhumvit 101/1,

Sukhumvit Road, Pra Khanong, Bangkok 10260

Telephone: 0-2361-6418-20, 0-2393-9952, 0-2399-4968

Facsimile : 0-2399-5132

Soi Yoo Dee

597/113-114 Trok Watchannai, Chan Road,

Bang Khoe Laem, Bangkok 10120

Telephone: 0-2292-1627-8, 0-2291-4904-5

Facsimile : 0-2291-4906

Songwad

1252-4 Songwad Road,

Samphanthawongse, Bangkok 10100

Telephone: 0-2225-6254-7, 0-2226-3606-7

Facsimile : 0-2225-6256

Srinakarin

395/5 Srinakarin Road, Muang, Samutprakarn 10270

Telephone: 0-2385-7312-5 Facsimile: 0-2385-7316

Sri Yan

468-468/1 Nakhon Chai Sri Road, Dusit, Bangkok 10300 Telephone: 0-2243-0914-5, 0-2241-3467, 0-2243-3725

Facsimile : 0-2241-3425

St. Louis 3

9/10 Trok Chan Saphan 3, Chan Road,

Sathon, Bangkok 10120

Telephone: 0-2212-7024, 0-2211-1407

Facsimile : 0-2211-0815

Sukhumvit 4

(8.30 am-5.00 pm)

142 Sukhumvit Road, Klongtoey, Bangkok 10110

Telephone: 0-2653-2178-9, 0-2253-5137, 0-2653-2218

Facsimile : 0-2653-2181

Sukhumvit 25

Ban Chang Glass House Building,

1 Soi Sukhumvit 25, Klongtoey, Bangkok 10110

Telephone: 0-2258-0270-1, 0-2260-6117-9,

0-2258-9330-2

Facsimile : 0-2258-4582

Sukhumvit 26

690 Sukhumvit Road, Klongtoey, Bangkok 10110

Telephone: 0-2620-3888-90 Facsimile: 0-2260-5312

Sukhumvit 83

2nd Floor Market Plus Building,

2149 Soi Sukhumvit 83, Pra Khanong, Bangkok 10260

Telephone: 0-2742-5812-5, 0-2742-5818

Facsimile : 0-2742-5816

Sukhumvit 101 (Piyarom Park)

(Mon.-Fri. 8.30 am-5.00 pm)

(Sat. 11.00 am-5.00 pm)

3079/25 Soi Piyabuttra, Sukhumvit Road,

Pra Khanong, Bangkok 10260

Telephone: 0-2730-5100-3, 0-2730-5105

Facsimile : 0-2730-5106

Suksawat

86/17-19 Suksawat Road, Rat Burana, Bangkok 10140

Telephone: 0-2468-4797, 0-2477-2411-2, 0-2477-2408

Facsimile : 0-2468-6028

Surawong

289 Surawongse Road, Bangrak, Bangkok 10500

Telephone: 0-2233-9730-5, 0-2234-9543, 0-2233-8686,

0-2233-6537

Facsimile : 0-2235-5208

Taksin

43,45,47 Taksin Road, Thon Buri, Bangkok 10600

Telephone: 0-2438-6429, 0-2438-0063, 0-2439-1864,

0-2437-2387

Facsimile : 0-2438-6426

Talard Si Mummuang

355/33-35 Mu 8 Phaholyothin Road, Lam Luk Ka, Pathum Thani 12130

Telephone: 0-2536-7850, 0-2536-7852, 0-2536-7854-6

Facsimile : 0-2536-7853

Thai Wah Tower

Thai Wah Tower 1 Building

21/63-66 South Sathon Road, Sathon, Bangkok 10120

Telephone : 0-2285-0092-4 Facsimile : 0-2285-0095

Thanon Asoke-Dindaeng

729 Asoke-Dindaeng Road, Dindaeng, Bangkok 10320

Telephone: 0-2248-6935-7 Facsimile: 0-2248-6933

Thanon Khaolarm

2214, 2216 Khaolarm Road,

Samphanthawongse, Bangkok 10100

Telephone: 0-2238-2540-2 Facsimile: 0-2238-2543

Thanon Krungthonburi

Sinsathorn Tower, 77/2 Krungthonburi Road,

Klongsarn, Bangkok 10600 Telephone: 0-2440-0345-9 Facsimile: 0-2440-0350

Thanon Phaholyothin 8

(8.30 am-5.00 pm)

G Floor Shinawatra Tower 1 Building,

414 Phaholyothin Road, Phayathai, Bangkok 10400

Telephone: 0-2616-9760-2, 0-2357-1690

Facsimile : 0-2357-1490

Thanon Phraram 6

Tipco Tower Building, 118/1 Rama 6 Road,

Phaya Thai, Bangkok 10400 Telephone: 0-2357-3460-3 Facsimile: 0-2357-3464

Thanon Phraram 9

Ground Floor Worrasombat Building,

100/1 Rama 9 Road, Huay Khwang, Bangkok 10310

Telephone: 0-2645-0683-5 Facsimile: 0-2645-0440

Thanon Pracha-U-Thit

147/1-4 Mu 8 Pracha-U-Thit Road,

Rat Burana, Bangkok 10140

Telephone: 0-2873-1457-60, 0-2873-1439

Facsimile : 0-2873-1440

Thanon Ramkhamhaeng 2

(8.30 am-5.00 pm)

143 Mu 8 Ramkhamhaeng 2 Road, Praves, Bangkok 10260

Telephone: 0-2397-6042, 0-2397-6045-6

Facsimile : 0-2397-6044

Thanon Ramkhamhaeng 81/1

2945/1 Ramkhamhaeng Road, Bangkapi, Bangkok 10240

Telephone : 0-2374-1374-7 Facsimile : 0-2732-2010

Thanon Sri Wara

314 Soi Ladphrao 94 (Panjamit), Sri Wara Road,

Wang Thong Lang, Bangkok 10310

Telephone: 0-2559-3600-5, 0-2935-6025-6

Facsimile : 0-2559-3606

Thanon Sukhaphiban 3

198/3 Ramkhamhaeng Road (Sukhaphiban 3),

Bangkapi, Bangkok 10240

Telephone: 0-2375-8725, 0-2375-8794, 0-2375-8799,

0-2377-9183

Facsimile : 0-2375-8795

Thanon Tiwanond

121/2 Mu 4 Tiwanon Road, Muang, Nonthaburi 11000 Telephone: 0-2968-8586-9, 0-2968-8584, 0-2527-4706

Facsimile : 0-2968-8583

Thanon Vorachak

94-96 Vorachak Road, Pom Prap Sattru Phai, Bangkok 10100 Telephone: 0-2221-5223, 0-2225-9086, 0-2225-9088

Facsimile : 0-2225-9087

Thanon Yaowaraj

(Mon.-Fri. 8.30 am-5.00 pm) (Sat.11.00 am-5.00 pm)

422, 424 Yaowaraj Road, Samphanthawongse, Bangkok 10100

Telephone: 0-2226-2930-1, 0-2226-5855

Facsimile : 0-2226-2933

Thonglor

283/15-17, 283/65, Soi Thonglor 13,

Sukhumvit 55 Road, Wattana, Bangkok 10250

Telephone : 0-2712-7150-5 Facsimile : 0-2712-7156

Tops Bangna

(everyday 9.30 am-8.00 pm) Central City Department Store,

1090 Mu 12 Bangna-Trad Road, Bangna, Bangkok 10260

Telephone : 0-2361-7851-3 Facsimile : 0-2361-7854

Tops Bangrak (Sub Branch)

(everyday 9.30 am-8.00 pm)

Robinson Bangrak Department Store,

1522 Charoen Krung Road, Bangrak, Bangkok 10500

Telephone: 0-2630-6482-3 Facsimile: 0-2630-6484

Tops Chidlom

(everyday 9.30 am-8.00 pm)

Central Chidlom Department Store,

22 Ploenchit Road, Pathumwan, Bangkok 10330

Telephone: 0-2254-7120-2 Facsimile: 0-2254-7123

Tops Rama 2

(everyday 9.30 am-8.00 pm)

Central Plaza Rama 2 Department Store,

128 Mu 6 Rama 2 Road, Bang Khun Thien, Bangkok 10150

Telephone : 0-2872-4710-4 Facsimile : 0-2872-4715

Tops Ramintra

(everyday 9.30 am-8.00 pm)

Central Ramintra Department Store,

109/9 Mu 3 Ramintra Road, Bangkhen, Bangkok 10220

Telephone : 0-2522-6646-8 Facsimile : 0-2522-6649

Tops Ratchadaphisek

(everyday 9.30 am-8.00 pm)

Robinson Ratchadaphisek Department Store,

139 Ratchadaphisek Road, Din Daeng, Bangkok 10310

Telephone: 0-2246-5058-9, 0-2246-5101

Facsimile : 0-2246-5578

Tops Thanon Witthayu

(everyday 9.30 am-8.00 pm)

231 2nd Floor CRC Tower Building,

87/2 Witthayu Road, Pathumwan, Bangkok 10330

Telephone : 0-2255-5392-4 Facsimile : 0-2255-5395

Union Mall Ladprao

(everyday 11.00 am-8.00 pm)

2nd Floor Union Mall Center, 54 Ladprao Road,

Jomphol, Chatuchak, Bangkok 10900

Telephone : 0-2937-1727-9 Facsimile : 0-2937-1730

Wiphawadi-Rangsit 9

T.S.T. Tower Building, 21 Wiphawadi-Rangsit Road,

Chatuchak, Bangkok 10900

Telephone: 0-2273-8120-1, 0-2273-8939-40

Facsimile : 0-2273-8122

UPCOUNTRY BRANCH OFFICE

CENTRAL AREA

Lop Buri

21/11-12 Mu 1 Phaholyothin Road, Muang, Lop Buri 15000

Telephone: 0-3641-4248-9 Facsimile: 0-3641-4251

Nakhon Pathom

(8.30 am-5.00 pm)

63-65 Rajvithi Road, Muang, Nakhon Pathom 73000

Telephone: 0-3425-1184-6, 0-3425-1178

Facsimile : 0-3425-1187

Phra Nakhon Si Ayutthaya

255 Mu 5 Rojana Road, Phra Nakhon Si Ayutthaya,

Phra Nakhon Si Ayutthaya 13000

Telephone: 0-3524-6116, 0-3524-6030, 0-3522-9049

Facsimile : 0-3524-1546

Phrapathomjedee

45-47 Saiphra Road, Phrapathomjedee,

Muang, Nakornpathom 73000

Telephone: 0-3427-2353-4, 0-3421-9236-7

Facsimile : 0-3425-7504

Sam Chuk

225/2 Mu 2 Sam Chuk, Suphan Buri 72130

Telephone: 0-3557-1055, 0-3557-1980, 0-3557-1990

Facsimile : 0-3557-1044

Samut Sakhon

927/403 Sethakit 1 Road, Muang, Samut Sakhon 74000

Telephone: 0-3442-7139, 0-3481-0516, 0-3481-0275

Facsimile : 0-3481-0513

Samut Songkhram

125/104 Tang Kao Muang Road, Muang, Samut Songkhram 75000

Telephone: 0-3471-8111, 0-3471-8222, 0-3471-8626

Facsimile : 0-3471-8627

Saraburi

427 Phaholyothin Road, Muang, Saraburi 18000 Telephone: 0-3621-2137-8, 0-3631-2055-6

Facsimile : 0-3622-1636

WESTERN AREA

Damnoen Saduak

234 Mu 8 Bangpare-Samut Songkhram Road, Damnoen Saduak, Ratchaburi 70130

Telephone: 0-3225-4444, 0-3225-4930, 0-3225-4332,

0-3224-1333

Facsimile : 0-3225-4913

Kanchanaburi

River Khwae Hotel, 284/15-16 Sangchutoe Road,

Muang, Kanchanaburi 71000 Telephone: 0-3452-1621-3 Facsimile: 0-3452-1624

Phetchaburi

28 Panich Charoen Road, Muang, Phetchaburi 76000

Telephone: 0-3241-5883-4, 0-3242-5959, 0-3242-5169

Facsimile : 0-3242-8517

Ratchaburi

(8.30 am-5.00 pm)

111 Kathatorn Road, Tumbol Na Muang,

Muang, Ratchaburi 70000 Telephone: 0-3231-0321-3 Facsimile: 0-3231-0324

EASTERN AREA

Baan Bung

403 Chon Buri- Baan Bung Road, Baan Bung, Chon Buri 20170

Telephone: 0-3844-3628, 0-3844-3072, 0-3875-0979-80,

0-3875-1118-9

Facsimile : 0-3844-3039

Baan Chang

51/12 Mu 5 Sukhumvit Road, Baan Chang, Rayong 21130

Telephone: 0-3860-3120-3 Facsimile: 0-3860-3119

Bang Lamung

90/27 Mu 5 Pattaya-Naglue Road, Bang Lamung, Chon Buri 20150

Telephone: 0-3842-8418, 0-3842-9333, 0-3842-7748-9,

0-3842-0273

Facsimile : 0-3842-3332

Bang Pakong

139 Mu 9 Bang Pakong, Chachoengsao 24130 Telephone : 0-3853-1297-8, 0-3853-2882

Facsimile : 0-3853-2086

Chachoengsao

94/3 Chumphon Road, Muang, Chachoengsao 24000

Telephone: 0-3851-1621-2, 0-3881-8149, 0-3851-4627-8

Facsimile : 0-3851-1623

Chanthaburi

82/9 Thachalab Road, Muang, Chanthaburi 22000

Telephone: 0-3931-2822, 0-3934-6616, 0-3934-6434-5

Facsimile : 0-3932-1201

Chon Buri

804 Kor. Chetchamnong Road, Muang, Chon Buri 20000

Telephone: 0-3827-3601-6 Facsimile: 0-3827-3607

Chon Buri 2

116/110 Mu 3 Sukhumvit Road, Muang, Chon Buri 20000

Telephone: 0-3879-7457-9, 0-3879-7462

Facsimile : 0-3879-7461

Eastern Seaboard

24/1 Mu 4 Thanon Hemaraj Avenue,

Pluak Daeng, Rayong 21140

Telephone: 0-3895-5284-6, 0-3895-5288

Facsimile : 0-3895-5287

Pattaya

(8.30 am-5.00 pm)

325/115-116 Mu 10 Pattaya Sai 2 Road,

Bang Lamung, Chon Buri 20260

Telephone: 0-3842-9464, 0-3871-0414, 0-3841-0027

Facsimile : 0-3842-9400

Rayong

144/39-41 Sukhumvit Road, Muang, Rayong 21000

Telephone: 0-3861-4730-3, 0-3861-4735-6

Facsimile : 0-3861-4734

Sriracha

135/19 Sukhumvit Road, Sriracha, Chon Buri 20110

Telephone: 0-3832-4500-2, 0-3832-4504

Facsimile : 0-3832-4503

Tops Sriracha

(everyday 9.30 am-8.00 pm)

Robinson Sriracha Department Store,

90/1 Sukhumvit Road, Sriracha, Chon Buri 20110

Telephone: 0-3832-8458, 0-3832-8459-60

Facsimile : 0-3832-8461

NORTHERN AREA

Chiang Mai

149-149/1-3 Chang-Klarn Road, Muang, Chiang Mai 50100

Telephone: 0-5327-0029-30, 0-5328-2903, 0-5382-1080-1

Facsimile : 0-5328-2015

Chiang Mai - Huaykaew

137 Huaykaew Road, Muang, Chiang Mai 50200

Telephone: 0-5321-1091-4

Facsimile : 0-5321-1095

Chiang Rai

643/5 Mu 3 Uttrakit Road, Muang, Chiang Rai 57000

Telephone: 0-5371-6786, 0-5371-1414, 0-5371-6557,

0-5371-6777

Facsimile : 0-5371-5429

Lampang

255 Boonwat Road, Muang, Lampang 52000

Telephone: 0-5421-8383, 0-5422-7383, 0-5421-8454,

0-5421-8373

Facsimile : 0-5422-7637

Nakhon Sawan

532-534 Kosi Road, Muang, Nakhon Sawan 60000

Telephone: 0-5621-4109, 0-5621-4690, 0-5621-4709,

0-5631-4234-5

Facsimile : 0-5621-3224

Pa Sang

232 Mu 1 Lamphun-Pa Sang Road,

Pa Sang, Lamphun 51120

Telephone: 0-5352-0282, 0-5352-0337

Facsimile : 0-5352-0283

Phitsanulok

112/39-41 Akartodsrod Road, Muang, Phitsanulok 65000

Telephone: 0-5522-5153-5

Facsimile : 0-5522-5156

Thanon Highway-Chiang Mai

1/99 Chiang Mai-Lampang Road,

Muang, Chiang Mai 50000

Telephone: 0-5330-4701-4, 0-5330-4706

Facsimile : 0-5330-4705

Tops Airport

(everyday 9.30 am-8.00 pm)

Tops Market Place Airport Chiang Mai,

Robinson Department Store Chiang Mai,

2 Mahidol Road, Muang, Chiang Mai 50100

Telephone: 0-5390-4567-9

Facsimile : 0-5390-4570

NORTH EAST AREA

Khon Kaen

34, 34/1-2 Namuang Road, Muang, Khon Kaen 40000

Telephone: 0-4323-7620-1, 0-4333-4577, 0-4323-7609

Facsimile : 0-4323-7435

Nakhon Ratchasima

2-4 Choompol Road, Muang, Nakhon Ratchasima 30000

Telephone : 0-4426-8873-7 Facsimile : 0-4425-5476

Nakhon Ratchasima 2

545 Friendship Highway, Muang, Nakhon Ratchasima 30000 Telephone: 0-4426-3487-91 Facsimile: 0-4426-3493

Roiet

427-429 Phadungpanich Road, Muang, Roiet 45000

Telephone : 0-4351-5850-2 Facsimile : 0-4351-5854

Sakon Nakhon

1748/4 Sukkasame Road, Muang, Sakon Nakhon 47000

Telephone: 0-4271-6350, 0-4271-6303

Facsimile : 0-4271-6728

Surin

79,81,83 Chitbumrung Road, Muang, Surin 32000

Telephone: 0-4453-8384, 0-4451-1848

Facsimile : 0-4451-1081

Ubon Ratchathani

177 Ubparat Road, Muang, Ubon Ratchathani 34000

Telephone: 0-4524-3830-1, 0-4524-4270-1

Facsimile : 0-4524-3832

Udon Thani

(8.30 am-5.00 pm)

359 Phosri Road, Muang, Udon Thani 41000

Telephone: 0-4222-1333, 0-4222-3613, 0-4234-3425,

0-4224-9590

Facsimile : 0-4224-4062

Khon Kaen - Thanon Mittraparb

81/1 Mittraparb Road, Muang, Khon Kaen 40000

Telephone: 0-4324-1613, 0-4324-1686

Facsimile : 0-4323-8435

SOUTHERN AREA

Central Festival Phuket

(everyday 11.00 am-8.00 pm)

Central Festival Phuket Department Store,

74-75 Mu 5 Tumbol Vichit, Muang, Phuket 83000

Telephone: 0-7621-0492, 0-7621-0526, 0-7621-0534,

0-7621-0575

Facsimile : 0-7621-0596

Hat Pa Tong

159, 161, 163 Rat-U-Thit 200 years Road,

Krathu, Phuket 83150

Telephone: 0-7634-0489, 0-7634-0142-3

Facsimile : 0-7634-1169

Hat Yai

164 Nipat-utit 1 Road, Hat Yai, Songkhla 90110

Telephone: 0-7424-3032, 0-7424-5033, 0-7424-3810

Facsimile : 0-7423-5606

Nakhon Sri Thammarat

1719-1721 Rajdamnern Road,

Muang, Nakhon Sri Thammarat 80000 Telephone: 0-7535-6112, 0-7535-6860-1

Facsimile : 0-7531-1691

Pak Phanang

415/1 Chainam Road, Pak Phanang,

Nakhon Sri Thammarat 80140

Telephone: 0-7551-7324, 0-7551-7064, 0-7533-3886

Facsimile : 0-7551-7248

Phuket

206 Phuket Road, Muang, Phuket 83000

Telephone: 0-7621-1566, 0-7621-1577, 0-7621-4901-2,

0-7621-0970-1

Facsimile : 0-7621-4903

Surat Thani

191/1-3 Chonkasem Road, Muang, Surat Thani 84000

Telephone: 0-7728-6292-7 Facsimile: 0-7728-6298

Tops Hat Yai Thanon Sanehanusorn

(everyday 9.30 am-8.00 pm)

Central Hat Yai Department Store,

1 Sanehanusorn Road, Hat Yai, Songkhla 90110

Telephone : 0-7422-5441-3 Facsimile : 0-7422-5444

Trang

Tammarin Thana Hotel, 69/8 Huay Yod Road,

Muang, Trang 92000

Telephone: 0-7521-7782-4 Facsimile: 0-7521-7785

Yala

(8.30 am-3.00 pm)

8-12 Pipitpakdi Road, Muang, Yala 95000 Telephone: 0-7321-2218, 0-7321-2414

Facsimile : 0-7321-3764

INTERNATIONAL BRANCH

Cayman Islands

Scotiabank Building, Cardinal Avenue,

George Town, Cayman Islands

Contact address : 191 South Sathon Road,

Sathon, Bangkok 10120,

Thailand

Telex : 84351 BKASIA TH

S.W.I.F.T. : BKASTHBK

Telephone : 0-2343-3371, 0-2343-3362

Facsimile : 0-2285-1414

Distribution Channels

Branches : 153
ATM : 351
Foreign Exchange Kiosks : 22

UOB Phone Banking : 0-2285-1555 Website : www.uob.co.th

COMPANY INFORMATION

Name United Overseas Bank (Thai) Public Company Limited

Public Company Registration Number 0107535000176
Nature of Business Commercial Bank

Registration Address 191 South Sathon Road, Sathon, Bangkok 10120

 Telephone
 66-2343-3000

 Facsimile
 66-2287-2973-4

 Telex
 84351 BKASIA TH

S.W.I.F.T. BKASTHBK Website www.uob.co.th

Auditor

Mr. Narong Puntawong Certified Public Accountant (Thailand) No.3315 and/or Miss Rungnapa Lertsuwankul Certified Public Accountant (Thailand) No.3516 and/or

Miss Ratana Jala Certified Public Accountant (Thailand) No.3734

Ernst & Young Office Limited 33rd Fl. Lake Rajada Office Complex 193/136-137, Rajadapisek Road, Klong Toey, Bangkok 10110 G.P.O. Box 1047 Bangkok 10501

Telephone: 66-2264-0777, 66-2266-9190 Facsimile: 66-2264-0789-90, 66-2661-9192

Registrar

United Overseas Bank (Thai) Public Company Limited 191 South Sathon Road, Sathon, Bangkok 10120

Telephone: 66-2343-4951-2 Facsimile: 66-2286-5841

COMPANY INFORMATION

Credit Ratings

Summary

	Long-term	Short-term	Outlook
Moody's Investors Service	Baa1	Prime-2	Stable
Fitch Ratings	A-	F2	Stable
- National Ratings	AA+(tha)	F1+(tha)	Stable
Standard & Poor's	BBB+	A2	Stable

Moody's Investors Service

Bank deposits	- Long-term	Baa1
	- Short-term	Prime-2
Financial strength (BFSR)		D
Outlook		Stable

Fitch Ratings

Foreign currency	- Long-term	A-
	- Short-term	F2
Individual		C/D
Support		1
Outlook		Stable
National Ratings		
Senior debt	- Long-term	AA+(tha)
	- Short-term	F1+(tha)
Outlook		Stable

Standard & Poor's

Counterparty	- Long-term	BBB+
	- Short-term	A2
Outlook		Stable

HEAD OFFICE

191 South Sathon Road, Sathon, Bangkok 10120, Thailand

 Telephone
 :
 66-2343-3000

 Facsimile
 :
 66-2287-2973-4

 Website
 :
 www.uob.co.th