

UOB (Thai) Annual Report 2017



I Thought, We Can Stay Strong Like Stones Chok Yue Zan



Contents

- 02 Company Profile
- 03 Financial Highlights
- 04 Chairman's Statement
- 06 Board of Directors
- 06 Senior Management Team
- 07 Organisation Structure
- 08 Management Discussion and Analysis 2017
- 14 Independent Auditor's Report
- 16 Financial Statements and
- Notes to Financial Statements 100 Other Information
- 109 Risk Management
- 119 Report of the Audit Committee
- 121 Opinion of the Audit Committee
- on the Bank's Internal Control System 122 Report of the Nomination and
- Compensation Committee
- 123 Corporate Governance
- 126 Branch Network
- 134 Company Information



I Thought, We Can Stay Strong Like Stones

by Chok Yue Zan Mixed media 120 x 180 cm

Mr Chok Yue Zan's *I Thought, We Can Stay Strong Like Stones* is the design inspiration for this Annual Report. Mr Chok reinterprets his family's portrait to show the depth, strength and unity of familial ties. It received the 2017 UOB Painting of the Year (Malaysia) award. He is also the recipient of the 2018 UOB-Fukuoka Asian Art Museum residency programme.

The rocks carved in the shape of the people closest to the artist symbolise the importance of nurturing trusted and deep relationships that last. Standing resilient amid swaying foliage, cloudy skies and rolling waters, the rocks reinforce the need for a firm foundation and fortitude to weather change and volatility. These reflect UOB's distinctive and disciplined approach to banking.

Creating sustainable value for our stakeholders and the communities in which we operate is also expressed through UOB's support of art. The UOB Painting of the Year Competition, in its 36th year in 2017, is the Bank's flagship art programme held across four Southeast Asian countries.

Company Profile

United Overseas Bank (Thai) Public Company Limited (UOB (Thai)) is a fully-licensed commercial bank. With its network of 154 branches and 363 ATMs (as of 31 December 2017), UOB (Thai) offers consumer and corporate customers a comprehensive suite of quality products and services to meet their financial objectives and needs. To complement its commercial banking business, UOB (Thai) has a subsidiary providing debt collection services.

UOB (Thai) is rated among the top banks in Thailand by Moody's Investors Service and Fitch Ratings:

Moody's Investors Service:

International Ratings	
Long-Term	Baal
Short-Term	P-2

Fitch Ratings:

A-
F2
bb+
1
AAA(tha) F1+(tha)

UOB (Thai) is 99.66 per cent owned by Singapore-based United Overseas Bank Limited (UOB), which has a global network of more than 500 offices in Asia Pacific, Europe and North America.

A regional bank rooted in Thailand, UOB (Thai) provides customers with financial expertise and connectivity across Asia. It offers innovative financial solutions, quality products and excellent service through understanding and identifying the needs of its customers.

Financial Highlights

		Consolidated Financial Statements	
	2017	2016	
Financial Position (Million Baht)			
Assets	516,928	451,611	
Loans	350,593	318,706	
Allowance for doubtful accounts	9,997	9,442	
Deposits	370,168	, 323,859	
Liabilities	464,982	403,175	
Shareholders' equity	51,946	48,435	
Capital funds	61,446	52,331	
Earnings Performance (Million Baht)			
Net interest income	13,595	12,783	
Non-interest income	4,617	4,252	
Net profit before tax	4,402	4,387	
Net profit after tax	3,526	3,605	
Ratios (%)			
Net interest income to average assets	2.81	2.89	
Return on average assets	0.73	0.81	
Return on average equity	7.03	7.71	
Earnings per share - basic (Baht)	1.42	1.45	
NPLs (gross) to total loans	2.48	2.57	
Book value per share (Baht)	20.90	19.49	
Capital adequacy ratio	20.14	18.27	

Chairman's Statement



Our values of honour, enterprise, unity, and commitment, which have guided us since the organisation was founded, are embedded in our mentoring and training programmes for our more than 4,000 colleagues across Thailand.

2017 Review

The passing of King Bhumibol Adulyadej on 13 October 2016 plunged the nation into profound grief as the government declared one year of mourning.

King Bhumibol Adulyadej was the longest-reigning Thai Monarch. Throughout his reign from 1946 to 2016, His Majesty had lived and worked tirelessly, devoting his time to the well-being and welfare of the people of Thailand regardless of their ethnicity or religion. Under his leadership, Thailand was transformed into an upper-middle income country with significant progress made on many fronts. This was why he earned universal love and respect from his people. Their devotion was in full force on the evening of 26 October, when nearly a million Thais occupied every space on the route to the royal crematorium to bid their last farewell to their beloved King.

We at UOB feel very much a part of the Thai community and honour the memory of His Majesty the late King Bhumibol Adulyadej. His Majesty King Maha Vajiralongkorn Bodindradebayavarangkun, the son of the late King will uphold his legacy. Long live His Majesty King Maha Vajiralongkorn Bodindradebayavarangkun.

Amidst this change the Thai economy remained resilient in the face of domestic challenges and global volatility. The Gross Domestic Product (GDP) for the full year of 2017 expanded by 3.9 per cent, improving from 3.3 per cent in 2016. Export value grew by 9.9 per cent, while private consumption and total investment increased by 3.2 per cent and 0.9 per cent respectively.

Our Bank Performance

With the signs of pick up in the global economy, UOB (Thai) continued to deliver satisfactory performance. The Bank achieved net profit after tax of Baht 3.5 billion, compared with Baht 3.6 billion in 2016. Total income was at Baht 18.2 billion, contributed by loan growth. Total loans were at Baht 350.6 billion, an increase of 10.0 per cent (Baht 31.9 billion), primarily from an increase in housing loans, while the total deposits base was at Baht 370.2 billion, an increase of 46.3 billion from Baht 323.9 billion in 2016. The non-performing loans ratio was down to 2.5 per cent compared with 2.6 per cent in 2016, which was already lower than the industry average. We achieved healthy year-on-year growth as a result of our disciplined approach to maintaining a strong balance sheet.

Corporate Developments

For nearly two decades, UOB (Thai) has been committed to growing a sustainable business that supports our colleagues, customers, communities and economies in Thailand. The impact of our commitment to putting the interest of our customers in sharp focus was recognised by The Asian Banker when UOB (Thai) was named Best Foreign Retail Bank in Thailand for the third consecutive year and the Wealth Management of the Year in Thailand for the second straight year. These accolades reaffirm our value proposition in which we anticipate and serve the needs of Thai consumers at different stages of their lives through expanding the depth and range of our card products, housing loans and wealth management services.



To maintain our reputation, we ensure that our people are equipped with the right skills and mindsets to serve in the best interests of our customers and in a manner that is distinctive to our Bank. Our values of honour, enterprise, unity, and commitment, which have guided us since the organisation was founded, are embedded in our mentoring and training programmes for our more than 4,000 colleagues across Thailand.

Throughout 2017, we continued to support our Small-and Mediumsized Enterprises (SME) customers in their expansion overseas. Our Foreign Direct Investment Advisory Unit worked closely with strategic partners across the Bank's Southeast Asian Network to help Thai SMEs seize business opportunities arising from the region's growing consumer base and multilateral economic initiatives.

2018 Outlook

We expect Thailand's economy to continue to grow by 3.9 per cent in 2018. This growth will be driven by the considerable public investments such as planned development projects under the Eastern Economic Corridor. Private consumption is expected to increase in line with improvement in household purchasing power.

The global economy has strengthened through 2017. We expect the

positive momentum experienced during the final months of 2017 to bolster GDP growth. For the US, we see GDP growth sustaining at 2.5 per cent in 2018, with potential upside from the successful passage of US tax reform. Japan's growth outlook is expected to strengthen further from 1.6 per cent in 2017 to potentially 1.8 per cent in 2018. The Eurozone economy is also set to extend its real run as overall GDP rises towards 2 per cent.

Acknowledgements

I would like to thank the Board Directors for their guidance, our customers and shareholders for their continued support and our people for their dedication and hard work.

Wee Cho Yaw

Chairman February 2018

UOB (THAI) ANNUAL REPORT 2017 | 5

Board of Directors

Wee Cho Yaw Wee Ee Cheong Chinnawat Bulsuk Suebtrakul Soonthornthum Chanitr Charnchainarong Tithiphan Chuerboonchai Lee Chin Yong Tan Choon Hin Sanchai Apisaksirikul Chairman Deputy Chairman Independent Director Independent Director Independent Director Director Director Director Director

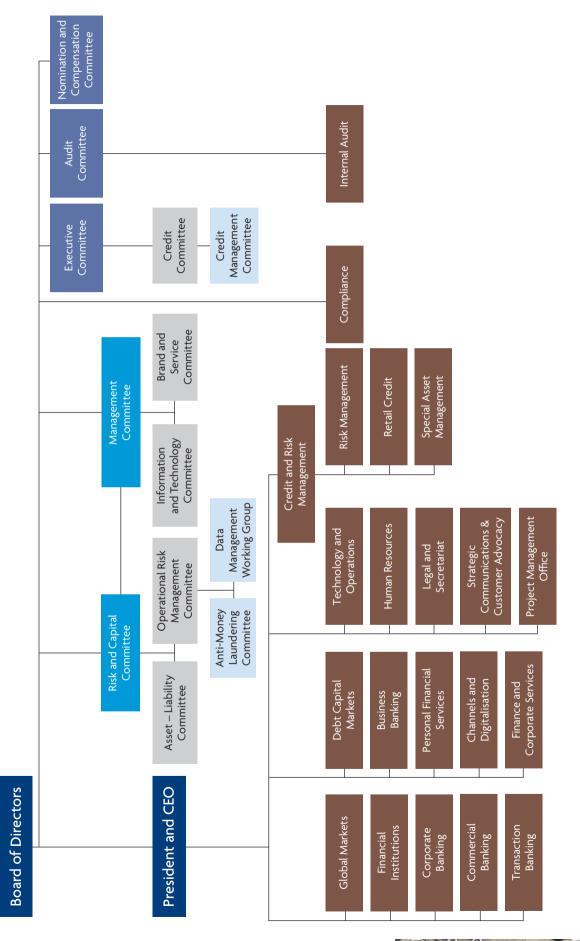
Senior Management Team

Tan Choon Hin Steven Ngeo Swee Guan Sanchai Apisaksirikul Yuttachai Teyarachakul Chintana Kittiviboolmas Panittra Vejjajiva Pailin Ngsriwongse Piyaporn Ratanaprasartporn Patchanee Vongsilpawattana Pisal Kattiyothaivong Sayumrat Maranate James Rama Phataminviphas Roongthip Angkasirisan Yau Chi Choi Pojanee Rungsang Sirima Taecharungnirun Sasiwimol Arayawattanapong Busba Virochpoka Pimolrat Tangkosakul Ngamjitt Sirijindalert Pornchai Wiwatpattarakul Manit Panichakul

President and Chief Executive Officer Managing Director, Country Head of Credit & Risk Management Managing Director, Country Head of Finance & Corporate Services Managing Director, Country Head of Personal Financial Services Executive Director, Country Head of Global Markets Executive Director, Country Head of Financial Institutions Executive Director, Country Head of Corporate Banking Executive Director, Country Head of Commercial Banking Executive Director, Country Head of Transaction Banking Executive Director, Country Head of Debt Capital Markets Executive Director, Country Head of Business Banking Executive Director, Country Head of Channels & Digitalisation Executive Director, Country Head of Risk Management Executive Director, Country Head of Retail Credit Executive Director, Country Head of Special Asset Management Executive Director, Country Head of Technology & Operations Executive Director, Country Head of Human Resources Executive Director, Country Head of Strategic Communications & Customer Advocacy Executive Director, Country Head of Legal & Secretariat Executive Director, Country Head of Project Management Office Executive Director, Country Head of Compliance Executive Director, Country Head of Internal Audit

6 | UOB (THAI) ANNUAL REPORT 2017





United Overseas Bank (Thai) Public Company Limited

31 December 2017

Management Discussion and Analysis 2017



Statutory Financial Results

The Bank and its subsidiaries reported net profit before tax for the year 2017 of Baht 4,402 million, 15 million or 0.3% higher than 2016. However, with the higher corporate income tax expenses, net profit after tax for the year 2017 of Baht 3,526 million, Baht 79 million or 2.2% decreased from last year.

Total operating income increased by 6.9% to Baht 18,212 million. This was primarily the result of higher net interest income and noninterest income. Net interest income increased by 6.4% to Baht 13,595 million contributing to loan growth and lower cost of deposits. Non-interest income rose by 8.6% to Baht 4,617 million from higher gains on trading and foreign exchange transactions and fee and service income.

Total operating expenses were at Baht 10,410 million, an increase of Baht 767 million or 8.0% from the previous year. This was attributed to higher revenue-related expenses. In addition, the premise and equipment expenses went up by Baht 369 million mainly from expenses relating to office building in 2017.

The impairment losses on loans in 2017 stood at Baht 3,400 million compared to last year of Baht 3,005 million.

Summarised Statutory Financial Results For the Years Ended 31 December 2017 and 2016

			Million Baht
	Consolidate	ed	
	financial stater	nents	
Statements of comprehensive income	2017	2016	% change
Interest income	20,874	19,532	6.9
Interest expenses	7,279	6,749	7.9
Net Interest income	13,595	12,783	6.4
Non-interest income	4,617	4,252	8.6
Total operating income	18,212	17,035	6.9
Total operating expenses	10,410	9,643	8.0
Operating profit before impairment	7,802	7,392	5.5
Bad debt, doubtful accounts and impairment loss	3,400	3,005	13.1
Net profit before income tax expenses	4,402	4,387	0.3
Income tax expenses	873	782	11.6
Non-controlling interests of subsidiaries	(1)	-	(100.0)
Loss from discontinued operation	4	-	100.0
Net profit	3,526	3,605	(2.2)

Key Financial Position Items

			Million Baht	
	Consolidat	Consolidated		
	financial state	ments		
	2017	2016	% change	
Total assets	516,928	451,611	14.5	
Total loans to customers	350,593	318,706	10.0	
Total deposits	370,168	323,859	14.3	
Total liabilities	464,982	403,175	15.3	
Total shareholders' equity	51,946	48,435	7.2	
Non-performing loans (NPLs)	10,710	8,926	20.0	

Key Financial Ratios (%)

		Consolidated financial statements	
	2017	2016	change
Net interest income to average assets	2.8	2.9	(0.1)
Gross loans to deposits ratio	94.7	98.4	(3.7)
Net loans to deposits ratio	92.2	95.7	(3.5)
NPLs to total loans* ratio	2.5	2.6	(0.1)
Capital adequacy ratio	20.1	18.3	1.8

* Including interbank and money market loans

Net Interest Income

Net interest income (NII) for 2017 was Baht 13,595 million, 6.4% or Baht 812 million higher than last year, after payment to the Deposit Protection Agency and Financial Institutions Development Fund. The higher NII was mainly from year-on-year growth in loans volume and interbank and money market volume.

Non-Interest Income

Non-interest income for 2017 was Baht 4,617 million, an increase of Baht 365 million or 8.6% compared with the previous year. This was mainly due to increase in net gains on trading and foreign exchange transactions and higher fee and service income.

Operating Expenses

The Bank and its subsidiaries' operating expenses for 2017 was at Baht 10,410 million, an increase of Baht 767 million or 8.0% compared with last year. This was mainly from the premises and equipment expenses relating to the office building of Baht 263 million and higher business related areas from advertising expenses of Baht 82 million.

The employee expenses in 2017 increased by Baht 279 million or 5.9%. Headcount as of 31 December 2017 was 4,602 compared to 4,560 in last year.

Impairment Loss on Loans

The Bank set aside loan loss provisions for 2017 in a total of Baht 3,400 million, which was Baht 395 million or 13.1% higher than previous year. The increase was from the provision for non-performing loans in 2017 under the Bank's prudent conservative provisioning policy.

Capital Expenditure

The Bank's capital expenditure for 2017 totaled Baht 1,241 million, compared with Baht 1,713 million in 2016, a decrease of Baht 472 million primarily relating to cost of building for the Operation and Data Centre in 2016.

Dividend Payment Policy

The Bank's dividend payment policy is governed by Bank of Thailand and The Public Limited Companies Act. The dividend payment is subject to approval by shareholders at the Annual General Meeting.

Assets

Total assets as at 31 December 2017 was Baht 516,928 million, an increase of Baht 65,317 million or 14.5% from the previous year, largely due to loans growth and higher interbank and money market items.

In 2017, total loans of the Bank increased by 10.0% or Baht 31,887 million to Baht 350,593 million, largely contributed by retail housing loans.

^{10 |} UOB (THAI) ANNUAL REPORT 2017

Liabilities

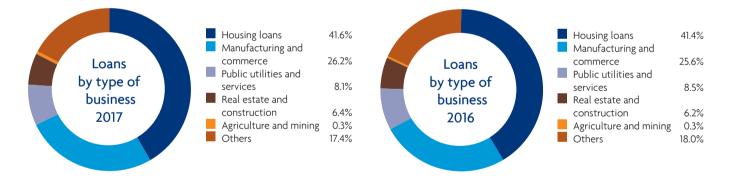
Total liabilities as at 31 December 2017 was Baht 464,982 million, an increase of Baht 61,807 million or 15.3%, largely attributable to higher deposits and interbank and money market items. In 2017, total deposits grew by 14.3% or Baht 46,309 million to Baht 370,168 million, driven by retail and wholesale deposits.

Shareholders' Equity

As of 31 December 2017, shareholders' equity was at Baht 51,946 million, an increase of Baht 3,511 million, or 7.2% from last year. This was mainly from the profitable operating result for the year of 2017 of Baht 3,526 million.

Loans classified by type of business

		% of total loans	
	2017	2016	
Housing loans	41.6	41.4	
Manufacturing and commerce	26.2	25.6	
Public utilities and services	8.1	8.5	
Real estate and construction	6.4	6.2	
Agriculture and mining	0.3	0.3	
Others	17.4	18.0	
Total loans	100.0	100.0	



The proportion of housing loans to total loans slightly increased from 41.4% in 2016 to 41.6% in 2017. Loans to manufacturing and commerce went up from 25.6% to 26.2%. Meanwhile, loans to public utilities and services decreased from 8.5% to 8.1%.

Loans to Top 10 Customer Groups

		% of total loans		
	2017	2016		
Loans to top 10 customer groups	4.3	4.3		
Others	95.7	95.7		
Total loans	100.0	100.0		

The loan concentration in 2017 was in the same proportion as the previous year. Loans to the top 10 largest customer groups accounted for 4.3% of total loans both in 2017 and 2016.

Classification of Loans*

	2017	2017		
	Million Baht	%	Million Baht	%
Pass	413,032	95.8	332,114	95.8
Special mention	7,523	1.7	5,661	1.6
Total Performing loans	420,555	97.5	337,775	97.4
Substandard	1,510	0.4	2,180	0.6
Doubtful	314	0.1	1,203	0.4
Doubtful of loss	8,886	2.0	5,543	1.6
Total NPLs	10,710	2.5	8,926	2.6
Grand total	431,265	100.0	346,701	100.0

* Including interbank and money market loans

Asset Quality Ratios

70		
2017	2016	
2.5	2.6	
93.3	105.8	
2.3	2.7	
	2.5 93.3	

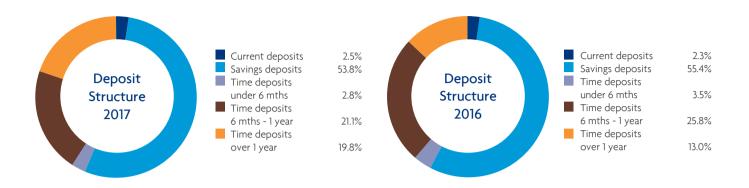
* Including interbank and money market loans

Non-Performing Loan (NPL) Management

NPLs in 2017 stood at Baht 10,710 million, an increase of Baht 1,784 million when compared with Baht 8,926 million in 2016. The classified loans went up from Baht 346,701 million in 2016 to Baht 431,265 million in 2017. As a result, NPLs to total loans ratio in 2017 went down slightly to 2.5%, compared with 2.6% in 2016.

Deposit Structure

	% c	% of total deposits	
	2017	2016	
Current deposits	2.5	2.3	
Savings deposits	53.8	55.4	
Time deposits	43.7	42.3	
under 6 months	2.8	3.5	
6 months - 1 year	21.1	25.8	
over 1 year	19.8	13.0	
Total	100.0	100.0	



As at 31 December 2017, the Bank had total deposits of Baht 370,168 million, an increase of Baht 46,309 million from end of 2016, which was largely driven by fixed deposits. Total current and savings deposits accounted for 56.3% of total deposit bases, while fixed deposits accounted for 43.7%. Net loans-to-deposits ratio was 92.2% as at end of 2017 compared with 95.7% as at end of 2016.

Capital Funds

	2017		2017		2016	
	Million Baht	% CAR	Million Baht	% CAR		
Total capital funds	61,446	20.1	52,331	18.3		
Common equity tier 1 (CETI) capital & Tier 1 capital	48,982	16.0	45,856	16.0		
Tier 2 capital	12,464	4.1	6,475	2.3		

The Bank has adopted the Foundation Internal Ratings-Based Approach (FIRB) under Basel III capital framework. As at 31 December 2017, the Bank's Total Capital Adequacy Ratio remained strong at 20.1% while Tier 1 capital adequacy ratio and CET1 capital adequacy ratio were at 16.0%, which were above the sum of Bank of Thailand (BOT)'s minimum requirement and conservation buffer at 9.75%, 7.25% and 5.75%, respectively.

121

AN HALF TAN HA

Independent Auditor's Report

To the Shareholders of United Overseas Bank (Thai) Public Company Limited

Opinion

I have audited the accompanying consolidated financial statements of United Overseas Bank (Thai) Public Company Limited and its subsidiaries ("the Group"), which comprise the consolidated statement of financial position as at 31 December 2017, and the related consolidated statements of comprehensive income, changes in shareholders' equity and cash flows for the year then ended, and notes to the consolidated financial statements, including a summary of significant accounting policies, and have also audited the separate financial statements of United Overseas Bank (Thai) Public Company Limited for the same period.

In my opinion, the financial statements referred to above present fairly, in all material respects, the financial position of United Overseas Bank (Thai) Public Company Limited and its subsidiaries and of United Overseas Bank (Thai) Public Company Limited as at 31 December 2017, their financial performance and cash flows for the year then ended in accordance with Thai Financial Reporting Standards.

Basis for Opinion

I conducted my audit in accordance with Thai Standards on Auditing. My responsibilities under those standards are further described in the Auditor's Responsibilities for the Audit of the Financial Statements section of my report. I am independent of the Group in accordance with the Code of Ethics for Professional Accountants as issued by the Federation of Accounting Professions as relevant to my audit of the financial statements, and I have fulfilled my other ethical responsibilities in accordance with the Code. I believe that the audit evidence I have obtained is sufficient and appropriate to provide a basis for my opinion.

Other Information

Management is responsible for the other information. The other information comprise the information included in annual report of the Group, but does not include the financial statements and my auditor's report thereon.

My opinion on the financial statements does not cover the other information and I do not express any form of assurance conclusion thereon.

In connection with my audit of the financial statements, my responsibility is to read the other information and, in doing so, consider whether the other information is materially inconsistent with the financial statements or my knowledge obtained in the audit or otherwise appears to be materially misstated. If, based on the work I have performed, I conclude that there is a material misstatement of this other information, I am required to report that fact. I have nothing to report in this regard.

Responsibilities of Management and Those Charged with Governance for the Financial Statements

Management is responsible for the preparation and fair presentation of the financial statements in accordance with Thai Financial Reporting Standards, and for such internal control as management determines is necessary to enable the preparation of financial statements that are free from material misstatement, whether due to fraud or error.

In preparing the financial statements, management is responsible for assessing the Group's ability to continue as a going concern, disclosing, as applicable, matters related to going concern and using the going concern basis of accounting unless management either intends to liquidate the Group or to cease operations, or has no realistic alternative but to do so.

Those charged with governance are responsible for overseeing the Group's financial reporting process.

Auditor's Responsibilities for the Audit of the Financial Statements

My objectives are to obtain reasonable assurance about whether the financial statements as a whole are free from material misstatement, whether due to fraud or error, and to issue an auditor's report that includes my opinion. Reasonable assurance is a high level of assurance, but is not a guarantee that an audit conducted in accordance with Thai Standards on Auditing will always detect a material misstatement when it exists. Misstatements can arise from fraud or error and are considered material if, individually or in the aggregate, they could reasonably be expected to influence the economic decisions of users taken on the basis of these financial statements.

ALL TALL

^{14 |} UOB (THAI) ANNUAL REPORT 2017

Independent Auditor's Report

(Continued)

As part of an audit in accordance with Thai Standards on Auditing, I exercise professional judgement and maintain professional skepticism throughout the audit. I also:

- Identify and assess the risks of material misstatement of the financial statements, whether due to fraud or error, design and perform audit procedures responsive to those risks, and obtain audit evidence that is sufficient and appropriate to provide a basis for my opinion. The risk of not detecting a material misstatement resulting from fraud is higher than for one resulting from error, as fraud may involve collusion, forgery, intentional omissions, misrepresentations, or the override of internal control.
- Obtain an understanding of internal control relevant to the audit in order to design audit procedures that are appropriate in the circumstances, but not for the purpose of expressing an opinion on the effectiveness of the Group's internal control.
- Evaluate the appropriateness of accounting policies used and the reasonableness of accounting estimates and related disclosures made by management.
- Conclude on the appropriateness of management's use of the going concern basis of accounting and, based on the audit evidence obtained, whether a material uncertainty exists related to events or conditions that may cast significant doubt on the Group's ability to continue as a going concern. If I conclude that a material uncertainty exists, I am required to draw attention in my auditor's report to the related disclosures in the financial statements or, if such disclosures are inadequate, to modify my opinion. My conclusions are based on the audit evidence obtained up to the date of my auditor's report. However, future events or conditions may cause the Group to cease to continue as a going concern.
- Evaluate the overall presentation, structure and content of the financial statements, including the disclosures, and whether the financial statements represent the underlying transactions and events in a manner that achieves fair presentation.
- Obtain sufficient appropriate audit evidence regarding the financial information of the entities or business activities within the Group to express an opinion on the consolidated financial statements. I am responsible for the direction, supervision and performance of the group audit. I remain solely responsible for my audit opinion.

I communicate with those charged with governance regarding, among other matters, the planned scope and timing of the audit and significant audit findings, including any significant deficiencies in internal control that I identify during my audit.

I am responsible for the audit resulting in this independent auditor's report.

. Rachada Yongsawadvanich Certified Public Accountant (Thailand) No. 4951

EY Office Limited Bangkok: 9 March 2018

A VIETA KAR CORPORT

United Overseas Bank (Thai) Public Company Limited

31 December 2017

Financial Statements and Notes to Financial Statements



Statements of Financial Position

As at 31 December 2017 and 2016

				((Unit: Thousand Baht)
		Consolidated fina	ncial statements	Separate financ	cial statements
	Note	2017	2016	2017	2016
Assets					
Cash		4,681,785	5,188,718	4,681,785	5,188,718
Interbank and money market items - net	7	87,437,986	37,395,747	87,437,986	37,395,709
Derivatives assets	8	7,657,332	10,335,352	7,657,332	10,335,352
Investments - net	9	60,538,315	71,118,014	60,538,315	71,118,014
Investments in subsidiaries - net	10	-	-	61,750	176,250
Loans to customers and accrued interest receivables	11				
Loans to customers		350,592,536	318,706,377	350,592,536	318,706,377
Accrued interest receivables		1,125,923	902,150	1,125,923	902,150
Total loans to customers and accrued					
interest receivables		351,718,459	319,608,527	351,718,459	319,608,527
Less: Deferred revenue		(572,963)	(293,181)	(572,963)	(293,181)
Allowance for doubtful accounts	12	(9,996,591)	(9,441,784)	(9,996,591)	(9,441,784)
Loans to customers and accrued interest					
receivables - net		341,148,905	309,873,562	341,148,905	309,873,562
Properties foreclosed - net	13	284,159	412,441	284,159	412,441
Premises and equipment - net	14	9,793,819	9,506,739	9,782,354	9,500,510
Other intangible assets - net	15	1,085,144	1,042,810	1,082,017	1,038,070
Deferred tax assets - net	16.1	72,466	18,207	70,715	15,943
Deposits		1,856,857	5,055,347	1,856,837	5,037,133
Other assets - net	18	2,370,787	1,663,835	2,361,622	1,650,982
Total assets		516,927,555	451,610,772	516,963,777	451,742,684

Statements of financial position (continued)

					(Unit: Thousand Baht)
		Consolidated fina	ancial statements	Separate financ	cial statements
	Note	2017	2016	2017	2016
Liabilities and shareholders' equity					
Liabilities					
Deposits	20	370,168,248	323,859,287	370,279,085	324,080,709
Interbank and money market items	21	52,124,270	36,886,591	52,124,270	36,886,591
Liabilities payable on demand		3,319,514	3,073,474	3,319,514	3,073,474
Derivatives liabilities	8	7,568,776	9,931,089	7,568,776	9,931,089
Debts issued and borrowings	22	21,555,753	18,591,210	21,555,753	18,591,210
Provisions for long-term employee benefits	23	1,610,513	1,572,091	1,602,131	1,561,856
Provisions for other liabilities	24	278,089	311,434	278,089	311,434
Accrued expenses		2,922,666	2,564,696	2,910,094	2,552,042
Guarantee deposits		1,875,694	3,327,926	1,877,404	3,329,265
Other liabilities	25	3,558,340	3,057,678	3,572,821	3,070,009
Total liabilities		464,981,863	403,175,476	465,087,937	403,387,679
Shareholders' equity					
Share capital					
Registered, issued and paid-up share capital					
2,485,661,305 ordinary shares at par value					
of Baht 10 each		24,856,613	24,856,613	24,856,613	24,856,613
Other components of equity	26	3,773,324	3,846,466	3,773,324	3,846,466
Retained earnings					
Appropriated					
Statutory reserve	27	1,135,000	955,000	1,135,000	955,000
Unappropriated		22,179,945	18,738,916	22,110,903	18,696,926
Equity attributable to equity holders of the Bank		51,944,882	48,396,995	51,875,840	48,355,005
Non-controlling interests of the subsidiaries		810	38,301	-	-
Total shareholders' equity		51,945,692	48,435,296	51,875,840	48,355,005
Total liabilities and shareholders' equity		516,927,555	451,610,772	516,963,777	451,742,684

Tan Choon Hin President and Chief Executive Officer



ر

Sanchai Apisaksirikul Director and Managing Director

The accompanying notes are an integral part of the financial statements.

Statements of Comprehensive Income For the years ended 31 December 2017 and 2016

				(Unit: Thousand Baht)
		Consolidated fina	ncial statements	Separate financ	ial statements
	Note	2017	2016	2017	2016
			(Restated)		
Profit or loss:					
Continuing operations					
Interest income	38	20,873,667	19,531,642	20,873,667	19,531,657
Interest expenses	39	7,278,716	6,748,969	7,280,530	6,751,116
Net interest income		13,594,951	12,782,673	13,593,137	12,780,541
Fees and service income		4,048,081	3,934,853	4,048,081	3,934,853
Fees and service expenses		659,910	622,116	825,143	773,134
Net fees and service income	40	3,388,171	3,312,737	3,222,938	3,161,719
Net gains on trading and foreign exchange transacti	ons 41	572,186	456,579	572,186	456,579
Net gains on investments	42	314,779	280,483	309,779	280,483
Dividend income		10,262	15,808	30,262	27,808
Gain on disposals of non-performing loans		118,350	-	118,350	-
Other operating income		213,743	187,155	228,903	203,156
Total operating income		18,212,442	17,035,435	18,075,555	16,910,286
Operating expenses					
Employee's expenses		5,032,854	4,753,528	4,959,683	4,671,841
Directors' remunerations		9,288	8,038	9,288	8,038
Premises and equipment expenses		1,583,896	1,215,186	1,576,793	1,210,594
Taxes and duties		739,382	683,931	739,222	683,771
Data processing charges		671,693	622,853	671,693	622,853
Other operating expenses		2,372,848	2,359,659	2,356,134	2,334,372
Total operating expenses		10,409,961	9,643,195	10,312,813	9,531,469
Bad debts, doubtful accounts and impairment losse	es 43	3,399,971	3,004,850	3,399,971	3,004,850
Profits from operation before income tax expenses	5	4,402,510	4,387,390	4,362,771	4,373,967
Income tax expenses	16.2	872,599	783,030	862,372	779,046
Profits for the years from continuing operations		3,529,911	3,604,360	3,500,399	3,594,921
Discontinued operations					
Profit (loss) for the years from					
discontinued operations - net of income tax exp	enses 17	(4,571)	161	-	-
Profits for the years		3,525,340	3,604,521	3,500,399	3,594,921

The accompanying notes are an integral part of the financial statements.

Statements of Comprehensive Income

(continued)

				(1	Unit: Thousand Baht)
	-	Consolidated fina	ncial statements	Separate financ	ial statements
	Note	2017	2016	2017	2016
			(Restated)		
Other comprehensive income (loss)	44				
Continuing operations					
Items to be recognised subsequently in profit or lo	ss:				
Gains (losses) on revaluation of available-for-sale in	nvestments	27,602	(371,016)	27,602	(371,016)
Income tax revenue (expenses)		(5,521)	74,203	(5,521)	74,203
Items to be recognised subsequently in profit or lo	SS				
- net of income taxes		22,081	(296,813)	22,081	(296,813)
Items not to be recognised subsequently in profit of	or loss:				
Actuarial gains (losses) on the defined benefit plan	S	(1,181)	146,771	(2,581)	145,402
Income tax revenue (expenses)		236	(29,354)	516	(29,080)
Items not to be recognised subsequently in profit of	or loss				
- net of income taxes		(945)	117,417	(2,065)	116,322
Total other comprehensive income (loss) for the y	ears				
from continuing operations	16.3	21,136	(179,396)	20,016	(180,491)
Discontinued operations					
Other comprehensive income for the years					
from discontinued operations	17	-	161	-	-
Total other comprehensive income for the years					
from discontinued operations		-	161	-	-
Total other comprehensive income (loss) for the y	ears	21,136	(179,235)	20,016	(180,491)
Total comprehensive income					
Total comprehensive income for the years from					
continuing operations		3,551,047	3,424,964	3,520,415	3,414,430
Total comprehensive income (loss) for the years fro	om				
discontinued operations		(4,571)	322	-	-
Total comprehensive income for the years		3,546,476	3,425,286	3,520,415	3,414,430

The accompanying notes are an integral part of the financial statements.

Statements of Comprehensive Income

(continued)

				Unit: Thousand Baht)
	Consolidated finan		Separate financ	
Note	2017	2016	2017	2016
		(Restated)		
Profits for the years attributable to:				
Equity holders of the Bank				
Profits from continuing operations	3,529,911	3,604,360	3,500,399	3,594,921
Profits (losses) from discontinued operations	(3,580)	299	-	-
Profits attributable to the Bank	3,526,331	3,604,659	3,500,399	3,594,921
Non-controlling interests of the subsidiaries				
Profits from continuing operations	-	-		
Losses from discontinued operations	(991)	(138)		
Losses attributable to non-controlling interests of				
the subsidiaries	(991)	(138)		
	3,525,340	3,604,521		
Total comprehensive income for the years attributable to:				
Equity holders of the Bank				
Total comprehensive income from continuing operations	3,551,047	3,424,964	3,520,415	3,414,430
Total comprehensive income (loss) from				
discontinued operations	(3,580)	460	-	-
Total comprehensive income attributable to the Bank	3,547,467	3,425,424	3,520,415	3,414,430
Non-controlling interests of the subsidiaries				
Total comprehensive income from continuing operations	-	-		
Total comprehensive loss from discontinued operations	(991)	(138)		
Total comprehensive loss attributable to non-controlling				
interests of the subsidiaries	(991)	(138)		
	3,546,476	3,425,286		
Earnings per share of equity holders of the Bank				
Basic earnings per share (Baht) 35				
From continuing operations	1.42	1.45	1.41	1.45
From discontinued operations	-	-	-	-
	1.42	1.45	1.41	1.45

Tan Choon Hin

President and Chief Executive Officer



Sanchai Apisaksirikul Director and Managing Director

The accompanying notes are an integral part of the financial statements.

Statements of Changes in Shareholden For the years ended 31 December 2017 and 2016

					-			
				Consolidated f	Consolidated financial statements			
		Equi	ty attributable to	Equity attributable to equity holders of the Bank	ıe Bank			
		Other components of equity	ents of equity	Retained	Retained earnings	Total equity		
	Issued	Revaluation		Appro		attributable to	~	
	and paid-up share capital	surplus on assets	surplus on investments	statutory reserve	Unappropriated	equity holders of the Bank	interests of the subsidiaries	Total
Beginning balance as of 1 January 2016	24,856,613 3,774,701	3,774,701	395,130	755,000	15,190,167	15,190,167 44,971,611	38,399	38,399 45,010,010
Decrease due to disposal and amortisation of								
revaluation surplus on assets		(26,552)	I	I	26,552	I	I	I
Profit (loss) for the year	1	I	I	I	3,604,659	3,604,659	(138)	3,604,521
Other comprehensive income (loss) for the year	1	I	(296,813)	ı	117,538	(179,275)	40	(179,235)
Total comprehensive income (loss) for the year	I	I	(296,813)		3,722,197	3,425,384	(98)	3,425,286
Appropriated retained earnings to be statutory reserve		I	I	200,000	(200,000)		I	I
Ending balance as of 31 December 2016	24,856,613	3,748,149	98,317	955,000	18,738,916	48,396,995	38,301	48,435,296
Beginning balance as of 1 January 2017	24,856,613 3,748,149	3,748,149	98,317	955,000	18,738,916	48,396,995	38,301	38,301 48,435,296
Decrease due to disposal and amortisation of								
revaluation surplus on assets		(95,223)			95,643	420	I	420
Profit (loss) for the year		•	•		3,526,331	3,526,331	(166)	3,525,340
Other comprehensive income (loss) for the year	'	ı	22,081		(945)	21,136	I	21,136
Total comprehensive income (loss) for the year	1	I	22,081		3,525,386	3,547,467	(166)	3,546,476
Decrease in non-controlling interests of the subsidiaries			'		ı		(36,500)	(36,500)
Appropriated retained earnings to be statutory reserve		ı		180,000	(180,000)		ı	·
Ending balance as of 31 December 2017	24,856,613	3,652,926	120,398	1,135,000	22,179,945	51,944,882	810	51,945,692

The accompanying notes are an integral part of the financial statements.

1 1 1 1 1 1 B

Equity	
olders' E	
Shareho	
hanges in 3	
С О	
nents of	
Statem	(continued)

(Unit: Thousand Baht)

		S	Separate financial statements	statements		
		Other components of equity	its of equity	Retained earnings	arnings	
	Issued	Revaluation	Revaluation	Revaluation Appropriated -		
	and paid-up	surplus on	surplus on	statutory		
	share capital	assets	investments	reserve	Unappropriated	Total
Beginning balance as of 1 January 2016	24,856,613	3,774,701	395,130	755,000	755,000 15,159,131	44,940,575
Decrease due to disposal and amortisation of revaluation surplus on assets	ı	(26,552)	ı		26,552	I
Profit for the year	I	I	1	I	3,594,921	3,594,921
Other comprehensive income (loss) for the year	ı	I	(296,813)	I	116,322	(180,491)
Total comprehensive income (loss) for the year	I	I	(296,813)	·	3,711,243	3,414,430
Appropriated retained earnings to be statutory reserve	I	I		200,000	(200,000)	I
Ending balance as of 31 December 2016	24,856,613	3,748,149	98,317	955,000	18,696,926	48,355,005
Beginning balance as of 1 January 2017	24,856,613	3,748,149	98,317	955,000	955,000 18,696,926	48,355,005
Decrease due to disposal and amortisation of revaluation surplus on assets	I	(95,223)	ı		95,643	420
Profit for the year	1	I	1	I	3,500,399	3,500,399
Other comprehensive income (loss) for the year	ı	I	22,081		(2,065)	20,016
Total comprehensive income for the year	I	I	22,081		3,498,334	3,520,415
Appropriated retained earnings to be statutory reserve	ı	I		180,000	(180,000)	I
Ending balance as of 31 December 2017	24,856,613	3,652,926	120,398	1,135,000	22,110,903	51,875,840

Tan Choon Hin

President and Chief Executive Officer

The accompanying notes are an integral part of the financial statements.



Director and Managing Director Sanchai Apisaksirikul

UOB (THAI) ANNUAL REPORT 2017 | 23

Statements of Cash Flows

For the years ended 31 December 2017 and 2016

			(Ui	nit: Thousand Baht)
	Consolidated fina	ncial statements	Separate financi	ial statements
	2017	2016	2017	2016
		(Restated)		
Cash flows from operating activities				
Profits before income tax expenses from continuing operations	4,402,510	4,387,390	4,362,771	4,373,967
Profits (losses) before income tax expenses from				
discontinued operations	(4,317)	23	-	-
Profits before income tax expenses	4,398,193	4,387,413	4,362,771	4,373,967
Adjustments to reconcile profits from operation before				
income tax expenses to net cash provided by (paid from)				
operating activities:				
Depreciation	671,233	361,639	667,356	359,913
Amortisation and losses on assets written off	248,429	210,480	246,816	207,595
Unrealised gains on revaluation of trading investments	(3,216)	(107)	(3,216)	(107)
Reversal on impairment losses on investments	(7,091)	-	(2,091)	-
Bad debts, doubtful accounts and impairment losses	2,678,872	3,414,350	2,678,872	3,414,350
Impairment losses on properties foreclosed				
and other assets (reversal)	(3,240)	50,661	(3,240)	50,661
Gains on disposals of investments	(307,687)	(280,483)	(307,687)	(280,483)
Gains on disposals of premises and equipment	(18,792)	(145)	(17,718)	(145)
Gains on exchange	(153,384)	(726,056)	(153,384)	(726,056)
Decrease in accrued other income	18,660	36,420	18,706	33,838
Increase in provisions for long-term employee benefits	155,081	172,221	155,533	170,340
Increase (decrease) in provisions for other liabilities	(33,345)	60,229	(33,345)	60,229
Increase (decrease) in accrued other expenses	307,371	(5,301)	309,645	(4,300)
Net interest income	(13,594,951)	(12,782,684)	(13,593,137)	(12,780,541)
Dividend income	(10,262)	(15,808)	(30,262)	(27,808)
Cash received on interest income	20,753,696	19,374,114	20,753,696	19,374,009
Cash received on dividend income	10,262	15,808	10,262	15,808
Cash paid on interest expenses	(7,257,285)	(6,581,326)	(7,259,433)	(6,583,436)
Cash paid on income taxes	(873,243)	(589,680)	(867,173)	(586,040)
Income from operating activities before changes in operating				
assets and liabilities	6,979,301	7,101,745	6,932,971	7,071,794

The accompanying notes are an integral part of the financial statements.

Statements of Cash Flows

(continued)

			(U	nit: Thousand Baht)
	Consolidated financial statements		Separate financ	ial statements
	2017	2016	2017	2016
		(Restated)		
(Increase) decrease in operating assets				
Interbank and money market items	(50,027,441)	3,968,285	(50,027,478)	3,968,238
Trading investments	(8,555,064)	5,524,520	(8,555,064)	5,524,520
Derivatives assets	7,704,308	6,286,992	7,704,308	6,286,992
Loans to customers	(33,969,178)	(29,454,784)	(33,969,178)	(29,454,784)
Properties foreclosed	198,038	92,860	198,038	92,860
Other assets	2,213,026	(2,076,491)	2,193,085	(2,067,952)
Increase (decrease) in operating liabilities				
Deposits	46,503,419	21,738,935	46,392,834	21,757,180
Interbank and money market items	15,282,056	(13,301,411)	15,282,056	(13,301,411)
Liabilities payable on demand	246,653	707,452	246,653	707,452
Derivatives liabilities	(7,827,679)	(6,071,841)	(7,827,679)	(6,071,841)
Provisions for long-term employee benefits	(117,840)	(140,664)	(117,840)	(140,664)
Other liabilities	(972,871)	1,319,111	(970,016)	1,310,263
Net cash used in operating activities	(22,343,272)	(4,305,291)	(22,517,310)	(4,317,353)
Cash flows from investing activities				
Proceeds from sales of investments	148,964,187	35,355,017	148,964,187	35,355,017
Cash paid for investments	(129,368,471)	(35,876,658)	(129,368,471)	(35,876,658)
Dividend received from subsidiary	-	-	20,000	12,000
Cash received from liquidation of a subsidiary	-	-	109,500	-
Decrease in non-controlling interests of the subsidiary	(36,500)	-	-	-
Proceeds from sales of premises and equipment	18,840	172	17,724	151
Purchases of premises and equipment	(980,624)	(1,444,708)	(971,470)	(1,444,652)
Purchases of other intangible assets	(261,093)	(267,958)	(261,093)	(267,931)
Net cash provided by (used in) investing activities	18,336,339	(2,234,135)	18,510,377	(2,222,073)

Statements of Cash Flows

(continued)

			(U	nit: Thousand Baht)
	Consolidated fina	ncial statements	Separate financ	ial statements
	2017	2016	2017	2016
		(Restated)		
Cash flows from financing activities				
Cash received on long-term debts issued and borrowings	6,000,000	10,000,000	6,000,000	10,000,000
Cash paid on long-term debts issued and borrowings	(2,500,000)	(3,500,000)	(2,500,000)	(3,500,000)
Net cash provided by financing activities	3,500,000	6,500,000	3,500,000	6,500,000
Net decrease in cash and cash equivalents	(506,933)	(39,426)	(506,933)	(39,426)
Cash and cash equivalents as at 1 January	5,188,718	5,228,144	5,188,718	5,228,144
Cash and cash equivalents as at 31 December	4,681,785	5,188,718	4,681,785	5,188,718
Supplemental disclosures of cash flows information Non-cash items:				
Properties foreclosed in settlement of loans to customers	59,634	127,156	59,634	127,156

Tan Choon Hin President and Chief Executive Officer



ر s an

Sanchai Apisaksirikul Director and Managing Director

The accompanying notes are an integral part of the financial statements.

For the years ended 31 December 2017 and 2016

1. Corporate information

United Overseas Bank (Thai) Public Company Limited ("the Bank") was public company incorporated under Thai law and domiciled in Thailand. The Bank has been operated mainly commercial banking business and its registered office is located at No. 191 South Sathon Road, Sathon District, Bangkok. As at 31 December 2017, the Bank conducts its business through a network of 154 branches throughout all regions in Thailand (31 December 2016: 153 branches). Its major shareholder is United Overseas Bank Limited, a company registered in Singapore.

Subsidiary was incorporated as limited company under Thai law and have been operating its business in Thailand. Its principal business is debt collection services.

2. Basis of preparation of financial statements

2.1 Basis of preparation of financial statements

The financial statements for the year ended 31 December 2017 have been prepared in accordance with Thai Financial Reporting Standards enunciated under the Accounting Professions Act B.E. 2547 and with reference to the principles stipulated by the Bank of Thailand ("BOT") and the presentation of the financial statements has been made in compliance with BOT's Notification regarding "Preparation and Announcement of Financial Statements of Commercial Banks and Parent Companies of Financial Holding Groups", dated 4 December 2015.

The financial statements have been prepared on a historical cost basis except otherwise disclosed in Note 4 to the financial statements regarding a summary of significant accounting policies.

The financial statements in Thai language are the official statutory financial statements of the Bank. The financial statements in English language have been translated from such financial statements in Thai language.

2.2 Basis of consolidation

(a) These consolidated financial statements include the financial statements of the Bank and the following subsidiaries:

		Country of	Percentage of shares held by the Bank as at 31 December		Percentage of total assets included in consolidated assets as at 31 December		Percentage of profits included in consolidated profits for the years ended 31 December	
Company name	Business type	registration	2017	2016	2017	2016	2017	2016
UOB Bullion and Futures (Thai) Co., Ltd.	Liquidation	Thailand	75.00	75.00	-	-	-	0.07
UOB Services Co., Ltd.	Debt Collection Services	Thailand	99.99	99.99	-	0.01	-	-

UOB Bullion and Futures (Thai) Co., Ltd., (a subsidiary) registered the dissolution of the business with the Ministry of Commerce on 20 November 2017. The consolidated financial statements for the years ended 31 December 2017 included the operating results of UOB Bullion and Futures (Thai) Co., Ltd. from 1 January 2017 to 31 December 2017 because the Bank still exercises control over this subsidiary. The Bank separately presented the operating results of the subsidiary under the line item of "Profit (loss) for the year from discontinued operation - net of income taxes" in the consolidate statements of comprehensive income for the years ended 31 December 2017 and 2016. Details were as disclosed in Note 17 to the financial statements.

(b) The Bank is deemed to have control over investee companies or subsidiaries if it has rights, or is exposed, to variable returns from its involvement with the investee, and it has the ability to direct the activities that affect the amount of its returns.

A FARMAN PARTY AND A FARMAN

(Continued)

- (c) Subsidiaries are entities in which the Bank has control over the financial and operating policies of those entities. Subsidiaries are fully consolidated from the date of acquisition, being the date on which the Bank obtains control, and continue to be consolidated until the date when such control ceases. The effects to the consolidated financial statements of all significant transactions between the Bank and its subsidiaries are eliminated in the consolidated financial statements, including investments in subsidiaries and share capital of subsidiaries.
- (d) The financial statements of the subsidiaries are prepared having the same reporting period and using the same significant accounting policies as those of the Bank.
- (e) The Bank's financial statements include the accounts of all branches after elimination of significant inter-branch transactions and balances.
- (f) Non-controlling interests represent the portion of net profit or loss and net assets of the subsidiaries that are not held by the Bank and are presented separately in the consolidated statements of comprehensive income and within equity in the consolidated statements of financial position.

2.3 Separate financial statements

The Bank prepares its separate financial statements, which present investments in subsidiaries under the cost method.

3. New financial reporting standards

3.1 Financial reporting standards that became effective in the current year

During the year, the Bank and its subsidiaries have adopted the revised (revised 2016) and new financial reporting standards and accounting treatment guidance issued by the Federation of Accounting Professions which become effective for fiscal years beginning on or after 1 January 2017. These financial reporting standards were aimed at alignment with the corresponding International Financial Reporting Standards, with most of the changes directed towards revision of wording and terminology, and provision of interpretations and accounting guidance to users of standards. The adoption of these financial reporting standards does not have any significant impact on the Bank's and its subsidiaries' financial statements.

3.2 Financial reporting standard that will become effective in the future

During the year, the Federation of Accounting Professions issued a number of the revised financial reporting standards and interpretations (revised 2017) which is effective for fiscal years beginning on or after 1 January 2018. These financial reporting standards were aimed at alignment with the corresponding International Financial Reporting Standards with most of the changes directed towards revision of wording and terminology, and provision of interpretations and accounting guidance to users of standards. The management of the Bank and its subsidiaries believe that the revised financial reporting standards and interpretations will not have any significant impact on the financial statements when they are initially applied.

4. Summary of significant accounting policies

Significant accounting policies adopted by the Bank and its subsidiaries are summarised below.

4.1 Revenue recognition

(a) Interest and discount on loans

The Bank recognises interest on loans as revenue on an accrual basis and will stop accrual of interest when the debtor has defaulted for more than three months regardless of whether the loans are fully collateralised and recognises interest on such loans on a cash basis, which is in accordance with the BOT's guidelines. In addition, interest accrued in arrears for three months is reversed against interest income.

If loans are restructured, the Bank recognises interest income on a cash basis, and will resume to recognise interest as revenue on an accrual basis only when the criteria per the BOT's guideline are met.

Interest income on loans under litigation process and receivables purchased is recognised as revenue on a cash basis.

Discounts received in advance in respect of bills purchased and other unearned interest income are recognised as revenue on an accrual basis over the terms of the bills.

^{28 |} UOB (THAI) ANNUAL REPORT 2017

(Continued)

(b) Hire purchase and financial lease income recognition

Interest on hire-purchase and financial lease receivables is recognised as revenue over the installment periods, using the effective interest rate method. It is recognised when the installments fall due irrespective of actual collection is made. When receivables are longer than three months past due, the Bank stops recognition of interest and the then-interest accrued in arrears will be reversed against interest income.

Rental fees under operating lease agreements and car rental are recognised as revenue over the terms of lease agreements, except for interest on receivables, which are overdue longer than three months, are recognised as revenue on a cash basis.

- (c) Revenues from factoring are recognised on an accrual basis except for receivables, which are overdue longer than three months, interest is recognised as revenue on a cash basis.
- (d) Brokerage fees and service fees on derivatives trading are recognised as revenue on the transaction dates.
- (e) Gains (losses) on securities and derivatives trading are recognised as revenues or expenses on transaction dates.
- (f) Interest and dividends on investments

Interest on investments is recognised as revenue on an accrual basis based on the effective interest rate. Dividends are recognised as revenue when the right to receive the dividend is established.

(g) Fees and other service fees are recognised as revenues on an accrual basis.

4.2 Expenses recognition

The Bank and its subsidiaries recognise expenses on an accrual basis.

4.3 Cash

Cash is the amount included in the statements of financial position under the caption of cash, which consists of cash on hand and cheques in transit.

4.4 Securities purchased under resale agreements/securities sold under repurchase agreements

The Bank enters into agreements with private entities to purchase/sell securities whereby there is an agreement to resell/ repurchase the securities at certain dates in the future and at fixed prices. Amounts paid for the securities purchased under resale agreement are presented as assets under the caption of "Interbank and money market items" in the statements of financial position, and the underlying securities are treated as collateral to such receivables, while securities sold under repurchase agreement are presented as liabilities under the caption of "Interbank and money market items" in the statement of financial position at the amounts received from the sale of those securities, and the underlying securities are treated as collateral.

4.5 Investments

The Bank and its subsidiaries classify investments in all types of debt securities and marketable equity securities as either trading investments, available-for-sale investments, or held-to-maturity investments, and classify non-marketable equity securities as general investments.

Trading investments are stated at fair value. Change in the fair value of these investments are recorded as revenue or expense in profit or loss.

Available-for-sale investments are stated at fair value. Change in the fair value of these investments are recorded in other comprehensive income or loss and will then be recognised in profit or loss when the investments are sold.

200

A FILL AND A FILL THAT FILL COURSE IN THE

UOB (THAI) ANNUAL REPORT 2017 | 29

(Continued)

Held-to-maturity investments are stated at amortised cost net of allowance for impairment. Any impairment loss is charged to profit or loss.

General investments are stated at cost net of allowance for impairment (if any). Impairment loss is charged to profit or loss.

Purchases and sales of investments in debt securities are recorded on settlement dates.

Realised gains or losses on disposals of investments are recognised in profit or loss when they are disposed of, using the weighted average method in determining costs of the disposed investments.

Interest on investments in debt securities is recognised as revenue on an accrual basis. Premiums and discounts arising on the acquisition of investments are amortised or accreted against interest income in profit or loss based on the effective yield rate over the term of the investments.

Revenue from equity investments and other non-fixed income investments is recognised as dividend income when the right to receive the dividend is established.

Fair values of investments are calculated on the following basis:

- (i) For government and state enterprises bonds, fair value is, calculated based on the average latest bidding price posted on the Thai Bond Market Association.
- (ii) For marketable domestic equity securities, fair value is the last bid price quoted on The Stock Exchange of Thailand on the last business day of the year. For marketable foreign equity securities, fair value is the last bid price quoted in the stock market in the country in which such securities are traded.
- (iii) For investment units, the fair value is determined using the Net Assets Value (NAV) per unit announced on the reporting period-end dates.
- (iv) For private enterprises debt securities, the average latest bid price posted on the Thai Bond Market Association is used as the fair value adjusted with an appropriate risk premium.

In the event that the Bank reclassifies investments from one type to another, such investments are readjusted to their fair value on the date of reclassification. The difference between the carrying value and the fair value on the date of reclassification is recorded as gain or loss in profit or loss or recorded as other comprehensive income (loss), depending on the type of investment which is reclassified.

4.6 Investments in subsidiaries

Investments in subsidiaries as presented in the separate financial statements are stated at cost net of allowance for impairment (if any). Losses on impairment are recognised as expenses in profit or loss.

4.7 Loans to customers

Loans to customers include overdrafts, termed loans, trade bills, hire purchase and financial lease receivables and other loans. All items categorised under loans to customers (except for hire purchase and financial lease receivables and overdrafts) are presented at the principal amount outstanding, net of unearned discounts received in advance. Accrued interest receivables on all items categorised under loans to customers are presented separately as a single line item in the statements of financial position.

Hire purchase and financial lease receivables are stated at the outstanding balances per contract values net of outstanding balances of deferred revenue, which are presented after netting deferred commission expenses and initial direct cost on the inception of the hire-purchase agreements and advances received from debtors under financial lease agreements.

Overdrafts are stated at the drawn amounts together with any accrued interest receivables.

Loans purchased by or transferred to the Bank are stated at acquisition costs, after netting allowance for impairment loss.

(Continued)

4.8 Allowance for doubtful accounts

The Bank provides allowance for doubtful accounts on loans to customers in accordance with the Notifications of the BOT and adjusts the allowance by any additional amounts that are expected to be uncollectible, based on an analysis and evaluation of the current status of the debtors, the credit risk of the debtors, collateral, historical loss and management's experience. Additional allowances (reversals of allowances) are recognised to increase (decrease) expenses during the years.

For loans to customers classified as pass (including restructured receivables) and special mention, the Bank records provision at rates of not less than 1% and 2% respectively, of the loan balances (excluding accrued interest receivables) net of collateral values, in accordance with the BOT's guideline, and adjusts the allowance taking into consideration the probability of default and the loss given default whereby parameters and assumptions have been reviewed and monitored on an ongoing basis to ensure they remain applicable.

For non-performing loans, the Bank records allowance for doubtful accounts at 100% of the loan balances remaining after deducting the present value of expected future cash inflows from debt collection or from collateral disposal, with the discount rate and the expected period of collateral disposal being set with reference to the BOT's guidelines.

For unsecured consumer loans, the collective approach is applied based on historical loss experience of each customer group.

Allowance for doubtful accounts on other receivables is provided for the estimated losses that may be incurred in the collection of receivables based on the review of current status of receivables outstanding at the end of reporting periods.

Bad debts are written off during the periods in which the Bank considers that they are uncollectible as approved by the Special Asset Management Credit Committee and are accounted for by deducting from the allowance for doubtful accounts. All bad debt recovered are recognised as revenue on a cash basis and is presented as an offset transaction to bad debts and doubtful accounts in profit or loss.

The Bank has a policy to write off unsecured consumer loans that are overdue longer than 180 days. Those unsecured consumer loans comprise of credit card receivables and other unsecured personal loans.

4.9 Troubled debt restructuring

The Bank restructures loans by means of receiving the transfer of assets, or equity in settlement of loans to customers and modifying terms of loan repayments.

Loans restructured through a modification of terms of loan repayments are stated at the present value of cash expected to be received after modification of terms of loan repayments using discount rates equivalent to the market interest rates applicable at the time of the restructuring. The lower of the fair value of the loan as at the restructuring date and its respective book value is accounted for as revaluation allowance for debt restructuring, which is then amortised to profit or loss as interest income based on the amount received over the remaining periods of the restructuring agreement.

In cases where the troubled debt restructuring involves the transfer of assets or equity, the Bank records the assets or equity interest received as a result of debt restructuring at their fair value (based on the value appraised by internal appraisers or independent external appraisers) providing that the value recorded shall not exceed the amount of principal legally claimable from the debtor (including interest of which recognition has ceased until the restructuring date). Any excess of the fair value of the assets over the book value of outstanding loan is recognised as interest income in profit or loss.

Losses arising from debt restructuring through waivers of part of principal or recorded accrued interest receivable are recognised in profit or loss when incurred.

20

UOB (THAI) ANNUAL REPORT 2017 | 31

(Continued)

4.10 Properties foreclosed

Properties foreclosed of the Bank are stated at the lower of cost and net realisable value. Net realisable value is determined by using the latest appraisal value, taking into consideration selling expenses, and in accordance with the BOT's guidelines. Properties foreclosed, which have been received as a result of a debt/asset swap are recorded at the lower of the legally claimable value of the loan or the net realisable value of the foreclosed properties.

Losses on impairment are charged to profit or loss. Gains or losses on the sale of properties foreclosed are recognised only when such properties are sold.

4.11 Premises and equipment and depreciation

Land is stated at cost or reappraised value. Buildings are stated at cost or reappraised value less accumulated depreciation and allowance for impairment loss (if any). Equipment is stated at cost less accumulated depreciation and allowance for impairment loss (if any).

Depreciation is calculated by reference to their cost or reappraised value on a straight-line basis over the following estimated useful lives for each type of assets:

Buildings	-	50 years
Building improvement	-	10 years
Equipment	-	3 years 5 years 10 years and 25 years

No depreciation is determined for land and assets under construction/installation.

Premises are initially recorded at cost and then subsequently revalued by the independent appraisers to their fair value in accordance with the guidelines announced by the BOT. The Bank's policy is to revalue these assets every 3 - 5 years in order that their carrying value at the end of reporting period does not differ materially from their fair value.

Differences arising from revaluation are dealt with as follows:

- When the carrying value of asset is increased as a result of a revaluation, the increase is credited directly to other comprehensive income (loss) and the cumulative increase is recognised in shareholders' equity as "Revaluation surplus on assets", presented as a part of other components of shareholders' equity in statements of financial position. However, if the asset was previously devalued and the Bank used to recognise such a revaluation decrease as an expense in profit or loss, a revaluation increase from this revaluation is then recognised as a revenue to the extent that it reverses a revaluation decrease in respect of the same asset previously recognised as an expense.
- When the carrying value of asset is decreased as a result of a revaluation, the decrease is recognised as an expense in profit or loss. However, if the asset was previously revalued and still has the outstanding revaluation surplus left in "Revaluation surplus on assets", the revaluation decrease is then charged to the other comprehensive income (loss) to the extent that it does not exceed on amount already held in "Revaluation surplus on assets" in respect of the same assets.

Amortisation of the revaluation surplus on assets is charged directly against retained earnings.

The revaluation surplus on assets can neither be used to offset against deficit nor for dividend distribution.

An item of premises and equipment is derecognised upon disposal or when no future economic benefits are expected from its use or disposal. Any gain or loss arising on disposal of an asset (calculated as the difference between the net disposal proceeds and the carrying amount of the asset) is included in profit or loss when the asset is derecognised.

4.12 Leasehold rights

Leasehold rights are stated at cost less accumulated amortisation under the heading of "Other assets" in statements of financial position. Leasehold rights are amortised on a straight-line basis over the lease periods and the amortisation amounts are recognised as expenses in profit or loss.

^{32 |} UOB (THAI) ANNUAL REPORT 2017

(Continued)

4.13 Other intangible assets and amortisation

Other intangible assets are carried at cost less accumulated amortisation and allowance for impairment loss (if any).

Other intangible assets with finite lives are amortised on a systematic basis over the economic useful life and tested for impairment whenever there is an indication that the intangible asset may be impaired. The amortisation period and the amortisation method of such intangible assets are reviewed at least at each financial year-end. The amortisation expense is charged to profit or loss.

Other intangible assets with finite useful lives are application softwares, which have estimated useful lives of 10 years.

4.14 Provisions for other liabilities

Provisions for other liabilities are recognised when the Bank and its subsidiaries have a present obligation as a result of a past event and it is probable that an outflow of resources embodying economic benefits will be required to settle the obligation. In the event that the amount cannot be clearly identifiable, then an estimate of such obligation is made.

4.15 Impairment of assets

At each reporting date, the Bank and its subsidiaries perform impairment reviews in respect of an asset whenever events or changes in circumstances indicate that an asset may be impaired. An impairment loss is recognised when the recoverable amount of an asset, which is the higher of the asset's fair value less costs to sell and its value in use, is less than the carrying amount. In determining value in use, the estimated future cash flows are discounted to their present value using a pre-tax discount rate that reflects current market assessments of the time value of money and the risks specific to the asset. In determining fair value less costs to sell, an appropriate valuation model is used. These calculations are corroborated by a valuation model that, based on information available, reflects the amount that the Bank and its subsidiaries could obtain from the disposal of the asset in an arm's length transaction between knowledgeable, willing parties, after deducting the costs of disposal.

An impairment loss is recognised in profit or loss. However in cases where premises were previously revalued and the revaluation surplus was taken to equity, a part of such impairment loss is recognised in equity up to the amount of the revaluation surplus previously recognised.

In the assessment of asset impairment, if there is any indication that previously recognised impairment loss may no longer exist or may have decreased, the Bank and its subsidiaries estimate the asset's recoverable amount. A previously recognised impairment loss is reversed only if there has been a change in the assumptions used to determine the asset's recoverable amount since the last impairment loss was recognised. The increased carrying value of the asset attributable to a reversal of an impairment loss shall not exceed the carrying value that would have been determined had no impairment loss been recognised for the asset in prior periods. Such reversal is recognised in profit or loss unless the asset is carried at a revalued amount, in which case the reversal, which exceeds the carrying value that would have been determined, is treated as a revaluation increase.

4.16 Employee benefits

(a) Short-term benefits

Salaries, wages, bonuses and contributions to the social security fund are recognised as expenses when incurred.

Leave entitlements are recognised when they accrue to employees. Provision for leave entitlements is made based on contractual terms, with adjustment for expected attrition.

(b) Post-employment benefits

Defined contribution plans

The Bank, its subsidiaries and their employees established the provident funds under the Provident Fund Act B.E. 2530. According to the funds' regulations, every employee, after the probation period, is entitled to apply for membership. The employees contribute to the fund at the rate of 2%, 5%, 6%, 10% or 15% of their basic salary and the Bank and its subsidiaries contribute to the funds at the rate of 5% - 6% of their basic salary. The employees are entitled to the benefits upon termination of employment in accordance with the rules of the funds, except when termination of employment is due to violations of the rules and regulations of the Bank and its subsidiaries.

(Continued)

The funds set up by the Bank and its subsidiaries are managed independently by UOB Asset Management (Thailand) Co., Ltd. Therefore, these funds do not appear in the consolidated and separate statements of financial position.

The Bank's and its subsidiaries's contributions are recognised as expenses when incurred.

Defined benefit plan and other defined benefit plan

The Bank and its subsidiaries have severance payment obligations to employees upon retirement under labor law. The Bank and its subsidiaries treat these severance payments as the defined benefit plan. In addition, the Bank and its subsidiaries also has other long-term employment benefit scheme for employees of the Bank under the previous name of "Bank of Asia Public Co., Ltd.," who joined the Bank prior to 16 May 2005 and have been employed for at least 15 years, the benefits of which are based on the latest month's salary and the number of years of service. Employees will receive half of this other long-term employment benefits to be other long-term defined benefit plan.

The defined benefit plan obligations are determined by a professionally qualified independent actuary using the projected unit credit method.

Actuarial gains and losses arising from the defined benefit plan and other long-term benefit plan are recognised in other comprehensive income or loss.

4.17 Operating leases

Leases of assets where a significant portion of the risks and rewards of ownership are retained by the lessor are classified as operating leases. Operating lease payments are recognised as an expense in profit or loss on a straight line basis over the lease terms.

4.18 Share-based payments

The cost of the share-based payment plan of United Overseas Bank Limited ("major shareholder") will be invoiced by the major shareholder, and the Bank will record the invoiced amounts as a liability in statements of financial position, and recognise them as an expense in profit or loss over the vesting period as defined in the plan.

4.19 Income taxes

Income tax expenses represent the sum of corporate income taxes currently payable and deferred income taxes.

(a) Current income taxes

Current income taxes are provided in the accounts at the amount expected to be paid to the taxation authorities, based on taxable profits determined in accordance with tax legislation.

(b) Deferred income taxes

Deferred income taxes are provided on temporary differences between the tax bases of assets and liabilities and their carrying amounts at the end of each reporting period, using the tax rates enacted at the end of the reporting periods.

The Bank and its subsidiaries recognise deferred tax liabilities for all taxable temporary differences and recognise deferred tax assets for all deductible temporary differences including tax losses carried forward to the extent that it is probable that future taxable profit will be available against which such deductible temporary differences and tax losses carried forward can be utilised.

At each reporting date, the Bank and its subsidiaries review and reduce the carrying value of deferred tax assets to the extent that it is no longer probable that sufficient taxable profit will be available to allow all or a part of the deferred tax assets to be utilised.

The Bank and its subsidiaries record deferred tax directly to shareholders' equity if the taxes relate to items that are recorded directly to shareholders' equity.

^{34 |} UOB (THAI) ANNUAL REPORT 2017

(Continued)

4.20 Foreign currencies

The consolidated and separate financial statements are presented in Baht, which is also the Bank's and its subsidiaries' functional currency. Items included in the consolidated financial statements of each entity are measured using that functional currency.

Transactions in foreign currencies are translated into Baht at the exchange rates ruling at the dates of the transactions. Monetary assets and liabilities denominated in foreign currencies and commitments, which are limited to forward exchange contracts and currency swap contracts, outstanding at the end of reporting periods are translated into Baht at the exchange rates ruling by the BOT at the end of reporting periods.

Gains and losses on exchange are recognised in profit or loss.

4.21 Financial derivatives

Financial derivative contracts are recorded as commitments. At the end of the reporting periods, outstanding financial derivative contracts are valued at fair value with the changes in their fair value are recognised in profit or loss. The unrealised gains or losses on outstanding financial derivative contracts are presented as derivative assets or liabilities in the statements of financial position.

4.22 Interbank and money market items (Assets/Liabilities)

The Bank recognises and derecognises such items in the financial statements on the settlement dates.

4.23 Fair value measurement

Fair value is the price that would be received to sell an asset or paid to transfer a liability in an orderly transaction between buyer and seller (market participants) at the measurement date. The Bank and its subsidiaries apply a quoted market price in an active market to measure their assets and liabilities that are required to be measured at fair value by relevant financial reporting standards, except when there is no active market of an identical asset or liability or when a quoted market price is not available, the Bank and its subsidiaries measure fair value using valuation technique that are appropriate in the circumstances and maximise the use of relevant observable inputs related to assets and liabilities that are required to be measured at fair value.

All assets and liabilities for which fair value is measured or disclosed in the financial statements are categorised within the fair value hierarchy into three levels based on categories of input to be used in fair value measurement as follows:

Level 1 - Use of quoted market prices in an observable active market for such assets or liabilities

Level 2 - Use of other observable inputs for such assets or liabilities, whether directly or indirectly

Level 3 - Use of unobservable inputs such as estimates of future cash flows

At the end of each reporting period, the Bank and its subsidiaries determine whether transfers have occurred between levels within the fair value hierarchy for assets and liabilities held at the end of the reporting period that are measured at fair value on a recurring basis.

5. Significant accounting judgements and estimates

The preparation of financial statements in conformity with Financial Reporting Standards at times requires management to make subjective judgements and estimates regarding matters that are inherently uncertain. These judgements and estimates affect reported amounts and disclosures; and actual results could differ from these estimates. Significant judgements and estimates are as follows:

UOB (THAI) ANNUAL REPORT 2017 | 35

(Continued)

5.1 Allowance for doubtful accounts on loans to customers and accrued interest receivables

Allowance for doubtful accounts on loans to customers and accrued interest receivables is intended to adjust the value of loans and receivables for probable credit losses. The management uses judgement to establish allowance for doubtful accounts that may be incurred on outstanding loans to customers when there is any doubt about the debtor's capacity to repay the principal and/or the interest. The allowance for doubtful accounts is determined through a combination of specific debtor reviews, probability of default and estimation based on historical experiences, taking into accounts change in the value of collateral and current economic conditions, in accordance with the BOT's guidelines.

5.2 Fair value of financial instruments

In determining the fair value of financial instruments recognised in the statement of financial position that are not actively traded and for which quoted market prices are not readily available, the management exercised judgement, using a variety of valuation techniques and models. The input to these models is taken from observable markets, and includes consideration of credit risk (the Bank and its counterparties), liquidity, correlation and long-term volatility of financial instruments. Change in assumptions about these factors could affect the fair value recognised in the statement of financial position and disclosure of fair value hierarchy.

5.3 Allowance for impairment on investments

The Bank and its subsidiaries treat investments as impaired when there has been a significant or prolonged decline in the fair value below its cost or where other objective evidence of impairment exists. The determination of what is "significant" or "prolonged" requires management's judgement.

5.4 Recognition and derecognition of assets and liabilities

In considering whether to recognise or to derecognise assets or liabilities, the management is required to make judgement on whether risk and rewards of those assets or liabilities have been transferred, based on their best knowledge of the current events and arrangements.

5.5 Obligations under the defined benefit plan and other long-term benefit plan

Obligations under the defined benefit plan and other long-term benefit plan are determined based on actuarial techniques which involve, various assumptions, including discount rate, future salary incremental rate, staff turnover rate, mortality rate and inflation rates. Management exercises judgement to determine the appropriateness of these assumptions, based on their best knowledge of current events and arrangements.

5.6 Other intangible assets

The initial recognition and measurement of other intangible assets, and subsequent impairment testing, require management to make estimates of cash flows to be generated by the asset or the cash generating units and to choose a suitable discount rate in order to calculate the present value of those cash flows.

5.7 Litigation

The Bank has contingent liabilities as a result of litigation. The Bank's management has used judgement to assess of the results of the litigation and records the estimated loss that may incur under contingent liabilities as at the end of reporting periods.

5.8 Leases

In determining whether a lease is to be classified as an operating lease or financial lease, management is required to use judgement, taking into consideration terms and conditions of the arrangement to consider whether significant risk and rewards of ownership of the leased asset belong to the lessee or lessor.

5.9 Premises and equipment and depreciation

In determining depreciation of premises and equipment, the management is required to make estimates of the useful lives and residual values of premises and equipment and to review estimate useful lives and residual values when circumstance changes.

^{36 |} UOB (THAI) ANNUAL REPORT 2017

(Continued)

The Bank measures land and buildings at revalued amounts. Fair value from revaluation is determined by independent appraisers using market approach for land and depreciated replacement cost approach for buildings. The valuation involves certain assumptions and estimates as described in Note 14 to the financial statements.

In addition, the management is required to consider premises and equipment for impairment at the end of reporting period and record impairment losses when it is determined that their recoverable amount is lower than the carrying amount. This requires judgements regarding forecast of future revenues and expenses relating to the assets subject to the review.

5.10 Allowance for impairment on properties foreclosed

The Bank assesses allowance for impairment on properties foreclosed when their net realisable value is below their carrying value. The management uses judgement in estimating impairment loss, taking into account changes in the value of an asset, appraisal value, the type and quality of the asset, how long it is expected to take to dispose of the asset and changes in economic circumstances.

5.11 Deferred tax assets

Deferred tax assets are recognised for deductible temporary differences and unused tax losses to the extent that it is probable that taxable profit will be available against which the temporary differences and losses can be utilised. Significant management judgement is required to determine the amount of deferred tax assets that can be recognised, based upon the likely timing and level of estimate future taxable profits.

6. Regulatory rule related to capital fund

According to the BOT's Notification Sor Nor Sor 4/2556 and Sor Nor Sor 5/2556, commercial banks are required to disclose certain additional capital information for their position. The Bank will disclose such information as at 31 December 2017 in its website (www.UOB.co.th) by the end of April 2018. The Bank disclosed such information as at 31 December 2016 on 28 April 2017.

20

A RETAK

(Continued)

7. Interbank and money market items (Assets)

					(Unit: I	Million Baht)
		Consolida	ted and separ	ate financial stater	ments	
			As at 31 D	ecember		
		2017			2016	
	On demand	Term	Total	On demand	Term	Total
Domestic items						
The Bank of Thailand and the Financial						
Institutions Development Fund	1,852	2,700	4,552	2,859	1,600	4,459
Commercial banks	60	38,109	38,169	67	7,934	8,001
Specific financial institutions	-	41,000	41,000	-	19,930	19,930
Other financial institutions	1,000	910	1,910	301	50	351
Total	2,912	82,719	85,631	3,227	29,514	32,741
Add: Accrued interest receivables	1	21	22	-	5	5
Less: Deferred revenue	-	(5)	(5)	-	(7)	(7)
Allowance for doubtful accounts	(10)	(14)	(24)	(3)	(20)	(23)
Total domestic items	2,903	82,721	85,624	3,224	29,492	32,716
Foreign items						
US Dollar	615	232	847	3,625	648	4,273
Yen	51	-	51	17	-	17
EURO	267	-	267	61	2	63
Other currencies	277	375	652	137	191	328
Total	1,210	607	1,817	3,840	841	4,681
Less: Deferred revenue	-	(1)	(1)	-	-	-
Allowance for doubtful accounts	-	(2)	(2)	-	(1)	(1)
Total foreign items	1,210	604	1,814	3,840	840	4,680
Total domestic and foreign items	4,113	83,325	87,438	7,064	30,332	37,396

(Continued)

8. Derivatives assets/liabilities

As at 31 December 2017 and 2016, the Bank has notional amounts and fair value of derivatives held for trading classified by type of risk as follows:

									(Unit:	Million Baht)
-				Consoli	dated and sepa	arate financ	ial stateme	ents		
					As at 31	December				
			2017					2016		
	Fa	ir Value		al amounts o maining ma		Fai	r Value		al amounts o emaining ma	
Type of risk	Assets L	iabilities	Up to 1 year*	Over 1 year	Total	Assets	Liabilities	Up to 1 year*	Over 1 year	Total
Foreign exchange	6,092	5,917	635,778	5,517	641,295	8,708	8,196	755,242	28,792	784,034
Interest rate	1,513	1,598	121,927	257,745	379,672	1,462	1,559	136,059	237,703	373,762
Commodity derivatives	66	65	474	-	474	201	197	2,910	-	2,910
Credit value adjustments (CVA)	(14)	(11)	-	-	-	(36)	(21)	-	-	-
Total	7,657	7,569	758,179	263,262	1,021,441	10,335	9,931	894,211	266,495	1,160,706

* Including derivatives have maturity at call.

As at 31 December 2017 and 2016, the proportions, determined based on the notional amounts, of derivatives transactions classified by types of counterparties are as follows:

	(U	Init: Percentage)
	Consolidated and separate financ	ial statements
	As at 31 December	
Counterparty	2017	2016
Financial institutions	70.63	68.66
Companies in the group*	11.01	17.16
Others	18.36	14.18
Total	100.00	100.00

* Companies in the group mean United Overseas Bank Limited and companies in the United Overseas Bank Group of Companies.

(Continued)

9. Investments

9.1 Classified by types of investment

		(Unit: Million Baht)
	Consolidated and separate	financial statements
	As at 31 Dece	ember
	2017	2016
	Fair value/cost*	Fair value/cost*
Trading investments		
Government and state enterprises securities	11,110	2,551
Total trading investments	11,110	2,551
Available-for-sale investments		
Government and state enterprises securities	49,387	68,017
Private sector debt securities	-	235
Marketable domestic equity securities	2	269
Total available-for-sale investments	49,389	68,521
General investments		
Non-marketable domestic equity securities	119	119
Non-marketable foreign equity securities	1	15
Total	120	134
Less: Allowance for impairment loss	(81)	(88)
General investments - net	39	46
Investments - net	60,538	71,118

* Trading investments and available-for-sale investments are stated at fair value and general investments are stated at cost.

As at 31 December 2017, the Bank has commitments to purchase debt securities of Baht 1 million (31 December 2016: Baht 228 million) and commitments to sell debt securities of Baht 123 million as at 31 December 2016 (31 December 2017: Nil).

(Continued)

9.2 Classified by the remaining period to maturity of the debt securities

Investments in debt instruments, excluding those held for trading, are classified by remaining periods to maturity as follows:

			(Unit:	Million Baht)		
	Consolida	ated and separate	e financial statemen	ts		
		As at 31 Decer	nber 2017			
		Due wit	hin			
	l year 1 - 5 years Over 5 years To					
Available-for-sale securities						
Government and state enterprises securities	3,149	46,087	-	49,236		
Add: Allowance for revaluation	1	150	-	151		
Total	3,150	46,237	-	49,387		

			(Unit:	Million Baht)
	Consolida	ated and separate	e financial statemen	ts
		As at 31 Decen	nber 2016	
		Due wit	hin	
	1 year	1 - 5 years	Over 5 years	Total
Available-for-sale securities				
Government and state enterprises securities	37,264	30,817	-	68,081
Private sector debt securities	-	235	-	235
Add (less): Allowance for revaluation	21	(85)	-	(64)
Total	37,285	30,967	-	68,252

UOB (THAI) ANNUAL REPORT 2017 | 41

							Ū	Separate financial statements	al statements	
Company's name	Nature of business	Type of security	Paid-up share capital	capital	Percentage of shareholding	age Iding	Investments stated cost method	stated under ethod	Investments stated under Dividend income recognised cost method during the years ended	e recognised ars ended
			As at 31 December	ember	As at 31 December	ember	As at 31 December	ecember	31 December	mber
		I	2017	2016	2017	2016	2017	2016	2017	2016
			(Million Baht) (Million Baht)	lillion Baht)	(%)	(%)	(Million Baht)	(Million Baht)	(%) (Million Baht) (Million Baht) (Million Baht) (Million Baht)	(Million Baht)
Subsidiaries										
UOB Bullion and Futures	Liquidation	Ordinary shares	29	175	75.00	75.00	22	131	'	I
(Thai) Co., Ltd.										
UOB Services Co., Ltd.	Debt collection business	Ordinary shares	09	09	66.66	99.99	90	90	20	12
Total investments in subsidiaries	iaries						82	191	20	12
Less: Allowance for impairment loss	nent loss						(20)	(15)		
Investments in subsidiaries - net	- net						62	176		

×1.189.4

10. Investments in subsidiaries

Notes to Financial Statements (Continued)

(Continued)

11. Loans to customers and accrued interest receivables

11.1 Classified by loan type

	((Jnit: Million Baht)
	Consolidated and separate fina	ncial statements
	As at 31 Decemb	er
	2017	2016
Overdrafts	17,301	17,218
Loans	259,437	238,986
Trade bills	67,477	58,419
Hire-purchase receivables	1,271	1,147
Financial lease receivables	2,455	2,357
Others	2,652	580
Less: Deferred revenue	(573)	(293)
Loans to customers, net of deferred revenue	350,020	318,414
Add: Accrued interest receivables	1,126	902
Loans to customers, net of deferred revenue, and accrued		
interest receivables	351,146	319,316
Less: Allowance for doubtful accounts		
1. The BOT's minimum required provision		
- Individual approach	(4,299)	(3,662)
- Collective approach	(513)	(500)
2. Provision in excess of the BOT's		
minimum required rates	(5,185)*	(5,280)*
Loans to customers and accrued interest receivables - net	341,149	309,874

* Allowance for doubtful accounts includes a reserve for cyclical business factors, including economic factors, and other risk that may affect the quality of assets.

11.2 Classified by currencies and debtors' residency

					(Unit	: Million Baht)
		Consoli	dated and separa	ate financial state	ements	
			As at 31 D	ecember		
		2017			2016	
	Domestic	Overseas	Total	Domestic	Overseas	Total
Baht	338,943	230	339,173	307,187	204	307,391
US Dollar	9,070	859	9,929	9,258	1,054	10,312
Other currencies	918	-	918	711	-	711
Loans to customers, net of						
deferred revenue	348,931	1,089	350,020	317,156	1,258	318,414

20

(Continued)

11.3 Classified by types of business and loan classification

					(Unit	: Million Baht)
		Consolid	ated and separa	te financial state	ments	
			As at 31 Dece	mber 2017		
		Special	Sub-		Doubtful	
	Pass	mention	standard	Doubtful	of loss	Total
Agriculture and mining	1,154	33	16	-	6	1,209
Manufacturing and commerce	86,855	2,163	494	16	2,252	91,780
Real estate and construction	20,754	443	64	8	970	22,239
Public utilities and services	26,622	1,057	170	2	435	28,286
Housing loans	138,148	2,652	398	4	4,484	145,686
Others	58,254	1,175	368	284	739	60,820
loans to customers, net of						
deferred revenue	331,787	7,523	1,510	314	8,886	350,020

(Unit: Million Baht)

		Consolid	ated and separa	te financial state	ments	
			As at 31 Dece	mber 2016		
	Pass	Special mention	Sub- standard	Doubtful	Doubtful of loss	Total
Agriculture and mining	891	59	-	-	47	997
Manufacturing and commerce	77,543	1,393	327	109	2,259	81,631
Real estate and construction	17,859	749	398	-	839	19,845
Public utilities and services	26,251	359	101	4	483	27,198
Housing loans	126,670	2,092	861	672	1,605	131,900
Others	54,612	1,010	493	418	310	56,843
loans to customers, net of						
deferred revenue	303,826	5,662	2,180	1,203	5,543	318,414

(Continued)

11.4 Classified by loan classification in accordance with the Notification of the BOT

					(Uni	t: Million Baht)
		Consolid	lated and separ	ate financial sta	tements	
			As at 31 Dec	cember 2017		
				Net		
	Loans to			balance used		
	customers and accrued			in calculation of allowance	Loan loss	Allowance
	interest			for doubtful	provisioning	for doubtful
	receivables	Other claims	Total	accounts*	rates	accounts
					(%)	
The BOT's minimum required provision						
Pass	332,825	53	332,878	95,473	1	955
Special mention	7,611	2	7,613	2,241	2	45
Sub-standard	1,510	6	1,516	685	100	685
Doubtful	314	-	314	206	100	206
Doubtful of loss	8,886	11	8,897	2,938	100	2,938
Provision in excess of the BOT's						
minimum required rates **	-	-	-	-		5,185
Total	351,146	72	351,218	101,543		10,014

* Net balance used in calculation of allowance for doubtful accounts for pass and special mention loans is loan balance excluding accrued interest receivable but net of collateral. For sub-standard, doubtful and doubtful of loss loans, it is the debt balance (outstanding loan balance, net of deferred revenue but includes accrued interest receivables) after deducting the present value of expected future cash flows from debt collection or from collateral disposals.

** Allowance for doubtful accounts includes a reserve for cyclical business factors, including economic factors, and other risk that may affect the quality of assets.

	(Onit: Mittion Bant)					
	Consolidated and separate financial statements					
		As at 31 December 2016				
				Net		
	Loans to			balance used		
	customers and accrued interest	and accrued	and accrued of allowance		Loan loss provisioning	Allowance for doubtful
	receivables	Other claims	Total	accounts*	rates	accounts
					(%)	
The BOT's minimum required provision						
Pass	304,680	51	304,731	82,323	1	823
Special mention	5,710	1	5,711	1,693	2	34
Sub-standard	2,180	6	2,186	982	100	982
Doubtful	1,203	-	1,203	453	100	453
Doubtful of loss	5,543	9	5,552	1,886	100	1,886
Provision in excess of the BOT's						
minimum required rates **	-	-	-	-		5,280
Total	319,316	67	319,383	87,337		9,458

* Net balance used in calculation of allowance for doubtful accounts for pass and special mention loans is loan balance excluding accrued interest receivable but net of collateral. For sub-standard, doubtful and doubtful of loss loans, it is the debt balance (outstanding loan balance, net of deferred revenue but includes accrued interest receivables) after deducting the present value of expected future cash flows from debt collection or from collateral disposals.

** Allowance for doubtful accounts includes a reserve for cyclical business factors, including economic factors, and other risk that may affect the quality of assets.

(Unit: Million Baht)

(Continued)

As at 31 December 2017, allowance for doubtful accounts as shown in the tables above includes allowance for impairment on other claims, amounting to Baht 17 million (31 December 2016: Baht 16 million).

As at 31 December 2017 and 2016, the Bank classified unsecured consumer loans in accordance with the Notification of the BOT for non-performing loans (excluding receivables classified as pass and special mention), the allowance for doubtful accounts of which is determined using a collective approach, as follows:

			(Unit: Million Baht)
	Consolidate	ed and separate financial statem	ents
		As at 31 December 2017	
Overdue (Days)	Unsecured consumer loans	Loan loss provisioning rates (%)	Allowance for doubtful accounts
0 - 119	379	70 - 89	273
120 - 180	331	70 - 74	240
Total	710		513

(Unit: Million Baht)

	Consolidat	ed and separate financial stateme	ents
		As at 31 December 2016	
Overdue (Days)	Unsecured consumer loans	Loan loss provisioning rates (%)	Allowance for doubtful accounts
0 - 119	358	70 - 89	259
120 - 180	324	70 - 89	241
Total	682		500

11.5 Hire-purchase/financial lease receivables

As at 31 December 2017, the Bank has receivables under hire-purchase and financial lease agreements net of deferred revenue amounting to Baht 3,423 million (31 December 2016: Baht 3,231 million), which are mostly for vehicles and machines. The terms of the agreements are generally between 1 - 8 years and a majority of them charged fixed rates of interest.

				(Unit:	Million Baht)
	As at 31 December 2017				
	Amo	unts due under hi	re-purchase/fi	inancial lease agree	ments
	Less than 1 year	1 - 5 years	Over 5 years	Non performing loans	Total
Gross investments under hire-purchase/ financial lease agreements Less: Deferred revenue*	1,242	2,219	198	67	3,726 (303)
Present value of minimum payments required under hire-purchase/financial lease agreements Less: Allowance for doubtful accounts					3,423 (99)
Hire-purchase/financial lease receivables - net					3,324

* After deduction of deferred commission and initial direct costs on hire-purchases (if any)

(Continued)

				(Unit:	Million Baht)
		As	at 31 Decembe	r 2016	
	Amounts due under hire-purchase/financial lease agreements				ments
	Less than 1 year	1 - 5 years	Over 5 years	Non performing loans	Total
Gross investments under hire-purchase/ financial lease agreements Less: Deferred revenue*	1,269	2,121	20	94	3,504 (273)
Present value of minimum payments required under hire-purchase/financial lease agreements Less: Allowance for doubtful accounts					3,231 (114)
Hire-purchase/financial lease receivables - net					3,117

* After deduction of deferred commission and initial direct costs on hire-purchases (if any)

11.6 Non-accrual loans

The Bank had non-accrual loans, according to the BOT's criteria (NPLs and restructured NPLs under restructuring in process) as follows:

	(U	(Unit: Million Baht)		
	Consolidated and separate finance	Consolidated and separate financial statements		
	As at 31 December			
	2017	2016		
Non-accrual loans*	10,710	8,926		
Percentage of total loans**	2.48	2.57		

* Principal only

** Including interbank and money market loans

During the year ended 31 December 2017, the Bank sold non-performing loans with principal of Baht 1,423 million. Hence, the selling price in excess of the carrying values of non-performing loans was recognised in the statement of comprehensive income.

11.7 Troubled debt restructuring

During the years ended 31 December 2017 and 2016 the Bank entered into troubled debt restructuring agreements with debtors. The number of debtors and their debt balances before restructuring can be summarised below.

	(1	(Unit: Million Baht)		
	Consolidated and separate finar	ncial statements		
	For the years ended 31 December			
	2017	2016		
Debt balances before restructuring*	5,985	5,782		
Total number of restructured debtors	4,124	6,755		

* Principal only

UOB (THAI) ANNUAL REPORT 2017 | 47

(Continued)

The debtors restructured during the years ended 31 December 2017 and 2016 as referred to above can be classified by method of troubled debt restructuring as follows:

					(Un	it: Million Baht)
		Consolida	ted and separat	e financial stat	ements	
		For t	he year ended 3	1 December 20)17	
Type of restructuring	Number of restructured debtors	before	Type of assets	Fair value of assets	Debt balances after restructuring	Debt hair - cut loss per agreements
Modification of repayment terms	4,124	5,985	-	-	5,982	3
Total	4,124	5,985		-	5,982	3

(Unit: Million Baht)

			ted and separat he year ended 3			
Type of restructuring	Number of restructured debtors	Debt balances before restructuring	Type of assets	Fair value of assets	Debt balances after restructuring	Debt hair - cut loss per agreements
Modification of repayment terms	6,755	5,782	-	-	5,782	-
Total	6,755	5,782		-	5,782	-

The Bank recorded hair-cut losses on restructuring agreement for the years in relation to certain particular debtors against allowance for doubtful accounts rather than charged them to profit or loss since the Bank had already provided for allowance for doubtful accounts on those loans in full.

The debts restructured by means of modification of repayment term as referred to above during the years ended 31 December 2017 and 2016 can be classified by the repayment terms under the new restructuring agreements as follows:

	Consolidated a	Consolidated and separate financial statements			
	For the ye	ear ended 31 December 2	.017		
		Debt balances (Million Baht)		
	Number of restructured debtors	Before restructuring	After restructuring		
Repayment terms according to the new restructur	ring agreements:				
Not more than 5 years	3,402	2,598	2,595		
5 - 10 years	188	1,890	1,890		
10 - 15 years	149	469	469		
More than 15 years	385	1,028	1,028		
Total	4,124	5,985	5,982		

(Continued)

	Consolidated a	Consolidated and separate financial statements			
	For the ye	ar ended 31 December 2	016		
		Debt balances (Million Baht)		
	Number of restructured debtors	Before restructuring	After restructuring		
Repayment terms according to the new restruct	turing agreements:				
Not more than 5 years	6,107	3,185	3,185		
5 - 10 years	133	875	875		
10 - 15 years	213	827	827		
More than 15 years	302	895	895		
Total	6,755	5,782	5,782		

As at 31 December 2017 and 2016, the Bank had outstanding balances on the restructured debtors as follows:

	Consolidated and separat	(Unit: Million Baht) e financial statements
	Number of debtors	Debt balances after restructuring
Balances of restructured debtors as at 31 December 2017	14,693	18,227
Balances of restructured debtors as at 31 December 2016	15,502	15,172

As at 31 December 2017, the Bank had outstanding commitments to provide additional loans to restructured debtors amounting to Baht 436 million (31 December 2016: Baht 382 million).

12. Allowance for doubtful accounts

						(Unit: N	Aillion Baht)	
			Consolidated a	and separate fi	nancial statem	ents		
		For the year ended 31 December 2017						
	Pass	Special mention	Sub- standard	Doubtful	Doubtful of loss	Provision in excess of the BOT's minimum required rates*	Total	
Beginning balance	823	34	976	452	1,877	5,280	9,442	
Doubtful accounts	132	11	(296)	(246)	3,167	(95)	2,673	
Bad debts written off	-	-	-	-	(2,111)	-	(2,111)	
Others	-	-	(1)	-	(6)	-	(7)	
Ending balance	955	45	679	206	2,927	5,185	9,997	

* Allowance for doubtful accounts includes a reserve for cyclical business factors, including economic factors, and other risk that may affect the quality of assets.

** Allowance for doubtful accounts excludes allowance for impairment on other claims, amounting to Baht 17 million.

(Continued)

						(Unit: N	Aillion Baht)
			Consolidated a	and separate fi	nancial statem	ents	
			For the ye	ear ended 31 D	ecember 2016		
	Pass	Special mention	Sub- standard	Doubtful	Doubtful of loss	Provision in excess of the BOT's minimum required rates*	Total
Beginning balance	794	58	579	382	1,341	4,510	7,664
Doubtful accounts	29	(24)	399	70	2,186	770	3,430
Bad debts written off	-	-	-	-	(1,647)	-	(1,647)
Others	-	-	(2)	-	(3)	-	(5)
Ending balance	823	34	976	452	1,877	5,280	9,442

* Allowance for doubtful accounts includes a reserve for cyclical business factors, including economic factors, and other risk that may affect the quality of assets. ** Allowance for doubtful accounts excludes allowance for impairment on other claims, amounting to Baht 16 million.

13. Properties foreclosed

Properties foreclosed represent properties obtained from debtors as a result of debt restructuring or properties obtained as a result of a successful bid for the mortgaged assets of debtors at auction and including the owned premises of the closed branches awaiting for sale.

Under the debt restructuring agreements, in cases the debtors restructure their debts by means of asset swap, the Bank grants buy-back rights or first refusal rights to certain debtors for a certain period, at prices as agreed in the debt restructuring agreements. The buy-back prices are normally agreed to be the transfer prices of the properties on the restructuring dates or plus interest.

As at 31 December 2017 and 2016, properties foreclosed are summarised as follows:

	(Unit: Million Baht) Consolidated and separate financial statements For the year ended 31 December 2017					
Type of properties foreclosed	Beginning balance	Addition	Disposal	Ending balance		
Assets transferred in settlement of debts						
and assets from successful bids						
Immovable	2,278	60	(200)	2,138		
Movable	-	-	-	-		
Total properties foreclosed	2,278	60	(200)	2,138		
Less: Allowance for impairment	(1,866)	-	12	(1,854)		
Properties foreclosed - net	412	60	(188)	284		

(Continued)

			()	Unit: Million Baht)		
	Consolidated and separate financial statements For the year ended 31 December 2016					
Type of properties foreclosed	Beginning balance	Addition	Disposal	Ending balance		
Assets transferred in settlement of debts						
and assets from successful bids						
Immovable	2,265	132	(119)	2,278		
Movable	-	-	-	-		
Total properties foreclosed	2,265	132	(119)	2,278		
Less: Allowance for impairment	(1,857)	(35)	26	(1,866)		
Properties foreclosed - net	408	97	(93)	412		

As at 31 December 2017 and 2016, costs of immovable properties foreclosed were classified by external and internal appraisers as follows:

	(U	nit: Million Baht)	
	Consolidated and separate finance	cial statements	
	As at 31 December		
	2017	2016	
Properties foreclosed - immovable			
Appraised by external appraisers	2,108	2,245	
Appraised by internal appraisers	30	33	
Total	2,138	2,278	

(Continued)

14. Premises and equipment

14.1 Movements

				(Uni	t: Million Baht)
		Consolid	ated financial staten	nents	
	Revaluation b	basis	Cost ba	asis	
·	Land	Buildings	Building improvement and equipment	Assets under construction/ installation	Total
Cost/Revaluation					
As at 1 January 2016	5,898	1,139	4,767	210	12,014
Acquisitions	-	-	324	1,121	1,445
Transfer in (out)	(4)	(2)	395	(395)	(6)
Disposal and written off	-	-	(549)	-	(549)
As at 31 December 2016	5,894	1,137	4,937	936	12,904
Acquisitions	-	-	173	807	980
Transfer in (out)	-	950	681	(1,631)	-
Disposal and written off	-	(244)	(744)	-	(988)
As at 31 December 2017	5,894	1,843	5,047	112	12,896
Accumulated depreciation					
As at 1 January 2016	-	(12)	(3,552)	-	(3,564)
Depreciation charged for the year	-	(49)	(313)	-	(362)
Transfer out	-	1	-	-	1
Disposal and written off	-	-	528	-	528
As at 31 December 2016	-	(60)	(3,337)	-	(3,397)
Depreciation charged for the year	-	(279)	(392)	-	(671)
Disposal and written off	-	244	722	-	966
As at 31 December 2017	-	(95)	(3,007)	-	(3,102)
<u>Net book value</u>					
As at 31 December 2016	5,894	1,077	1,600	936	9,507
As at 31 December 2017	5,894	1,748	2,040	112	9,794
Depreciation included in profit or loss for 2016	the years ended 31 the years $\frac{1}{2}$	December			362
2017					671

5.2

(Continued)

		Separa	te financial stateme	nts	
	Revaluation t	oasis	Cost ba	asis	
	Land	Buildings	Building improvement and equipment	Assets under construction/ installation	Total
Cost/Revaluation					
As at 1 January 2016	5,898	1,139	4,742	210	11,989
Acquisitions	-	-	324	1,121	1,445
Transfer in (out)	(4)	(2)	395	(395)	(6)
Disposal and written off	-	-	(545)	-	(545
As at 31 December 2016	5,894	1,137	4,916	936	12,883
Acquisitions	-	-	164	807	971
Transfer in (out)	-	950	681	(1,631)	-
Disposal and written off	-	(244)	(733)	-	(977
As at 31 December 2017	5,894	1,843	5,028	112	12,877
Accumulated depreciation					
As at 1 January 2016	-	(12)	(3,535)	-	(3,547
Depreciation charged for the year	-	(49)	(311)	-	(360
Transfer out	-	1	-	-	1
Disposal and written off	-	-	524	-	524
As at 31 December 2016	-	(60)	(3,322)	-	(3,382)
Depreciation charged for the year	-	(279)	(388)	-	(667
Disposal and written off	-	244	710	-	954
As at 31 December 2017	-	(95)	(3,000)	-	(3,095
<u>Net book value</u>					
As at 31 December 2016	5,894	1,077	1,594	936	9,501
As at 31 December 2017	5,894	1,748	2,028	112	9,782
Depreciation included in profit or loss for	the years ended 31 the second	December			
2016					360
2017					667

Had the land and buildings been carried based on a historical cost basis, their net book value as at 31 December 2017 and 2016 would have been as follows:

	(L	Jnit: Million Baht)	
	Consolidated and separate financial statements As at 31 December		
	2017	2016	
Land			
Cost	1,888	1,888	
Buildings			
Cost	1,823	1,345	
Accumulated depreciation	(600)	(894)	
Net book value	1,223	451	

(Unit: Million Baht)

(Continued)

As at 31 December 2017, certain buildings and equipment items of the Bank and its subsidiaries were fully depreciated but are still in use. The historical costs or the reappraised values, before deducting accumulated depreciation, of those assets totalled Baht 2,028 million (31 December 2016: Baht 2,275 million) and The Bank only: Baht 2,024 million (31 December 2016: Baht 2,265 million).

14.2 Revaluation surplus on assets

Revaluation surplus on assets are surplus from revaluation of land and buildings. Their movements during the years are as follows:

	U)	nit: Million Baht)		
	Consolidated and separate finance	cial statements		
	For the years ended 31 De	For the years ended 31 December		
	2017	2016		
Beginning balances	4,685	4,718		
Amortisation for the years	(119)	(33)		
Ending balances	4,566	4,685		

Revaluation surplus on assets can neither be used to offset against deficit nor for dividend distribution.

Differences arising from revaluation on assets are recognised in accordance with the accounting policy as described in Note 4.11 to the financial statements.

During the year 2015, The Bank arranged for independent professional valuers to appraise the value of land and buildings on an asset-by-asset basis. The basis of the revaluation was as follows:

- Appraisal of land: Market comparison approach is used whereby the buying and selling prices for assets with similar characteristics are obtained.
- Appraisal of buildings: The depreciated replacement cost approach is used for buildings specifically used for the Bank's operation. The market comparison approach is used for general buildings whereby the buying and selling prices for assets with similar characteristics are obtained. The income approach is used for assets that generate income.

Key assumptions in the valuation, which are unobservable inputs generally, are summarised below:

	Assumptions used in revaluation	Result to fair value where as an increase in assumption value
Land price per square wah (Baht)	40,000 - 2,296,754	Increase in fair value (Market comparison Approach)
Building construction cost per square metre (Baht)	9,558 - 30,511	Increase in fair value (Depreciated replacement cost Approach)
Yield rate (%)	8	Decrease in fair value (Income Approach)

(Continued)

15. Other intangible assets

		(Unit: Million Bah			
	Co	nsolidated financial	statements		
	Application softwares	Assets in progress	Others	Total	
Cost					
As at 1 January 2016	2,544	43	2	2,589	
Acquisitions	174	94	-	268	
Transfer in (out)	81	(81)	-	-	
Written off	(69)	-	-	(69)	
As at 31 December 2016	2,730	56	2	2,788	
Acquisitions	169	92	-	261	
Transfer in (out)	79	(79)	-	-	
Written off	(44)	-	-	(44)	
As at 31 December 2017	2,934	69	2	3,005	
Accumulated amortisation					
As at 1 January 2016	(1,632)	-	-	(1,632)	
Amortisation for the year	(181)	-	-	(181)	
Written off	68	-	-	68	
As at 31 December 2016	(1,745)	-	-	(1,745)	
Amortisation for the year	(219)	-	-	(219)	
Written off	44	-	-	44	
As at 31 December 2017	(1,920)	-	-	(1,920)	
<u>Net book value</u>					
As at 31 December 2016	985	56	2	1,043	
As at 31 December 2017	1,014	69	2	1,085	
Remaining useful lives (years)	0 - 10	-	-		
Amortisation included in profit or loss for the 2016	years ended 31 December			181	
2017				219	

(Continued)

		(Unit: Million Bah				
		Separate financial sta	atements			
	Application softwares	Assets in progress	Others	Total		
Cost						
As at 1 January 2016	2,525	43	2	2,570		
Acquisitions	174	94	-	268		
Transfer in (out)	81	(81)	-	-		
Written off	(66)	-	-	(66)		
As at 31 December 2016	2,714	56	2	2,772		
Acquisitions	169	92	-	261		
Transfer in (out)	79	(79)	-	-		
Written off	(44)	-	-	(44)		
As at 31 December 2017	2,918	69	2	2,989		
Accumulated amortisation						
As at 1 January 2016	(1,621)	-	-	(1,621)		
Amortisation for the year	(179)	-	-	(179)		
Written off	66	-	-	66		
As at 31 December 2016	(1,734)	-	-	(1,734)		
Amortisation for the year	(217)	-	-	(217)		
Written off	44	-	-	44		
As at 31 December 2017	(1,907)	-	-	(1,907		
<u>Net book value</u>						
As at 31 December 2016	980	56	2	1,038		
As at 31 December 2017	1,011	69	2	1,082		
Remaining useful lives (years)	0 - 10	-	-			
Amortisation included in profit or loss for the	years ended 31 December					
2016				179		
2017				217		

As at 31 December 2017, certain items of other intangible assets of the Bank and its subsidiaries were fully amortised but are still in use. The historical costs, before deducting accumulated amortisation, of those assets totalled Baht 1,045 million (31 December 2016: Baht 855 million) and The Bank only: Baht 1,045 million (31 December 2016: Baht 855 million).

(Continued)

16. Deferred tax assets/liabilities and income tax expenses

16.1 Deferred tax assets/liabilities

The following table shows major components of deferred tax assets/liabilities as at 31 December 2017 and 2016.

							(Unit: Mil	lion Baht)
	Conso	lidated fina	ncial stateme	nts	Separate financial statements			
	Statements of financial position as at 31 December		Changes in o income for the year 31 Decer	taxes rs ended	Statements of financial position as at 31 December		Changes in deferre income taxes for the years ender 31 December	
	2017	2016	2017	2016	2017	2016	2017	2016
Deferred tax assets on:								
Allowance for impairment								
on properties foreclosed	371	373	(2)	2	371	373	(2)	2
Allowance for impairment and								
revaluation on assets	34	5	29	-	34	5	29	-
Allowance for impairment and								
revaluation on investments	25	26	(1)	-	25	26	(1)	-
Provisions for long-term								
employee benefits	321	314	7	(24)	320	312	8	(24)
Provisions for other liabilities	56	63	(7)	13	56	63	(7)	13
Unrealised losses on financial derivatives	1	3	(2)	(6)	1	3	(2)	(6)
Other receivables	10	9	1	(316)	10	9	1	(316)
Others	300	265	35	9	300	265	35	9
Total	1,118	1,058	60	(322)	1,117	1,056	61	(322)
Deferred tax liabilities on:								
Revaluation surplus on assets	913	937	24	6	913	937	24	6
Revaluation surplus on investments	30	25	(5)	74	30	25	(5)	74
Others	103	78	(25)	13	103	78	(25)	13
Total	1,046	1,040	(6)	93	1,046	1,040	(6)	93
Deferred tax assets - net	72	18			71	16		
Changes in deferred income taxes			54	(229)			55	(229)

(Continued)

Movements in the deferred tax assets (liabilities) during the years ended 31 December 2017 and 2016 are as follows:

			(Unit:	: Million Baht)
	Consolidated financial	statements	Separate financial s	statements
	For the years ended 31 December		For the years ended 31 December	
	2017	2016	2017	2016
Beginning balances	18	247	16	245
Changes in deferred income taxes				
Recognised in profit or loss	59	(274)	59	(274)
Recognised in retained earnings	1	-	1	-
Recognised in other comprehensive income or loss	(6)	45	(5)	45
Total changes in deferred income taxes for the years	54	(229)	55	(229)
Ending balances	72	18	71	16

16.2 Income tax expenses

Income tax expenses for the years ended 31 December 2017 and 2016 are made up as follows:

			(Unit:	Million Baht)
—	Consolidated financia	l statements	Separate financial	statements
		For the years ended 31 December		ended oer
	2017	2016	2017	2016
Current income taxes:				
Current income tax charge for the years	892	525	881	520
Adjustments in respect of corporate income				
taxes of previous year	40	(16)	40	(15)
Deferred income taxes:				
Relating to origination and reversal of temporary difference	es (59)	274	(59)	274
Income tax expenses reported in profit or loss	873	783	862	779

(Continued)

Reconciliation between income tax expenses and the product of accounting profits for the years ended 31 December 2017 and 2016 multiplied by the applicable tax rate are as follows:

			(Unit	: Million Baht)
	Consolidated financia	l statements	Separate financial	statements
	For the years ended 31 December		For the years 31 Decemb	
	2017	2016	2017	2016
Accounting profits before income tax expenses				
from continuing operations	4,403	4,387	4,363	4,374
Accounting profits (loss) before income tax expenses				
from discontinued operations	(4)	-	-	-
Accounting profits before income tax expenses	4,399	4,387	4,363	4,374
Applicable tax rate	20%	20%	20%	20%
Accounting profits before income tax expenses				
multiplied by applicable tax rate	880	877	873	875
Tax effects from:				
Adjustments in respect of corporate income				
taxes of previous year	40	(16)	40	(15)
Additional tax-deductible expenses	(64)	(88)	(64)	(88)
Tax effect on tax-exempted revenues	(5)	(4)	(5)	(4)
Tax effect on non-tax deductible expenses	21	11	21	11
Adjustment	1	3	(3)	-
Income tax expenses reported in profit or loss	873	783	862	779
Income tax expenses reported in profit or loss from				
continued operations	873	783	862	779
Income tax expenses reported in profit or loss from				
discontinued operations	-	-	-	-
	873	783	862	779

(Continued)

16.3 Components of other comprehensive income (losses) and related income taxes

					(Unit:	Million Baht)	
		Co	onsolidated fina	ncial statements			
	For the years ended 31 December						
		2017			2016		
	Before tax amount	Tax benefit (expense)	Net of tax amount	Before tax amount	Tax benefit (expense)	Net of tax amount	
Items to be recognised subsequently							
in profit or loss:							
Gains (losses) on revaluation of							
available-for-sale investments	28	(6)	22	(371)	74	(297	
Total items to be recognised							
subsequently in profit or loss	28	(6)	22	(371)	74	(297	
Items not to be recognised subsequently							
in profit or loss:							
Actuarial gains (losses) on defined benefit p	olans (1)	-	(1)	147	(29)	118	
Total items not to be recognised							
subsequently in profit or loss	(1)	-	(1)	147	(29)	118	
	27	(6)	21	(224)	45	(179	
					(Unit:	Million Baht)	
			Separate financ	ial statements			
		Fo	or the years end	ed 31 December			
	2017 2016						
	Before tax	Tax benefit	Net of tax	Before tax	Tax benefit	Net of tax	
	amount	(expense)	amount	amount	(expense)	amount	

Items to be recognised subsequently in profit or loss:						
Gains (losses) on revaluation of						
available-for-sale investments	28	(6)	22	(371)	74	(297)
Total items to be recognised						
subsequently in profit or loss	28	(6)	22	(371)	74	(297)
Items not to be recognised subsequently in profit or loss:						
Actuarial gains (losses) on defined benefit plans	(3)	1	(2)	145	(29)	116
Total items not to be recognised						
subsequently in profit or loss	(3)	1	(2)	145	(29)	116
	25	(5)	20	(226)	45	(181)

(Continued)

17. Discontinued operations

On 18 September 2017, an Extraordinary General Meeting of the Shareholders of UOB Bullion and Futures (Thai) Co., Ltd. ("a subsidiary" or "UOBFT") passed a resolution approving the dissolution of this company.

The Office of Securities and Exchange Commission have approved the cessation of the business operations of UOBFT and accepted the return of its derivatives brokerage license, in which effective on 2 November 2017.

On 2 November 2017, BOT acknowledged the removal of UOBFT from UOBT's Financial Group and allowed UOBT to continually hold 75% of issued and paid-up share capital in UOBFT until the liquidation process is completed.

On 20 November 2017, UOBFT registered its dissolution with the Ministry of Commerce and appointed the liquidator.

UOBFT partially returned its capital, totaling Baht 146 million, to shareholders including the Bank, proportionately to their shareholding. The Bank received the return of the capital totaling Baht 110 million on 27 November 2017.

In order to comply with Thai Financial Reporting Standards, operating results of UOBFT were presented in other comprehensive income and separately presented under the line item of "Profit (loss) for the year from discontinued operation - net of income taxes" in the consolidated statements of comprehensive income for the years ended 31 December 2017 and 2016. Hence, the transactions were summarised as follows:

	(Ս	Init: Million Baht)
	For the years ended 31 De	ecember
	2017	2016
Statement of comprehensive income		
Interest income	-	-
Interest expenses	-	-
Net interest income	-	-
Fees and service income	-	19
Fees and service expenses	-	3
Net fees and service income	-	16
Other operating income	-	-
Total operating income	-	16
Operating expenses		
Employee's expenses	4	10
Other expenses	-	6
Total operating expenses	4	16
Loss before income tax expenses	(4)	-
Income tax expenses	-	-
Loss from discontinued operations	(4)	-
Other comprehensive income		
Other comprehensive income from discontinued operations	-	-
Total other comprehensive loss from discontinued operations	(4)	-

UOB (THAI) ANNUAL REPORT 2017 | 61

20

TE TOWN AN YOU TAKE THE TOWN

(Continued)

Changes of operating assets and operating liabilities of UOB Bullion and Futures (Thai) Co., Ltd. which included in consolidated cash flows statements for the year ended 31 December 2017 are as follows:

	(Unit: Million Baht)
	2017
Operating assets decrease	
- Other assets	20
	20
Operating liabilities decrease	
Operating liabilities decrease - Accrued expense	(2)
	(2)

Cash flow information of UOB Bullion and Futures (Thai) Co., Ltd. for the years ended 31 December 2017 and 2016 are as follows:

	(U	nit: Million Baht)	
	2017	2016	
Net cash provided by (used in) operating activities	13	(3)	
Net cash used in investing activities	(37)	-	

18. Other assets

			(Unit:	Million Baht)	
-	Consolidated financial	As at 31 December		Separate financial statements As at 31 December	
-	As at 31 Decen				
	2017	2016	2017	2016	
Accrued income	396	650	396	651	
Suspense debtors	232	176	232	176	
Prepaid and deferred expenses	416	427	407	414	
Leasehold rights - net	46	53	46	53	
Other receivables from sold non-performing loans - net	708	-	708	-	
Others	715	473	715	472	
Total	2,513	1,779	2,504	1,766	
Less: Allowance for impairment	(142)	(115)	(142)	(115)	
Other assets - net	2,371	1,664	2,362	1,651	

(Continued)

19. Classified assets

				(Un	it: Million Baht)
		Separate	financial statemen	ts	
		As at	31 December 2017		
	Investments	Loans*	Properties foreclosed	Other assets	Total
Classification					
Pass	-	413,032	-	53	413,085
Special mention	-	7,523	-	2	7,525
Sub-standard	-	1,510	-	6	1,516
Doubtful	-	314	-	-	314
Doubtful of loss	102	8,886	1,828	135	10,951
Total	102	431,265	1,828	196	433,391

* Including interbank and money market loans.

				(Ur	it: Million Baht)
		Separate	financial statemer	its	
		As at	31 December 2016		
	Investments	Loans*	Properties foreclosed	Other assets	Total
Classification					
Pass	-	332,114	-	51	332,165
Special mention	-	5,661	-	1	5,662
Sub-standard	-	2,180	-	6	2,186
Doubtful	-	1,203	-	-	1,203
Doubtful of loss	212	5,543	1,831	108	7,694
Total	212	346,701	1,831	166	348,910

* Including interbank and money market loans.

20. Deposits

20.1 Classified by types of deposits

			(Un	it: Million Baht)
	Consolidated financi	al statements	Separate financial statements	
	As at 31 Dece	ember	As at 31 Dec	ember
	2017	2016	2017	2016
Current accounts	9,302	7,566	9,302	7,566
Savings accounts	199,334	179,416	199,400	179,466
Fixed deposits	161,532	136,877	161,577	137,049
Total	370,168	323,859	370,279	324,081

(Continued)

20.2 Classified by currencies and depositors' residency

					(Unit	: Million Baht)
		С	onsolidated fina	ncial statements		
			As at 31 D	ecember		
		2017			2016	
	Domestic	Overseas	Total	Domestic	Overseas	Total
Baht	354,382	9,234	363,616	306,598	9,735	316,333
US Dollar	5,117	602	5,719	6,386	398	6,784
Others	326	507	833	398	344	742
Total	359,825	10,343	370,168	313,382	10,477	323,859

(Unit: Million Baht)

			Separate financ	ial statements					
		As at 31 December							
		2017			2016				
	Domestic	Overseas	Total	Domestic	Overseas	Total			
Baht	354,493	9,234	363,727	306,820	9,735	316,555			
US Dollar	5,117	602	5,719	6,386	398	6,784			
Others	326	507	833	398	344	742			
Total	359,936	10,343	370,279	313,604	10,477	324,081			

21. Interbank and money market items (Liabilities)

					(Unit:	Million Baht)				
	Consolidated and separate financial statements									
			As at 31 E	December						
		2017			2016					
	On demand	Term	Total	On demand	Term	Total				
Domestic items										
The Bank of Thailand and the Financial										
Institutions Development Fund	-	1,308	1,308	-	2,050	2,050				
Commercial banks	29	-	29	77	-	77				
Specific financial institutions	-	2,547	2,547	-	2,612	2,612				
Other financial institutions	10,364	1,046	11,410	6,589	1,161	7,750				
Total domestic items	10,393	4,901	15,294	6,666	5,823	12,489				
Foreign items										
US Dollar	9	34,789	34,798	3,616	20,065	23,681				
Yen	-	72	72	9	154	163				
Euro	-	898	898	1	-	1				
Other currencies	1,062	-	1,062	535	18	553				
Total foreign items	1,071	35,759	36,830	4,161	20,237	24,398				
Total domestic and foreign items	11,464	40,660	52,124	10,827	26,060	36,887				

(Continued)

22. Debts issued and borrowings

As at 31 December 2017 and 2016, debts issued and borrowings comprised subordinated debentures and senior debentures. They are classified by type of securities, maturity and interest rate as follows:

					(Unit: N	1illion Baht)
	Cor	nsolidated and separate f	inancial state	ements		
		As at 31 Decemb	er 2017			
		Interest rate			Amount	
Туре	Maturity	per annum	Currency	Domestic	Foreign	Total
		(%)				
Subordinated Debentures	25 Mar 2023	Floating rate of	USD	-	5,556	5,556
		3-month				
		LIBOR + 1.76				
Subordinated Debentures	20 Sep 2027	3.56	THB	6,000	-	6,000
Senior Debentures	15 Mar 2019 and 15 Mar 2021	1.85 - 2.16	THB	10,000	-	10,000
Total				16,000	5,556	21,556
					(Unit: N	1illion Baht)

	Consolidated and separate financial statements								
		As at 31 Decemb	er 2016						
		Interest rate			Amount				
Туре	Maturity	per annum	Currency	Domestic	Foreign	Total			
Subordinated Debentures	25 Mar 2023	(%) Floating rate of 3-month	USD	-	6,091	6,091			
Senior Debentures	22 May 2017 - 15 Mar 2021	LIBOR + 1.76 1.85 - 3.24	ТНВ	12,500	-	12,500			
Total				12,500	6,091	18,591			

Subordinated debentures

Subordinated Debenture No. 1/2013

On 25 March 2013, the Bank issued Subordinated Debenture No.1/2013, amounting to USD 170 million, to United Overseas Bank Limited. The debentures have a tenor of 10 years and bear interest at a floating rate equal to 3-month LIBOR + 1.76% per annum, and the Bank has the right to make early redemption, as approved by the BOT. The debentures have loss absorption features that will come into effect at the point of non-viability, in accordance with the BOT guidelines laid down with reference to Basel III framework.

On 2 May 2013, the BOT granted an approval for the Bank to count proceeds received from the issue of the above subordinated debentures for an amount of Baht 4,973 million as a part of its Tier 2 capital, in accordance with the conditions specified in the BOT's notifications regarding the Basel III framework.

On 16 January 2018, the BOT granted an approval for the Bank to early redeem the above subordinated debenture after the fifth year of the issuance date. In this regard, The Bank has to comply with the conditions specified in the BOT's notifications.

Subordinated Debenture No. 1/2017

On 20 September 2017, the Bank issued Subordinated Debenture No.1/2017 amounting to Baht 6,000 million, via private placement to institutional and high net worth investors. The debentures have a tenor of 10 years and bear interest at 3.56% per annum, and the Bank has the right to make early redemption, as approved by the BOT. The debentures have loss absorption features that will come into effect at the point of non-viability, in accordance with the BOT guidelines laid down with reference to Basel III framework.

NAME AND AN ADDRESS OF A DESCRIPTION OF A DESCRIPANTE A DESCRIPANTE A DESCRIPANTE A DESCRIPTION OF A DESCRIP

(Continued)

On 2 November 2017, the BOT granted an approval for the Bank to count proceeds received from the issue of the above subordinated debentures for an amount of Baht 6,000 million as a part of its Tier 2 capital effective 20 September 2017 onwards, in accordance with the conditions specified in the BOT's notifications regarding the Basel III framework.

Senior debentures

On 22 May 2014, the Bank issued the unsecured senior debenture without debenture holder representatives amounting to Baht 6,000 million, via private placement to institutional investors. The debentures have a tenor of 2-3 years and interest is payable semi-annually. Of those debentures, Baht 3,500 million bear interest at a fixed rate of 2.92% per annum and mature in 2016, and another Baht 2,500 million bear interest at a fixed rate of 3.24% per annum and mature in 2017.

On 15 March 2016, the Bank issued the unsecured senior debentures without debenture holder representatives amounting to Baht 10,000 million, via private placement to institutional investors established under Thai Law. The debentures have a tenor of 3-5 years and interest is payable semi-annually. Of those debentures, Baht 5,000 million bear interest at a fixed rate of 1.85% per annum and mature in 2019, and another Baht 5,000 million bear interest at a fixed rate of 2.16% per annum and mature in 2021.

23. Provisions for long-term employee benefits

Changes in provisions for long-term employee benefits for the years ended 31 December 2017 and 2016 can be summarised as follows:

			(Unit:	Million Baht)	
	Consolidated financial	statements	Separate financial statements For the years ended 31 December		
	For the years en 31 Decembe				
	2017	2016	2017	2016	
Provisions for long-term employee benefits					
at beginning of the year	1,572	1,688	1,562	1,678	
Recognised in profit or loss:					
Current service cost	113	126	111	124	
Interest cost	43	46	43	46	
Total benefits recognised in profit or loss	156	172	154	170	
Recognised in other comprehensive income:					
Actuarial (gains) losses arising from					
Demographic assumption changes	(43)	(5)	(42)	(5)	
Financial assumption changes	69	(128)	69	(126)	
Experience adjustments	(24)	(14)	(24)	(14)	
Total benefits recognised in other comprehensive					
income or loss	2	(147)	3	(145)	
Employee benefits paid during the year	(118)	(141)	(118)	(141)	
Decrease from disposal of subsidiary company	(1)	-	-	-	
Employee transferal in	-	-	1	-	
Provisions for long-term employee benefits					
at end of the year	1,611	1,572	1,602	1,562	

The Bank and its subsidiaries expect to pay long-term employee benefits during the next year amounting to Baht 99 million (31 December 2016: Baht 120 million) and The Bank only: Baht 99 million (31 December 2016: Baht 120 million).

As at 31 December 2017, the weighted average duration of the Bank's and its subsidiaries' long-term employee benefit obligation is 9.6 years (31 December 2016: 10.6 years) and The Bank only: 9.6 years (31 December 2016: 10.6 years).

(Continued)

The principal assumptions used in determining employee benefits under retirement plans can be summarised as follows:

	(Unit: Percentage per ye		
	Consolidated ar separate financial stat		
	As at 31 Decemb	er	
	2017	2016	
Future salary incremental rates (depending on age)	4 - 7.5	4 - 6.5	
Turnover rates (depending on age)	1 - 30	1 - 28	
Average discount rate	2.5485	2.9534	
Mortality development rate	3	3	

Sensitivity analysis for principal assumptions that affect provisions for long-term employee benefits as at 31 December 2017 and 2016 are summarised below:

							(Unit: M	Iillion Baht)
			Cons	olidated fina	ncial stateme	ents		
				As at 31 Dece	ember 2017			
	Sala	ary					Mort	,
	increme	ntal rate	Turnov	er rate	Discour	it rate	developn	nent rate
	Increased by 1%	Decreased by 1%	Increased by 20%	Decreased by 20%	Increased by 1%	Decreased by 1%	Increased by 1%	Decreased by 1%
Increase (decrease) in provisions for								
long-term employee benefits	113	(103)	(41)	47	(104)	117	1	(1)
							(Unit: N	1illion Baht)
			Cons	olidated fina	ncial stateme	ents		
				As at 31 Dece	ember 2016			
	Sala						Mort	,
	increme		Turnov		Discour		developn	
	Increased by 1%	Decreased by 1%	Increased by 20%	Decreased by 20%	Increased by 1%	Decreased by 1%	Increased by 1%	Decreased by 1%
Increase (decrease) in provisions for								
long-term employee benefits	121	(109)	(35)	39	(109)	124	2	(2)
							(Unit: N	1illion Baht)
			Se	parate financ	ial statement	s		
				As at 31 Dece	ember 2017			
	Sala	·					Mort	
	increme		Turnov	er rate	Discour		developn	
	Increased by 1%	Decreased by 1%	Increased by 20%	Decreased by 20%	Increased by 1%	Decreased by 1%	Increased by 1%	Decreased by 1%
Increase (decrease) in provisions for								
long-term employee benefits	112	(102)	(40)	46	(103)	116	1	(1)

(Continued)

							(Unit: N	Aillion Baht)
			Se	parate financi	al statement	:s		
				As at 31 Dece	mber 2016			
		Salary incremental rate Turnover			Discour	nt rate	Mor developr	ality nent rate
	Increased by 1%	Decreased by 1%	Increased by 20%	Decreased by 20%	Increased by 1%	Decreased by 1%	Increased by 1%	Decreased by 1%
Increase (decrease) in provisions for long-term employee benefits	119	(107)	(34)	38	(108)	122	2	(2)

24. Provisions for other liabilities

	(Unit: Million Bah					
	Consolidated and separate financial statements					
	For the year	ended 31 December 2017				
		Obligation for				
	Contingencies	litigation cases	Total			
Beginning balances	225	86	311			
Increase (decrease) in estimation during the year	(33)	25	(8)			
Paid during the year	-	(25)	(25)			
Ending balances	192	86	278			

	(Unit: Million Ba Consolidated and separate financial statements					
	For the year ended 31 December 2016					
	Obligation for					
	Contingencies	litigation cases	Total			
Beginning balances	157	94	251			
Increase in estimation during the year	68	-	68			
Paid during the year	-	(8)	(8)			
Ending balances	225	86	311			

25. Other liabilities

			(Unit	: Million Baht)	
	Consolidated financial	Consolidated financial statements		Separate financial statements	
	As at 31 December		As at 31 December		
	2017	2016	2017	2016	
Suspense creditors and accounts payable - others	1,718	1,239	1,733	1,252	
Deferred revenues	731	797	731	797	
Accrued interest expenses	670	649	671	649	
Others	439	373	438	372	
Total	3,558	3,058	3,573	3,070	

(Continued)

26. Other components of equity

	(U	(Unit: Million Baht) Consolidated and separate financial statements As at 31 December		
	Consolidated and separate finan			
	As at 31 Decembe			
	2017	2016		
Revaluation surplus on assets	4,566	4,685		
Revaluation surplus on available-for-sale investments				
Revaluation surplus on available-for-sale investments				
Debt instruments	151	41		
Equity instruments	-	188		
Total	151	229		
Revaluation deficit on available-for-sale investments				
Debt instruments	-	(104)		
Equity instruments	(1)	(2)		
Total	(1)	(106)		
Total revaluation surplus on available-for-sale investments	150	123		
Total other components of equity	4,716	4,808		
Less: income taxes	(943)	(962)		
Other components of equity - net of income taxes	3,773	3,846		

27. Statutory reserve

Pursuant to Section 116 of the Public Company Limited Act B.E. 2535, the Bank is required to set aside to a statutory reserve at least 5% of its net profits, after deducting any balance of deficit brought forward (if any), until such reserve reaches 10% of the Bank's registered share capital. The statutory reserve is not available for dividend distribution.

28. Capital funds

The primary objective of the Bank's capital management is to maintain an optimal level of capital. Policies, which are approved by the Bank's Board of Directors and overseen by the Bank's senior management, are set to ensure that the capital maintenance is in accordance with the BOT's requirements and at an appropriate and adequate level to support the business growth within the acceptable level of risk and to maintain the good credit rating.

UOB (THAI) ANNUAL REPORT 2017 | 69

(Continued)

The Capital Funds and Capital Adequacy Ratio of the Bank as at 31 December 2017 and 2016 in accordance with the BOT's requirements with reference to Basel III framework consist of the followings:

	((Unit: Million Baht) Separate financial statements As at 31 December		
	Separate financial stat			
	As at 31 Decemb			
	2017	2016		
Tier 1 Capital				
Common Equity Tier 1 (CET1)				
Paid-up share capital	24,857	24,857		
Statutory reserve	1,135	955		
Retained earnings after appropriation	20,197	16,859		
Other components of equity	3,740	3,845		
Less: Deduction items from Common Equity Tier 1	(947)	(660)		
Total Tier 1 Capital	48,982	45,856		
Tier 2 Capital				
Subordinated debentures	10,973	4,973		
Provision for assets classified as normal and surplus of provision	1,491	1,502		
Total Tier 2 Capital	12,464	6,475		
Total Capital Funds	61,446	52,331		

				(Unit: Percentage)
	Separate financial statements As at 31 December			
	BOT Minimum Requirement and Conservation	BOT Minimum Requirement and Conservation		
	Capital Adequacy Ratio	Buffer*	The Bank	Buffer*
Common Equity Tier 1 to risk-weighted assets	5.75	16.05	5.125	16.01
Tier 1 Capital Funds to risk-weighted assets	7.25	16.05	6.625	16.01
Total Capital Funds to risk-weighted assets	9.75	20.14	9.125	18.27

* According to BOT's Basel III framework, the Bank is required to maintain Common Equity Tier 1 of at least 2.5% of total risk-weighted assets, as a capital buffer, in addition to minimum capital ratio. This capital buffer ("Conservation buffer") will gradually increase at least 0.625% a year starting from 1 January 2016 until the ratio of at least 2.5% is reached on 1 January 2019.

29. Share-based payment plan for the Bank's senior management

The Bank's Board of Directors Meeting No. 573 approved a resolution to join the share-based payment plan ("the Plan") under Long Term Incentives Plan (LTI) with compensation in the form of restricted shares (RS) and share appreciation rights (SAR) of United Overseas Bank Limited ("major shareholder") is awarded to selected senior managements. The selection criteria indicated by the Nomination and Compensation Committee (NCC) of the Bank, considering from several factors such as individual performance, potential, leadership skills, job level and market competitive.

AR HUTTLAR HURT

(Continued)

Details of the plan are below:

- (a) Restricted Shares (RS), represent ordinary shares of United Overseas Bank Limited that participants will be entitled to receive upon fulfilment of certain time and performance conditions. Upon vesting, participants will receive United Overseas Bank Limited's shares represented by the restricted shares as per the plan's rules.
- (b) Share Appreciation Rights (SAR) are the rights to receive a number of United Overseas Bank's Limited shares equivalent in value to the difference between the prevailing market value and the grant value of the shares of the major shareholder multiplied by number of SAR as per the Plan's rules and divided by the prevailing market value of the shares of the major shareholder. Upon vesting of the SAR, participants have up to six years from the grant date to exercise their rights.

Since 2014, Long Term Incentives Plan has been replaced by Executive Equity Plan (EEP) whereby under the EEP there remains remunerations in the form of RS as mentioned in (a) whilst remunerations in the form of SAR as mentioned in (b) were ceased from 2014 onwards. However, any SAR previously granted under LTI would still remain enforced until SAR expired in 2014 or their exercise rights expire in 2019.

For the year ended 31 December 2017, the Bank recorded Baht 64 million (2016: Baht 65 million) for the above plan as expenses and also recorded such obligations by the same amount as liabilities. As at 31 December 2017, the Bank has obligations of Baht 96 million (31 December 2016: Baht 87 million) which were presented as a part of other liabilities.

30. Commitments and contingent liabilities

30.1 Commitments

(Unit: Million Ba		
Consolidated and separate financial stateme		
As at 31 Decembe	er	
2017	2016	
2,984	4,219	
3,204	4,185	
1,318	1,347	
4,037	2,613	
24,711	24,508	
9,516	3,833	
26,476	23,231	
12,767	9,560	
85,013	73,496	
-	Consolidated and separate fina As at 31 Decemb 2017 2,984 3,204 1,318 4,037 24,711 9,516 26,476 12,767	

(Continued)

30.2 Operating lease commitments

As at 31 December 2017 and 2016, the Bank and its subsidiaries had land and building lease agreements for branch offices and vehicles lease agreements, for which the lease terms range from 1 - 30 years and are renewable. The Bank and its subsidiaries also have committed to pay future rental payments which can be summarised as follows:

		(Unit:	Million Baht)
	Consolidated	and separate financial st	atements
	A	s at 31 December 2017	
	Land and building rental agreements	Vehicle lease agreements	Total
Payment terms			
Within 1 year	245	37	282
1 - 5 years	291	37	328
More than 5 years	37	-	37
Total	573	74	647

		(Unit:	Million Baht)			
	Consolidated	Consolidated and separate financial statements				
	A	s at 31 December 2016				
	Land and building rental agreements	Vehicle lease agreements	Total			
Payment terms						
Within 1 year	251	39	290			
1 - 5 years	316	64	380			
More than 5 years	49	-	49			
Total	616	103	719			

30.3 Commitments under a bancassurance agreement

On 31 January 2010, the UOB Group and the Bank signed a business partner agreement (Bancassurance Agreement) with life insurance group. Under the agreement, the Bank received a sum of the fees in advance with the commitment to the agreement for 12 years from the date of the agreement, the Bank therefore amortises such fees as revenue over the term of the agreement and presents the fees received in advance under "Other liabilities - deferred revenue", as disclosed in Note 25 to the financial statements.

30.4 Other commitments

As at 31 December 2017, the Bank has contractual commitments in respect to construction of office buildings and the purchase of information technology systems as well as other agreements under the Bank's projects. The outstanding balances of such contractual commitments were approximately Baht 232 million (31 December 2016: Baht 760 million) and the Bank also has commitments to pay the service fees in relation to service contracts amounting to Baht 166 million (31 December 2016: Baht 110 million).

As at 31 December 2017, the Bank has commitments in relation to various "to-sell and to-purchase" agreements for its foreclosed properties, the carrying value of which was Baht 3 million (31 December 2016: Baht 5 million). As at 31 December 2017, the Bank has commitments to purchase the foreclosed properties amounting to Baht 83 million (31 December 2016: Baht 94 million).

^{72 |} UOB (THAI) ANNUAL REPORT 2017

(Continued)

31. Assets placed as collateral

	(Unit: Million Bah		
	Consolidated and separate final	ncial statements	
	Carrying value		
	As at 31 December		
	2017	2016	
Government bonds			
Placed as collateral for Intraday Liquidity Facilities with the BOT	13,829	11,597	
Placed as collateral against borrowing from the BOT	1,800	-	
Placed as collateral for hedging of settlement risk	3,911	3,876	
Placed as collateral for government departments	73	73	

32. Litigation

In the course of normal business operation of the Bank, the Bank has been sued under various labor and civil lawsuits, including torture cases. Under these lawsuits, claims against the Bank as at 31 December 2017 totaled Baht 800 million (31 December 2016: Baht 984 million). The Bank's management has exercised their judgement to the possible losses to the Bank and recorded the amount under "Provisions for other liabilities" as described in Note 24 to the financial statements and believe that should the outcome of the lawsuits be finalised, there will not be a material impact to the Bank's financial position or operating performance.

33. Related party transactions

33.1 Significant of related party transactions

Related parties comprise individuals or enterprises that control, or are controlled by, the Bank and its subsidiaries, whether directly or indirectly, or which are under common control with the Bank and its subsidiaries.

They also include associated company, and individuals or enterprises which directly or indirectly own a voting interest in the Bank and its subsidiaries that gives them significant influence over the Bank and its subsidiaries, key management personnel, directors and officers with authority in the plan and the direction of the Bank's and its subsidiaries operations, together with close family members of such persons and companies which are controlled and influenced by them, whether directly or indirectly.

During the years, the Bank had significant business transactions with its subsidiaries, related companies (related by ways of shareholding and/or common shareholders and/or common directors) and related persons (Directors and Senior Management who are in the level of Executive Director upwards, and their close family members). These transactions have been concluded on commercial terms and based agreed upon in the ordinary course of business between the Bank, and those parties. Interest rates on loans to employees are calculated based on the Bank's employee welfare rule.

As at 31 December 2017, the Bank has outstanding staff welfare loans to executives from level of Executive Director upwards of Baht 24 million (31 December 2016: Baht 28 million) and also has general loans to Senior Management and their close family members with the outstanding balance of Baht 28 million (31 December 2016: Baht 40 million) and the average outstanding balance of Baht 28 million (31 December 2016: Baht 34 million).

In addition, as at 31 December 2017, the Bank also has deposits of Baht 82 million (31 December 2016: Baht 103 million) taken from related persons, including their close family members.

AN HALFTAN HALFTAN

UOB (THAI) ANNUAL REPORT 2017 | 73

(Continued)

Significant transactions, income and expenses incurred with related parties (apart from those disclosed in the other notes to financial statements) for the years ended 31 December 2017 and 2016 are summarised below.

					(Unit: N	1illion Baht)	
	Consolidated financial statements						
		For	the years end	ded 31 December	r		
		2017			2016		
	Related companies	Group of major shareholder (UOB)	Total	Related companies	Group of major shareholder (UOB)	Total	
Interest income	24	8	32	4	2	6	
Interest expenses	7	456	463	6	257	263	
Fees and service income	3	677	680	-	465	465	
Fees and service expenses	-	-	-	-	1	1	
Net gains on trading and foreign							
exchange transactions	-	6,783	6,783	-	206	206	
Other operating income	-	1	1	-	-	-	
Data processing charges	-	672	672	-	623	623	
Other expenses	-	85	85	-	55	55	

(Unit: Million Baht)

								/		
	Separate financial statements For the years ended 31 December									
		2017	1			201	6			
			Group				Group			
			of major				of major			
		Related sh				Related sh				
	Subsidiaries	companies	(UOB)	Total	Subsidiaries	companies	(UOB)	Total		
Interest income	-	24	8	32	-	4	2	6		
Interest expenses	2	7	456	465	2	6	258	266		
Fees and service income	8	3	677	688	9	1	452	462		
Fees and service expenses	165	-	-	165	151	-	-	151		
Net gains on trading and foreign										
exchange transactions	-	-	6,783	6,783	-	-	206	206		
Dividend income	20	-	-	20	12	-	-	12		
Other operating income	7	-	1	8	7	-	-	7		
Premises and equipment expenses	(2)	-	-	(2)) (2)	-	-	(2)		
Data processing charges	-	-	672	672	-	-	623	623		
Other expenses	-	-	85	85	-	-	55	55		

In addition, for the year ended 31 December 2017, the Bank incurred Baht 153 million (31 December 2016: Baht 193 million) on software development payable to United Overseas Bank Limited, which is its major shareholder.

(Continued)

33.2 Remunerations to directors and senior management

For the years ended 31 December 2017 and 2016, remunerations payable to the Bank's and its subsidiaries' directors and senior management, who are key management personnel with authority and responsibility, whether direct or indirect, for planning, direction and controlling the operations of the Bank and its subsidiaries, are consisted of monthly remunerations, salaries, provident fund contributions and long-term benefits as follows:

			(Unit:	Million Baht)
	Consolidated financial	statements	Separate financial s	tatements
	For the years ended 31 December		For the years ended 31 December	
	2017	2016	2017	2016
Short-term employee benefits	405	366	401	362
Post-employment benefits	23	24	23	24
Share-based payments	64	65	64	65
Total	492	455	488	451

33.3 Outstanding balances

The outstanding balances of significant related party transactions as at 31 December 2017 and 2016 are as follows:

			(L	Jnit: Million Baht)		
	Consolidated financial statements					
		Major share	eholders			
	Related I Companies	United Overseas Bank Limited	United Overseas Bank Group of Companies	Total		
Average outstanding loans to customers	472	-	-	472		
Outstanding loans to customers	392	-	-	392		
Interbank and money market items (assets)	-	447	3	450		
Derivatives assets	-	1,394	-	1,394		
Deposits and other assets	-	1	81	82		
Commitments	452	117,267	67	117,786		
Deposits	333	-	-	333		
Interbank and money market items (liabilities)	633	36,125	1,177	37,935		
Derivatives liabilities	-	653	-	653		
Debt issued and borrowings	-	5,556	-	5,556		
Other liabilities	-	1,201	1	1,202		

(Continued)

			(U	nit: Million Baht)
		cial statements		
		As at 31 Decer	mber 2016	
		holders		
	Related Companies	United Overseas Bank Limited	United Overseas Bank Group of Companies	Total
Average outstanding loans to customers	428	-	-	428
Outstanding loans to customers	424	-	-	424
Interbank and money market items (assets)	-	828	7	835
Derivatives assets	-	412	-	412
Deposits and other assets	-	4,233	66	4,299
Commitments	167	199,118	33	199,318
Deposits	126	-	-	126
Interbank and money market items (liabilities)	496	20,351	1,385	22,232
Derivatives liabilities	-	3,859	-	3,859
Debt issued and borrowings	-	6,091	-	6,091
Other liabilities	-	167	1	168

(Unit: Million Baht)

	Separate financial statements							
	As at 31 December 2017							
	Subsidiary co	mpanies		Major sha	reholders			
	UOB Bullion and Futures (Thai) Co., Ltd.	UOB Services Co., Ltd.	Related Companies	United Overseas Bank Limited	United Overseas Bank Group of Companies	Total		
Average outstanding loans to customers	-	-	472	-	-	472		
Outstanding loans to customers	-	-	392	-	-	392		
Interbank and money market items (assets)	-	-	-	447	3	450		
Derivatives assets	-	-	-	1,394	-	1,394		
Deposits and other assets	-	1	-	1	81	83		
Commitments	-	-	452	117,267	67	117,786		
Deposits	3	108	333	-	-	444		
Interbank and money market items								
(liabilities)	-	-	633	36,125	1,177	37,935		
Derivatives liabilities	-	-	-	653	-	653		
Debt issued and borrowings	-	-	-	5,556	-	5,556		
Other liabilities	-	17	-	1,201	1	1,219		

(Continued)

	Separate financial statements As at 31 December 2016							
	Subsidiary co	mpanies		Major sha	reholders			
	UOB Bullion and Futures (Thai) Co., Ltd.	UOB Services Co., Ltd.	Related Companies	United Overseas Bank Limited	United Overseas Bank Group of Companies	Total		
Average outstanding loans to customers	-	-	428	-	-	428		
Outstanding loans to customers	-	-	424	-	-	424		
Interbank and money market items (assets)	-	-	-	828	7	835		
Derivatives assets	-	-	-	412	-	412		
Deposits and other assets	-	1	-	4,233	65	4,299		
Commitments	-	-	167	199,118	33	199,318		
Deposits	136	86	126	-	-	348		
Interbank and money market items								
(liabilities)	-	-	496	20,351	1,385	22,232		
Derivatives liabilities	-	-	-	3,859	-	3,859		
Debt issued and borrowings	-	-	-	6,091	-	6,091		
Other liabilities	-	15	-	167	1	183		

34. Other benefits paid to the directors and management

For the years ended 31 December 2017 and 2016, the Bank and its subsidiaries had no benefits payable to their directors and management other than those they normally receive whereby directors receive monthly directors' remuneration and management receive salary, bonus and other benefits as discussed in Note 29 and Note 33.2 to the financial statements.

35. Earnings per share

Basic earnings per share is calculated by dividing profit for the years attributable to equity holders of the Bank (exclude other comprehensive income or loss) by the weighted average number of ordinary shares in issue during the years.

	Consolidated financial statements		Separate fina	ncial statements		
		ears ended ember	,	For the years ended 31 December		
	2017	2016	2017	2016		
Profits for the year from continuing operations						
(Million Baht)	3,530	3,605	3,500	3,595		
Earnings per share from continuing operations						
(Baht∕share)	1.42	1.45	1.41	1.45		
Losses for the year from discontinued operations						
(Million Baht)	5	-	-	-		
Earnings per share from discontinued operations						
(Baht∕share)	-	-	-	-		
Weighted average number of shares (shares)	2,485,661,305	2,485,661,305	2,485,661,305	2,485,661,305		

(Unit: Million Baht)

(Continued)

36. Segment information

36.1 Operating segments

The following segment information are in accordance with internal management report of the Bank submit to Management Committee who form as Chief Operating Decision Maker (CODM) to decide resources allocation and evaluate performance of business segment.

The Bank segregate business unit into 3 segments; retail, wholesale banking and other, for driving business and decisionmaking which base on key customer segments and product groups which are used in business decision and internal management reporting as follows:

Retail

The Retail segment covers personal financial services (PFS) and business banking (BB) with products of deposits, credit and debit cards, insurance, wealth management, investments estate planning, consumer loan, secured and unsecured loan with focus on mortgages and wide range of products through a variety of distribution channels.

Wholesale Banking

Wholesale Banking segment covers corporate banking, commercial banking and financial institution group (FIG). The corporate banking provides integrated banking solution to large corporations. The products and services are sophisticated and customised to specific customers through a variety of distribution channels. The commercial banking focuses on medium-sized companies with a broad range of products and services that include current accounts, deposits, lending, syndicate loans, cash management, letter of guarantee, trade finance & cross-border payments, underwriting and corporate advisory services while financial institution group maintains correspondence with and provide financial services to Bank and non-bank financial institutions.

Other group

Other group includes Global Markets (GM) group, risk management, property management, inducing income and expenses not attributable to the above-mentioned operating segments. The GM group provides treasury products and advisory services such as foreign exchange, derivatives and fixed income instruments to customers.

36.2 Accounting policies for transactions presented in operating segment information

The accounting policies for any transactions presented in operating segment information were summarised in Note 4 to the financial statements regarding a summary of significant accounting policies. The basis of accounting for any transactions between reportable segments is consistent with that for third party transactions.

Total operating income included net interest income, net fees and service income and other income. The management relies on total operating income and uses it for performance measurement. The total operating expenses included allocated expenses allocated to between operating segments.

Transfer prices between operating segments are on arm's length basis and in a manner similar to transaction with third parties.

No operating income from transactions with a single external customer in an amount equal to 10% or more of the consolidated operating income.

Capital expenditure and related depreciation together with income tax expense will not be allocated to each operating segment, which is in accordance with management reporting policy.

(Continued)

Operating segment information of the Bank and its subsidiaries is summarised as follow:

				(Uni	t: Million Baht)
		Consolidated	d financial state	ements	
		For the year e	nded 31 Decem	ber 2017	
	Retail	Wholesale Banking	Other group	Elimination	Fotal operating segment
Net interest income	10,126	2,732	736	1	13,595
Non-interest income	3,152	981	514	(30)	4,617
Operating income	13,278	3,713	1,250	(29)	18,212
Operating expenses	6,919	1,566	1,940	(15)	10,410
Bad debt, doubtful accounts and impairment loss	2,623	675	102	-	3,400
Profit (loss) before income tax expenses	3,736	1,472	(792)	(14)	4,402
Income tax expenses					873
Profit from continuing operations before					
non-controlling interests					3,529
Loss from discontinued operations					(4)
Net profits before non-controlling interests					3,525
Total operating income included of:					
Operating income from third party*	13,601	3,010	1,630	(29)	18,212
Inter-segment operating income (expenses)	(323)	703	(380)	-	-
Depreciation					671
Capital expenditure					980

* Including income from a major shareholder and United Overseas Bank Group of Companies.

UOB (THAI) ANNUAL REPORT 2017 | 79

(Continued)

	(Unit: Million Bal Consolidated financial statements						
		For the year e	nded 31 Decem	ber 2016			
	Retail	Wholesale Banking	Other group	Elimination	Total operating segment		
Net interest income	9,173	2,405	1,205	-	12,783		
Non-interest income	3,010	1,002	268	(28)	4,252		
Operating income	12,183	3,407	1,473	(28)	17,035		
Operating expenses	6,283	1,667	1,707	(14)	9,643		
Bad debt, doubtful accounts and impairment loss	2,566	480	(41)	-	3,005		
Profit (loss) before income tax expenses	3,334	1,260	(193)	(14)	4,387		
Income tax expenses					783		
Profit from continuing operations before non-controlling interests Profit from discontinued operations					3,604		
Net profits before non-controlling interests					3,604		
Total operating income included of:							
Operating income from third party*	12,806	2,762	1,495	(28)	17,035		
Inter-segment operating income (expenses)	(623)	645	(22)	-	-		
Depreciation					362		
Capital expenditure					1,445		

* Including income from a major shareholder and United Overseas Bank Group of Companies.

				(U	nit: Million Baht)	
		Consolidate	ed financial stat	ements		
		As at 31 December 2017				
	Retail	Wholesale Banking	Other group	Elimination	Total operating segment	
Total Assets	241,586	108,184	167,348	(190)	516,928	
Total Liabilities	250,834	136,338	77,938	(128)	464,982	

				(Ur	nit: Million Baht)	
		Consolidat	ed financial stat	ements		
		As at 31 December 2016				
	Retail	Wholesale Banking	Other group	Elimination	Total operating segment	
Total Assets	224,207	92,932	134,886	(414)	451,611	
Total Liabilities	217,072	118,676	67,663	(236)	403,175	

36.3 Geographic information

The Bank and its subsidiaries operate in Thailand only. Therefore, all of the revenues and assets as reflected in these financial statements pertain to the aforementioned geographical report.

(Continued)

37. Statements of financial position and results of operations classified by geographic locations and type of businesses

As at 31 December 2017 and 2016, statements of financial position are classified by type of business as follows:

				(Ur	nit: Million Baht)
		Consolidat	ed financial st	atements	
		As at	31 December 2	2017	
	Commercial			Eliminated	Consolidated
	Bank	Others*	Total	transactions**	total
Total assets	516,964	154	517,118	(190)	516,928
Interbank and money market items - net (assets)	87,438	111	87,549	(111)	87,438
Investments - net	60,600	-	60,600	(62)	60,538
Loans to customers and accrued interest					
receivables - net	341,149	-	341,149	-	341,149
Deposits	370,279	-	370,279	(111)	370,168
Interbank and money market items (liabilities)	52,124	-	52,124	-	52,124
Debts issued and borrowings	21,556	-	21,556	-	21,556

* Derivatives brokerage and debt collection services are operated under the subsidiaries.

** Eliminated transactions are transactions between the Bank and its subsidiaries and are eliminated upon consolidation in accordance with accounting standards.

				(Ur	nit: Million Baht)
		Consolidat	ed financial st	atements	
		As at	31 December 1	2016	
	Commercial Bank	Others*	Total	Eliminated transactions**	Consolidated total
Total assets	451,743	282	452,025	(414)	451,611
Interbank and money market items - net (assets)	37,396	223	37,619	(223)	37,396
Investments - net	71,294	-	71,294	(176)	71,118
Loans to customers and accrued interest					
receivables - net	309,874	-	309,874	-	309,874
Deposits	324,081	-	324,081	(222)	323,859
Interbank and money market items (liabilities)	36,887	-	36,887	-	36,887
Debts issued and borrowings	18,591	-	18,591	-	18,591

* Derivatives brokerage and debt collection services are operated under the subsidiaries.

** Eliminated transactions are transactions between the Bank and its subsidiaries and are eliminated upon consolidation in accordance with accounting standards.

A FITA PARTICIPAL

(Continued)

As at 31 December 2017 and 2016, statements of financial position are classified by geographic locations of the Bank as follows:

					(Unit	: Million Baht)
			Separate financ	ial statements		
			As at 31 D	ecember		
		2017			2016	
	Domestic	Overseas	Total	Domestic	Overseas	Total
Total assets	516,964	-	516,964	451,743	-	451,743
Interbank and money market						
items - net (assets)	87,438	-	87,438	37,396	-	37,396
Investments - net	60,600	-	60,600	71,294	-	71,294
Loans to customers and accrued						
interest receivables - net	341,149	-	341,149	309,874	-	309,874
Deposits	370,279	-	370,279	324,081	-	324,081
Interbank and money market items						
(liabilities)	52,124	-	52,124	36,887	-	36,887
Debts issued and borrowings	21,556	-	21,556	18,591	-	18,591

Results of the Bank's operations for the years ended 31 December 2017 and 2016 are classified by type of business as follows:

				(Un	it: Million Baht)
		Consolidate	d financial sta	atements	
_		For the year e	ended 31 Dece	mber 2017	
_	Commercial			Eliminated	Consolidated
	Bank	Others*	Total	transactions**	total
Interest income	20,874	1	20,875	(1)	20,874
Less: Interest expenses	7,281	-	7,281	(2)	7,279
Net interest income	13,593	1	13,594	1	13,595
Net fees and service income	3,223	165	3,388	-	3,388
Other operating income	1,259	-	1,259	(30)	1,229
Less: Other operating expenses	10,312	112	10,424	(14)	10,410
Less: Bad debt, doubtful accounts and impairment loss	3,400	-	3,400	-	3,400
Profit from operation before income tax expenses	4,363	54	4,417	(15)	4,402

* Debt collection services are operated under the subsidiary.

** Eliminated transactions are transactions between the Bank and its subsidiaries and are eliminated upon consolidation in accordance with accounting standards.

(Continued)

_				(Ur	it: Million Baht)
		Consolidate	d financial sta	atements	
		For the year e	ended 31 Dece	mber 2016	
	Commercial Bank	Others*	Total	Eliminated transactions**	Consolidated total
Interest income	19,532	1	19,533	(1)	19,532
Less: Interest expenses	6,751	-	6,751	(2)	6,749
Net interest income	12,781	1	12,782	1	12,783
Net fees and service income	3,162	151	3,313	-	3,313
Other operating income	968	-	968	(29)	939
Less: Other operating expenses	9,532	125	9,657	(14)	9,643
Less: Bad debt, doubtful accounts and impairment loss	3,005	-	3,005	-	3,005
Profit from operation before income tax expenses	4,374	27	4,401	(14)	4,387

* Derivatives brokerage and debt collection services are operated under the subsidiaries.

** Eliminated transactions are transactions between the Bank and its subsidiaries and are eliminated upon consolidation in accordance with accounting standards.

Results of the Bank's operations for the years ended 31 December 2017 and 2016 are classified by geographic locations as follows:

					(Unit:	Million Baht)
			Separate financ	ial statements		
		For the years ended 31 December				
		2017			2016	
	Domestic	Overseas	Total	Domestic	Overseas	Total
Interest income	20,874	-	20,874	19,532	-	19,532
Less: Interest expenses	7,281	-	7,281	6,751	-	6,751
Net interest income	13,593	-	13,593	12,781	-	12,781
Net fees and service income	3,223	-	3,223	3,162	-	3,162
Other operating income	1,259	-	1,259	968	-	968
Less: Other operating expenses	10,312	-	10,312	9,532	-	9,532
Less: Bad debt, doubtful accounts and						
impairment loss	3,400	-	3,400	3,005	-	3,005
Profit from operation before income						
tax expenses	4,363	-	4,363	4,374	-	4,374

(Continued)

38. Interest income

	Consolidated fina	ncial statements	Separate financia	it: Million Baht) l statements
	For the years end		For the years ended	
	2017	2016	2017	2016
Interbank and money market items	1,069	761	1,069	761
Investments and trading transactions	57	38	57	38
Investments in debt securities	937	1,125	937	1,125
Loans	18,619	17,425	18,619	17,425
Hire purchase and financial lease	174	174	174	174
Others	18	9	18	9
Total interest income	20,874	19,532	20,874	19,532

39. Interest expenses

			(Uni	t: Million Baht)
	Consolidated finar	ncial statements	Separate financial	statements
	For the years end	ed 31 December	For the years ended	31 December
	2017	2016	2017	2016
Deposits	4,708	4,543	4,710	4,545
Interbank and money market items	303	172	303	172
Contributions to Deposit Protection Agency				
and Financial Institutions Development Fund	1,756	1,570	1,756	1,570
Debt issued and borrowings				
- Subordinated debentures	252	166	252	166
- Senior debentures	232	282	232	282
Others	28	16	28	16
Total interest expenses	7,279	6,749	7,281	6,751

(Continued)

40. Fees and service income

			(Uni	t: Million Baht)	
	Consolidated finar	ncial statements	Separate financial statements		
	For the years end	ed 31 December	For the years ended	31 December	
	2017	2016	2017	2016	
Fees and service income					
- Acceptances, aval and guarantees	359	376	359	376	
- Credit cards	983	899	983	899	
- Insurance fees	1,050	1,211	1,050	1,211	
- Mutual Fund management and underwriting fees	757	533	757	533	
- Others	899	916	899	916	
Total fees and service income	4,048	3,935	4,048	3,935	
Fees and service expenses					
- Agency referral fees	224	234	224	234	
- Service expenses	16	11	181	162	
- Others	420	377	420	377	
Total fees and service expenses	660	622	825	773	
Net fees and service income	3,388	3,313	3,223	3,162	

41. Net gains on trading and foreign exchange transactions

	(Unit: Millio			
	Consolidated and separate finan	icial statements		
	For the years ended 31 De	ecember		
	2017	2016		
Gains (losses) on trading and foreign exchange transactions				
- Foreign currencies and derivatives on foreign exchange	487	551		
- Foreign currencies (Swap Cost)	40	(106)		
- Derivatives on interest rates	8	(11)		
- Debt securities	23	(9)		
- Others	14	32		
Net gains on trading and foreign exchange transactions	572	457		

20

(Continued)

42. Net gains on investments

rice gains on investments			(Unit:	Million Baht)
	Consolidated financial	statements	Separate financial s	tatements
		For the years ended 31 December		ended er
	2017	2016	2017	2016
Gains on disposal of securities				
- Available-for-sale investments	308	280	308	280
Total	308	280	308	280
Impairment reversal (loss) of investments				
- General investments	7	-	7	-
- Investments in subsidiary	-	-	(5)	-
Total	7	-	2	-
Net gains on investments	315	280	310	280

43. Bad debts, doubtful accounts and impairment losses

	(Unit: Million Bah			
	Consolidated and separate finan	Consolidated and separate financial statements For the years ended 31 December		
	For the years ended 31 De			
	2017	2016		
Bad debts and doubtful accounts:				
Interbank and money market items	2	(17)		
Loans to customers	3,398*	3,022		
Total bad debts, doubtful accounts and impairment losses	3,400	3,005		

* The selling price in excess of carrying values of non - performing loans were presented net from bad debts and doubtful accounts.

(Continued)

44. Components of other comprehensive income (loss)

			(Unit	: Million Baht)	
_	Consolidated finan	cial statements	Separate financial statements		
	For the years ende	d 31 December	For the years ended	31 December	
	2017	2016	2017	2016	
Items to be recognised subsequently in profit or loss:					
Gains on revaluation of available-for-sale investments					
Unrealised gains (losses) during the years	241	(172)	241	(172)	
Less: Reclassification of the recognised gains from					
sale of available-for-sale investments during					
the years transferred to be recognised in					
profit or loss	(213)	(199)	(213)	(199)	
Total items to be recognised subsequently in profit or loss	28	(371)	28	(371)	
Add (less): Income taxes	(6)	74	(6)	74	
Items to be recognised subsequently in profit					
or loss - net of income taxes	22	(297)	22	(297)	
Items not to be recognised subsequently in profit or loss:					
Actuarial gains (losses) on defined benefit plans	(1)	147	(3)	145	
Total items not to be recognised subsequently in					
profit or loss	(1)	147	(3)	145	
Add (less): Income taxes	-	(29)	1	(29)	
Total items not to be recognised subsequently in					
profit or loss - net of income tax	(1)	118	(2)	116	
Other comprehensive income (losses) for the years	21	(179)	20	(181)	

45. Fair values of assets and liabilities

45.1 Fair value estimation process

The Bank and its subsidiaries estimate fair values of assets and liabilities under the following policies, controls, methods and assumptions.

The Bank's fair value estimation process is monitored under the policies, which cover methods of calculation, market data, counterparty credit risk and reserve provisioning. Such policies determine the methods and controls in estimating fair values of assets and liabilities where mark-to-market or mark-to-model is required.

The rates and parameters used in estimating fair values are reviewed independently by Product Control and Governance (PCG) Unit whereby in case of products or instruments that are traded in the liquid market or the exchange, the fair values will be cross-checked with other service providers in the market or other market sources. If the market prices obtained have no liquidity, PCG will use other additional techniques, i.e. valuation using historical information or using market rates and parameters available to test the level of reasonableness of such fair values.

In case that the fair values are determined using data that is not available in an observable market, PCG will use other available financial information, e.g. cash flows, profit or loss, or net asset value to determine the fair values.

20

ATE ROAD AN ELS TAN ELS CONSIGNATION

UOB (THAI) ANNUAL REPORT 2017 | 87

(Continued)

Fair value measurement hierarchy is as follows:

Level 1 - Use of quoted market prices in an observable active market for such assets or liabilities.

Level 2 - Use of other observable, whether directly or indirectly, inputs for such assets or liabilities.

Level 3 - Use of unobservable inputs such as estimates of future cash flows, etc.

45.2 Fair values of assets and liabilities

The valuation process is supplemented by valuation reserves to adjust for valuation uncertainties. Market Risk and Product Control Unit proposes the valuation reserve methodologies and adjustments to Asset and Liability Committee (ALCO). Such adjustments or reserves will take into accounts the use of bid/offer for short or long positions, long term market conditions, and market parameters.

Fair values of each item of assets and liabilities are estimated using the following methods and assumptions.

(a) Cash and interbank and money market items

The fair values of cash and interbank and money market items, which have a remaining maturity period of less than 1 year as from the financial reporting dates or bear floating interest rates, are estimated at their carrying values. The fair values of instruments bearing fixed interest rates or having a remaining maturity period of longer than 1 year as from the financial reporting dates are estimated using a discounted cash flow techniques, discounted by an average interest rate currently being offered on similar instruments.

- (b) Claims on securities/Liabilities to deliver securities The fair values for claims on securities/liabilities to deliver securities are based on quoted market prices.
- (c) Investments

The fair values for investments are based on quoted market prices, where available. If quoted market prices are not available, the fair values are based on the quoted market prices of comparable instruments after adjusting for risk premium (if any) or the net asset values of such investments.

(d) Loans to customers

The fair values of the floating rate loans that are scheduled to be re-priced regularly and have no significant change in credit risk or of the fixed rate loans that are re-priced within 1 year as from the financial reporting dates are estimated at their carrying values. The fair values of fixed rate loans that are scheduled to be re-priced longer than 1 year as from the financial reporting dates are estimated using the discounted cash flow techniques and applying an average interest rates currently being offered to other borrowers with similar credit quality and similar loan terms and conditions, except that such loans, upon which fair value calculation under such techniques provides the fair values which do not materially differ from their carrying values, the fair values are therefore approximated their carrying values.

(e) Accrued interest receivables

The fair values of accrued interest receivables are estimated at their carrying values.

- (f) Land and buildings
 - Appraisal of land: Market comparison approach is used whereby the buying and selling prices for assets with similar characteristics are obtained.
 - Appraisal of buildings: The depreciated replacement cost approach is used for buildings specifically used for the Bank's operation. The market comparison approach is used for general buildings whereby the buying and selling prices for assets with similar characteristics are obtained. The income approach is used for assets that generate revenues.

^{88 |} UOB (THAI) ANNUAL REPORT 2017

(Continued)

(g) Deposits

The fair values of demand deposits, floating rate deposits and deposits that are re-priced within 1 year as from the financial reporting dates are estimated to approximate their carrying values. The fair values for other fixed rate deposits are estimated using the discounted cash flow techniques and applying an average rate of deposit rates currently offered by 4 major commercial banks, except that such deposits, upon which fair value calculation under such techniques provides the fair values which do not materially differ from their carrying values, the fair values are therefore approximated their carrying values.

(h) Interbank and money market items (liabilities)

The fair values of interbank and money market items that have a remaining maturity period of less than 1 year as from the financial reporting dates or bear floating rates of interest are estimated to approximate their carrying values. The fair values for fixed rate instruments that have a remaining maturity period of longer than 1 year as from the financial reporting dates are estimated using the discounted cash flow techniques and applying an average rate of interest currently being offered on similar instruments, except that such interbank and money market items, upon which fair value calculation under such techniques provides the fair values which do not materially differ from their carrying values, the fair values of interbank and money market items are therefore approximated their carrying values.

(i) Debts issued and borrowings

The fair values of borrowings with a remaining maturity period of less than 1 year as from the financial reporting dates are estimated at their carrying values. The fair values of borrowings with a remaining maturity period of longer than 1 year as from the financial reporting dates are estimated using the discounted cash flow techniques and applying an average rate of interest currently charged on borrowings with similar arrangements.

The fair values of unsubordinated debts are calculated using the prices quoted in the market.

(j) Off-balance sheet commitments

Aval, guarantee and letters of credit

These aval, guarantee and letters of credit are generally not intended to be sold or traded such that fair values are not readily available and their estimates are also not ascertainable. The fair values of these items were not calculated for the following reasons:

- There are rare cases that the Bank would commit a pre-determined rate of interest on guarantees extending beyond 1 year.
- The fees charged on these commitments are not different to the fees currently charged on commitments with similar arrangements.
- The quantum of fees collected on these commitments, upon which fair value would be determined, are not material.

Other commitments

The fair values of future contracts are prices quoted in the exchange.

The fair values of foreign exchange contracts are obtained from observable market rates of similar foreign exchange contracts.

The fair values of interest rate contracts are estimated using discounted cash flow techniques and discounting by observable market rates.

ATE TOWN AS HE TAK HE COURSELLE

UOB (THAI) ANNUAL REPORT 2017 | 89

(Continued)

As at 31 December 2017 and 2016, the Bank and its subsidiaries had the assets and liabilities that were measured at fair value or disclosed at fair value using different levels of inputs as follows:

				(Uni	t: Million Baht)			
	Consolidated financial statements							
	As at 31 December 2017							
	Carrying		Fair va	lue				
	Value	Level 1	Level 2	Level 3	Total			
Financial assets measured at fair value								
Derivatives assets	7,657	-	7,657	-	7,657			
Trading investments								
Debt instruments	11,110	-	11,110	-	11,110			
Available-for-sale-investments								
Equity instruments	2	2	-	-	2			
Debt instruments	49,387	-	49,387	-	49,387			
Other assets	7	-	7	-	7			
Financial liabilities measured at fair value								
Derivatives liabilities	7,569	-	7,569	-	7,569			
Other liabilities	6	-	6	-	6			
Non-financial asset measured at fair value								
Land and building	7,642	-	-	7,642	7,642			
Financial assets for which fair value are disclosed								
Cash	4,682	4,682	-	-	4,682			
Interbank and money market items - net	87,438	-	87,438	-	87,438			
General investments	39	-	-	72	72			
Loan to customers and accrued interest receivables	341,149	-	341,149	-	341,149			
Other receivables from sold non-performing								
loans - net	708	-	708	-	708			
Financial liabilities for which fair value are disclosed								
Deposits	370,168	208,636	161,532	-	370,168			
Interbank and money market items	52,124	-	52,124	-	52,124			
Liabilities payable on demand	3,320	3,320	-	-	3,320			
Debt issued and borrowings	21,556	-	21,686	-	21,686			

(Continued)

—	(Unit: Million Bak Consolidated financial statements								
—	As at 31 December 2016								
—	Carrying	Λ3 αι	Fair val						
	Value	Level 1	Level 2	Level 3	Total				
Financial assets measured at fair value									
Derivatives assets	10,335	-	10,335	-	10,335				
Trading investments									
Debt instruments	2,551	-	2,551	-	2,551				
Available-for-sale-investments									
Equity instruments	269	269	-	-	269				
Debt instruments	68,252	-	68,252	-	68,252				
Other assets	1	-	1	-	1				
Financial liabilities measured at fair value									
Derivatives liabilities	9,931	-	9,931	-	9,931				
Other liabilities	6	-	6	-	6				
Non-financial asset measured at fair value									
Land and building	6,971	-	-	6,971	6,971				
Financial assets for which fair value are disclosed									
Cash	5,189	5,189	-	-	5,189				
nterbank and money market items - net	37,396	-	37,396	-	37,396				
General investments	46	-	-	71	71				
Loan to customers and accrued interest receivables	309,874	-	309,874	-	309,874				
Financial liabilities for which fair value are disclosed									
Deposits	323,859	186,982	136,877	-	323,859				
nterbank and money market items	36,887	-	36,887	-	36,887				
Liabilities payable on demand	3,073	3,073	-	-	3,073				
Debt issued and borrowings	18,591	-	18,496	-	18,496				

(Continued)

				(Uni	t: Million Baht)			
	Separate financial statements							
	As at 31 December 2017							
	Carrying		Fair va	lue				
	Value	Level 1	Level 2	Level 3	Total			
Financial assets measured at fair value								
Derivatives assets	7,657	-	7,657	-	7,657			
Trading investments								
Debt instruments	11,110	-	11,110	-	11,110			
Available-for-sale-investments								
Equity instruments	2	2	-	-	2			
Debt instruments	49,387	-	49,387	-	49,387			
Other assets	7	-	7	-	7			
Financial liabilities measured at fair value								
Derivatives liabilities	7,569	-	7,569	-	7,569			
Other liabilities	6	-	6	-	6			
Non-financial asset measured at fair value								
Land and building	7,642	-	-	7,642	7,642			
Financial assets for which fair value are disclosed								
Cash	4,682	4,682	-	-	4,682			
Interbank and money market items - net	87,438	-	87,438	-	87,438			
General investments	39	-	-	72	72			
Loan to customers and accrued interest receivables	341,149	-	341,149	-	341,149			
Other receivables from sold non-performing								
loans - net	708	-	708	-	708			
Financial liabilities for which fair value are disclosed								
Deposits	370,279	208,702	161,577	-	370,279			
Interbank and money market items	52,124	-	52,124	-	52,124			
Liabilities payable on demand	3,320	3,320	-	-	3,320			
Debt issued and borrowings	21,556	-	21,686	-	21,686			

(Continued)

_				(Uni	t: Million Baht)			
_	Separate financial statements							
		As at	31 December 2010	5				
	Carrying		Fair va	ue				
	Value	Level 1	Level 2	Level 3	Total			
Financial assets measured at fair value								
Derivatives assets	10,335	-	10,335	-	10,335			
Trading investments								
Debt instruments	2,551	-	2,551	-	2,551			
Available-for-sale-investments								
Equity instruments	269	269	-	-	269			
Debt instruments	68,252	-	68,252	-	68,252			
Other assets	1	-	1	-	1			
Financial liabilities measured at fair value								
Derivatives liabilities	9,931	-	9,931	-	9,931			
Other liabilities	6	-	6	-	6			
Non-financial asset measured at fair value								
Land and building	6,971	-	-	6,971	6,971			
Financial assets for which fair value are disclosed								
Cash	5,189	5,189	-	-	5,189			
Interbank and money market items - net	37,396	-	37,396	-	37,396			
General investments	46	-	-	71	71			
Loan to customers and accrued interest receivables	309,874	-	309,874	-	309,874			
Financial liabilities for which fair value are disclosed								
Deposits	324,081	187,032	137,049	-	324,081			
Interbank and money market items	36,887	-	36,887	-	36,887			
Liabilities payable on demand	3,073	3,073	-	-	3,073			
Debts issued and borrowings	18,591	-	18,496	-	18,496			

During the current year, there were no transfers within the fair value hierarchy.

46. Disclosure of financial instruments

The Bank's business activities involve the use of financial instruments, including derivatives. These activities may expose the Bank to a variety of financial risks, credit risk, foreign exchange risk, interest rate risk and liquidity risk. In entering into those committed financial transactions, the Bank is governed by policies and parameters approved by a designated committee from the Board of Directors as appropriated. The Risk Management Sector assumes the independent oversight of risks undertaken by the Bank, and takes the lead in the formulation and approval of risk policies, controls and processes whereby the Product Control and Governance (PCG) Unit under the Risk Management Sector monitors Global Markets' operation to be in compliance with prescribed trading policies and risk limits. This is further enhanced by the audit of internal control in relation to risk management as carried out by the Internal Audit.

46.1 Relevant accounting policies

Details of significant accounting policies and methods adopted, including criteria for revenue and expense recognition in respect of each class of financial assets and financial liabilities, are already disclosed in Note 4 to the financial statements.

NAME AND A NOT A VALUE OF A

(Continued)

46.2 Credit risk

Credit risk is defined as the risk of loss arising from any failure by a borrower or a counterparty to fulfil its financial obligations as and when such obligations fall due. The Risk and Capital Committee and Credit Management Committee are the committees delegated by the Board of Directors to oversee all credit risk and credit related matters. These committees oversight on the effectiveness of the Bank's credit risk management structure and framework including people, processes, information, infrastructure, methodologies and systems. Credit risk exposures are managed through a robust credit underwriting, structuring and monitoring process. The process includes monthly review of all non-performing and special mention loans, ensuring credit quality and the timely recognition of asset impairment. Past dues and credit limit excesses are also tracked and analysed regularly. In addition, credit review are performed regularly to proactively manage any delinquency, minimise undesirable concentrations, maximise recoveries, and ensure credit policies and procedures are complied.

In case of financial assets, the carrying amounts net of allowance for doubtful accounts as stated in the financial statements represented the expected maximum exposure credit risk of the Bank and its subsidiaries.

In case of off-balance commitments, the credit equivalent of unmatured commitments in accordance with the BOT's regulations represented the expected maximum exposure credit risk of the Bank and its subsidiaries from off-balance commitments.

	(Unit: Million Baht)	
	Consolidated and separate fina	cial statements	
	As at 31 Decemb	er	
	2017	2016	
Foreign exchange contracts	3,406	6,510	
Interest rate swap contracts	514	443	
Cross currency interest rate swap contracts	542	1,123	
Commodity derivatives contracts	44	257	
Avals to bills	2,912	3,563	
Guarantees of loans	2,008	3,147	
Performance guarantees	7,865	6,589	
Bid guarantees	510	328	
Liability under unmatured import bills	246	271	
Import letters of credit	735	490	
Others	128	117	
Total	18,910	22,838	

(Continued)

46.3 Commodity price risk

Commodity price risk is the risk arising from the price change of commodities, which may affect the value of the Bank's financial instruments or may cause volatility in the Bank's earnings and cost of funds.

All commodity derivatives are managed on a back-to-back basis. The risk is independently monitored by Product Control and Governance Unit. Because the Bank records commodity derivatives at fair value, the Bank's commodity price risk is considered according to their carrying value.

46.4 Interest rate risk

Interest rate risk in banking book is the risk or potential loss to earnings and economic value of the Bank due to the change in interest rates. This interest rate risk arises from differences in the maturity and pricing dates of assets, liabilities and off-balance sheet items.

These mismatches are actively monitored and managed as part of the overall interest rate risk management process which is conducted in accordance with the Bank's risk management policies.

However, financial assets and liabilities represented their carrying values in statements of financial position, which are classified by types of interest rates and repricing periods as follows.

_	(Unit: Million Baht)									
	Consolidated financial statements									
	As at 31 December 2017									
	Floating More									
	rate/ Within			than -	Non-interest		return rate			
	3 months	3 - 12 months	1 - 5 years	5 years	bearing	Total	(% per annum)			
Financial assets										
Cash	-	-	-	-	4,682	4,682	-			
Interbank and money market										
items - net	83,996	298	-	-	3,144	87,438	1.46			
Derivatives assets	-	-	-	-	7,657	7,657	-			
Investments - net	11,479	3,214	45,803	-	42	60,538	1.45			
Loans to customers*	272,562	32,674	33,666	290	11,401	350,593	6.52			
Other receivables from sold										
non-performing loans - net	679	-	-	-	29	708	2.30			
Financial liabilities										
Deposits	246,726	104,705	10,967	-	7,770	370,168	1.26			
Interbank and money market item	ns 46,123	4,229	28	387	1,357	52,124	1.23			
Liabilities payable on demand	-	-	-	-	3,320	3,320	-			
Derivatives liabilities	-	-	-	-	7,569	7,569	-			
Debt issued and borrowings	5,556	-	10,000	6,000	-	21,556	2.81			

* Under the Bank's interest rate risk management policy, non-accrual loans and loans to customers that are overdue and contracts were matured are reported in the "non-interest bearing" bucket.

(Continued)

						(01	it. Million Baritj					
	Consolidated financial statements											
		As at 31 December 2016										
	Floating rate⁄ Within 3 months	3 - 12 months	1 - 5 years	More than 5 years	Non-interest bearing	Total	Average return rate (% per annum)					
Financial assets												
Cash	-	-	-	-	5,189	5,189	-					
Interbank and money market												
items - net	30,096	530	-	-	6,770	37,396	1.23					
Derivatives assets	-	-	-	-	10,335	10,335	-					
Investments - net	26,124	12,084	32,536	59	315	71,118	1.60					
Loans to customers*	237,800	35,953	35,731	26	9,196	318,706	6.78					
Financial liabilities												
Deposits	229,843	86,575	1,664	-	5,777	323,859	1.29					
Interbank and money												
market items	28,690	3,166	92	215	4,724	36,887	1.15					
Liabilities payable on demand	-	-	-	-	3,073	3,073	-					
Derivatives liabilities	-	-	-	-	9,931	9,931	-					
Debt issued and borrowings	6,091	2,500	10,000	-	-	18,591	2.42					

* Under the Bank's interest rate risk management policy, non-accrual loans and loans to customers that are overdue and contracts were matured are reported in the "non-interest bearing" bucket.

						(Unit	:: Million Baht)
			Separate f	inancial state	ements		
			As at 31	December 2	017		
	Floating			More			Average
	rate∕ Within 3 months	3 - 12 months	1 - 5 years	than 5 years	Non-interest bearing	Total	return rate (% per annum)
	0	0 12 11011110		0)00.0	0000000		(/• per annan)
Financial assets							
Cash	-	-	-	-	4,682	4,682	-
Interbank and money market							
items - net	83,996	298	-	-	3,144	87,438	1.46
Derivatives assets	-	-	-	-	7,657	7,657	-
Investments - net	11,479	3,214	45,803	-	104	60,600	1.45
Loans to customers*	272,562	32,674	33,666	290	11,401	350,593	6.52
Other receivables from sold							
non-performing loans - net	679	-	-	-	29	708	2.30
Financial liabilities							
Deposits	246,791	104,750	10,968	-	7,770	370,279	1.26
Interbank and money							
market items	46,123	4,229	28	387	1,357	52,124	1.23
Liabilities payable on demand	-	-	-	-	3,320	3,320	-
Derivatives liabilities	-	-	-	-	7,569	7,569	-
Debt issued and borrowings	5,556	-	10,000	6,000	-	21,556	2.81

* Under the Bank's interest rate risk management policy, non-accrual loans and loans to customers that are overdue and contracts were matured are reported in the "non-interest bearing" bucket.

(Unit: Million Baht)

(Continued)

	Separate financial statements							
	As at 31 December 2016							
	Floating rate/ Within 3 months	3 - 12 months	1 - 5 years	More than 5 years	Non-interest bearing	Total	Average return rate (% per annum)	
Financial assets								
Cash	-	-	-	-	5,189	5,189	-	
Interbank and money market								
items - net	30,096	530	-	-	6,770	37,396	1.23	
Derivatives assets	-	-	-	-	10,335	10,335	-	
Investments - net	26,124	12,084	32,536	59	491	71,294	1.60	
Loans to customers*	237,800	35,953	35,731	26	9,196	318,706	6.78	
Financial liabilities								
Deposits	229,926	86,714	1,664	-	5,777	324,081	1.29	
Interbank and money								
market items	28,690	3,166	92	215	4,724	36,887	1.15	
Liabilities payable on demand	-	-	-	-	3,073	3,073	-	
Derivatives liabilities	-	-	-	-	9,931	9,931	-	
Debt issued and borrowings	6,091	2,500	10,000	-	-	18,591	2.42	

* Under the Bank's interest rate risk management policy, non-accrual loans and loans to customers that are overdue and contracts were matured are reported in the "non-interest bearing" bucket.

46.5 Exchange rate risk

Foreign exchange risk is the risk to revenues and economic value of foreign currency assets, liabilities, and financial derivatives caused by fluctuations in foreign exchange rates.

The Bank's foreign exchange exposures comprise of trading and non-trading. Non-trading foreign exchange exposures are principally derived from customer businesses. The Bank utilises mainly spot foreign exchange, foreign currency forwards, and swaps to reduce its foreign exchange risk.

Foreign exchange risk is independently managed through policies and risk limits and monitored by Product Control and Governance Unit.

46.6 Liquidity risk

Liquidity risk is the risk that the Bank and its subsidiaries may not be able to meet their obligations as they fall due as a result of inability to liquidate their assets or to cover funding requirements at an appropriate price, resulting in losses to the Bank and its subsidiaries.

The Bank and its subsidiaries manage liquidity risk in accordance with the liquidity framework, which comprises policies, controls and limits. These controls and policies include setting of net cumulative cash flow mismatch limits, monitoring of liquidity early warning indicators, stress test analysis of cash flows in liquidity crisis scenarios and establishment of a comprehensive contingency funding plan. The Bank is also required by the regulators to maintain sufficient high liquid assets to support potential cash outflows under severe liquidity stressed scenario. The main objectives are honouring all cash outflow commitments on an on-going basis, satisfying statutory liquidity and reserve requirements, and avoiding raising funds at market premiums or through forced sale of assets.

(Unit: Million Baht)

UOB (THAI) ANNUAL REPORT 2017 | 97

(Continued)

The maturity analysis of financial assets and liabilities representing their carrying values in statements of financial position is as follows:

						(Unit	: Million Baht)
	Consolidated financial statements						
			As	at 31 December	2017		
	C -11	Within	3 - 12	1. 5	More than	No specific	Tatal
	Call	3 months	months	1 - 5 years	5 years	maturity	Tota
Financial assets							
Cash	4,682	-	-	-	-	-	4,682
Interbank and money market							
items - net	4,113	83,025	300	-	-	-	87,438
Derivatives assets	-	-	-	-	-	7,657	7,657
Investments - net	-	11,040	3,214	46,242	-	42	60,538
Loans to customers*	2,012	74,861	38,451	74,307	160,962	-	350,593
Other receivables from sold							
non-performing loans - net	-	97	291	317	3	-	708
Financial liabilities							
Deposits	208,637	45,600	103,771	12,159	1	-	370,168
Interbank and money							
market items	10,864	36,611	4,234	28	387	-	52,124
Liabilities payable on demand	3,320	-	-	-	-	-	3,320
Derivatives liabilities	-	-	-	-	-	7,569	7,569
Debt issued and borrowings	-	5,556	-	10,000	6,000	-	21,556

* Under the Bank's liquidity risk management policy, non-accrual loans such as certain restructured loans and NPLs are reported in the "more than 5 years" bucket.

						(Unit	Million Baht)	
	Consolidated financial statements							
			As	at 31 December	2016			
		Within	3 - 12		More than	No specific		
	Call	3 months	months	1 - 5 years	5 years	maturity	Total	
Financial assets								
Cash	5,189	-	-	-	-	-	5,189	
Interbank and money market								
items - net	7,063	29,795	538	-	-	-	37,396	
Derivatives assets	-	-	-	-	-	10,335	10,335	
Investments - net	-	26,124	12,084	32,536	59	315	71,118	
Loans to customers*	2,109	61,542	38,799	67,357	148,899	-	318,706	
Financial liabilities								
Deposits	186,990	47,729	87,470	1,669	1	-	323,859	
Interbank and money								
market items	10,826	22,588	3,166	92	215	-	36,887	
Liabilities payable on demand	3,073	-	-	-	-	-	3,073	
Derivatives liabilities	-	-	-	-	-	9,931	9,931	
Debt issued and borrowings	-	-	2,500	10,000	6,091	-	18,591	

* Under the Bank's liquidity risk management policy, non-accrual loans such as certain restructured loans and NPLs are reported in the "more than 5 years" bucket.

(Continued)

						(Unit	Million Baht
	Separate financial statements						
			As	at 31 December	2017		
	Call	Within 3 months	3 - 12 months	1 - 5 years	More than 5 years	No specific maturity	Total
Financial assets							
Cash	4,682	-	-	-	-	-	4,682
Interbank and money market							
items - net	4,113	83,025	300	-	-	-	87,438
Derivatives assets	-	-	-	-	-	7,657	7,657
Investments - net	-	11,040	3,214	46,242	-	104	60,600
Loans to customers*	2,012	74,861	38,451	74,307	160,962	-	350,593
Other receivables from sold							
non-performing loans - net	-	97	291	317	3	-	708
Financial liabilities							
Deposits	208,703	45,600	103,816	12,159	1	-	370,279
Interbank and money							
market items	10,864	36,611	4,234	28	387	-	52,124
Liabilities payable on demand	3,320	-	-	-	-	-	3,320
Derivatives liabilities	-	-	-	-	-	7,569	7,569
Debt issued and borrowings	-	5,556	-	10,000	6,000	-	21,556

* Under the Bank's liquidity risk management policy, non-accrual loans such as certain restructured loans and NPLs are reported in the "more than 5 years" bucket.

						(Unit	: Million Baht)	
	Separate financial statements							
			As	at 31 December	2016			
		Within	3 - 12		More than	No specific		
	Call	3 months	months	1 - 5 years	5 years	maturity	Total	
Financial assets								
Cash	5,189	-	-	-	-	-	5,189	
Interbank and money market								
items - net	7,063	29,795	538	-	-	-	37,396	
Derivatives assets	-	-	-	-	-	10,335	10,335	
Investments - net	-	26,124	12,084	32,536	59	491	71,294	
Loans to customers*	2,109	61,542	38,799	67,357	148,899	-	318,706	
Financial liabilities								
Deposits	187,040	47,762	87,609	1,669	1	-	324,081	
Interbank and money								
market items	10,826	22,588	3,166	92	215	-	36,887	
Liabilities payable on demand	3,073	-	-	-	-	-	3,073	
Derivatives liabilities	-	-	-	-	-	9,931	9,931	
Debt issued and borrowings	-	-	2,500	10,000	6,091	-	18,591	

* Under the Bank's liquidity risk management policy, non-accrual loans such as certain restructured loans and NPLs are reported in the "more than 5 years" bucket.

47. Approval of financial statements

These financial statements were authorised for issue by the Bank's Board of Directors on 9 March 2018.

1. Subsidiaries companies of UOB (Thai)

1. UOB Services Company Limited

COD Scratces company Em	lited
Business	Collection services
Location	559, 13 th -14 th Floor, Phetkasem Road, Bangwa, Pasijaroen, Bangkok 10160
Telephone	0 2093 5649
Facsimile	0 2093 5525-7
Paid-up capital UOB (Thai)'s holding	Baht 60,000,000 (registered capital Baht 100,000,000) (10,000,000 ordinary shares) 99.99%

2. UOB Bullion and Futures (Thai) Company Limited

Business	The company registered the closure on 20 November 2017 and under liquidation process
Location	191, 14 th Floor, South Sathon Road, Yannawa, Sathon, Bangkok 10120
Telephone	0 2343 4546
Facsimile	0 2285 1633
Paid-up capital	Baht 29,000,000 (registered capital Baht 175,000,000) (1,750,000 ordinary shares)
UOB (Thai)'s holding	75.00%

2. Details of Directors as at 31 December 2017

Name	Period	Work Experience
1. Wee Cho Yaw	Jul 2004 - Present May 2013 - Present	 Chairman of the Board of Directors (Authorised Signatory), UOB (Thai) Chairman Emeritus & Adviser, United Overseas Bank Limited, Singapore
	May 2007 - Apr 2013	 Chairman, United Overseas Bank Limited, Singapore
2. Wee Ee Cheong	Jul 2004 - Present	 Deputy Chairman of the Board of Directors (Authorised Signatory), UOB (Thai)
	May 2007 - Present	Deputy Chairman and CEO, United Overseas Bank Limited, Singapore
3. Chinnawat Bulsuk	Aug 2016 - Present	 Member of the Nomination and Compensation Committee, UOB (Thai)
	Aug 2014 - Aug 2016	• Chairman of the Nomination and Compensation Committee, UOB (Thai)
	Aug 2012 - Aug 2014	Chairman of the Audit Committee, UOB (Thai)
	Aug 2004 - Present	 Independent Director and Member of the Audit Committee, UOB (Thai)
	2003 - Present	• Director and CEO, Thai Samut Asset Co., Ltd.
4. Suebtrakul Soonthornthum	lan 2017 - Present	• Director and Vice Chairman of the Executive Board, Loxley PCL
	Aug 2016 - Present	 Chairman of the Nomination and Compensation Committee, UOB (Thai)
	Aug 2012 - Present	 Member of the Nomination and Compensation Committee, UOB (Thai)
	Aug 2004 - Present	 Independent Director and Member of the Audit Committee, UOB (Thai)
	1992 - 2016	Director and Senior Executive Vice President, Loxley PCL

Name	Period	Work Experience
5. Chanitr Charnchainarong	2016 - Present	Senior Executive Vice President, Harng Central Department Store Ltd.
	2016 - Present	 Director, Startegic Property Investors Co., Ltd.
	May 2015 - Present	 Independent Director and Chairman of the Audit Committee, UOB (Thai)
	Oct 2015 - Present	Chairman, Comanche International Co., Ltd.
	Nov 2015 - Present	 Independent Director and Audit Committee, GMM Grammy PCL
6. Tithiphan Chuerboonchai	Apr 2017 - Present	Independent Director, TICON Industrial Connection PCL
	Nov 2016 - Present	• Independent Director and Member of the Audit Committee, UOB (Thai)
	2016 - Present	Independent Director, Univentures PCL
	2010 - Present	 Director, C & C International Venture Co., Ltd.
	2009 - Present	 Independent Director and Member of the Audit Committee, TSFC Securities PCL
	1995 - Present	 Director of the Law and Development Research Center of the Faculty of Law, Chulalongkorn University
	2010 - 2013	 Independent Director and Member of Audit Committee, Siam City Bank PCL
	1978 - 2013	• Lecturer in the Faculty of Law, Chulalongkorn University
7. Lee Chin Yong	Aug 2004 - Present	 Director (Authorised Signatory), UOB (Thai)
	2003 - Present	Managing Director, United Overseas Bank Limited, Singapore
8. Tan Choon Hin	Oct 2017 - Present	Director, The Association of International Banks (AIB)
	Nov 2016 -Present	• Director (Authorised Signatory) and President & CEO, UOB (Thai)
	2016 - Oct 2016	Head of Group Business Banking, United Overseas Bank Limited, Singapore
	2012 - 2016	Head of Group Retail Credit, United Overseas Bank Limited, Singapore
	2008 - 2012	Head of Consumer Banking, Standard Chartered Bank, Taiwan
9. Sanchai Apisaksirikul	Mar 2012 - Present	• Director (Authorised Signatory), UOB (Thai)
-	Apr 2015 - Present	Managing Director, UOB (Thai)
	2007 - Mar 2015	 Executive Director, UOB(Thai)

3. Directors' Remuneration

as of 31 December 2017

			Baht
	Board of Directors	Audit Committee	Nomination & Compensation Committee
1. Wee Cho Yaw	1,920,000	_	_
2. Chinnawat Bulsuk	960,000	540,000	384,000
3. Suebtrakul Soonthornthum	960,000	540,000	624,000
4. Chanitr Charnchainarong	960,000	900,000	-
5. Tithiphan Chuerboonchai	960,000	540,000	-
Total	5,760,000	2,520,000	1,008,000

4. Senior Management's Remuneration

In Y2017, the Bank and its subsidiaries paid remuneration including salary, bonus, and other benefits to senior management of the Bank and its subsidiaries at the amount of Baht 482,303,230 (Y2016 paid Baht 447,213,520).

5. Directorships of Directors and Senior Management as at year-end 2017

Directors

1. Wee Cho Yaw

Company	Position			
UOB Business Group				
1. United Overseas Bank Ltd.	Chairman Emeritus & Adviser			
2. United Overseas Insurance Ltd.	Chairman			
3. United Overseas Bank (Malaysia) Bhd.	Chairman Emeritus & Adviser			
4. UOB Australia Ltd.	Chairman			
5. Far Eastern Bank Ltd.	Chairman Emeritus & Adviser			
6. PT Bank UOB Indonesia	President Commissioner			
7. United Overseas Bank (China) Ltd.	Supervisor			
Wee Family Business Group				
1. C.Y.Wee & Company Pte. Ltd.	Chairman			
2. Kheng Leong Company (Pte) Ltd.	Chairman			
3. Wee Investments (Pte) Ltd.	Chairman			
4. UOL Group Ltd.	Chairman			
5. Pan Pacific Hotels Group Limited	Chairman			
6. Haw Par Corporation Ltd.	Chairman			
7. United Industrial Corporation Ltd.	Chairman			
8. Marina Centre Holdings Pte. Ltd.	Chairman			
9. Aquamarina Hotel Pte. Ltd.	Chairman			
10. Hotel Marina City Pte. Ltd.	Chairman			
11. Marina Bay Hotel Pte. Ltd.	Chairman			
12. Wee Property (UK) Pte. Ltd.	Chairman			
Non-Profit/Community Service Business Group				
1. Kim Mui Hoey Kuan	Chairman			
2. Singapore Chinese Chamber of Commerce & Industry	Honorary President			
3. Singapore Federation of Chinese Clan Associations	Honorary President			
4. Singapore Hokkien Huay Kuan	Honorary President			
5. Wee Foundation	Chairman			
6. Chung Cheng High School Ltd.	Chairman			
7. Mee Toh Foundation Ltd.	Director			

2. Wee Ee Cheong

C	
Com	pany

Company	Position
UOB Business Group	
1. Far Eastern Bank Ltd.	Alternate Director to Wee Cho Yaw
2. PT Bank UOB Indonesia	Deputy President Commissioner
3. United Overseas Bank Ltd.	Director
4. United Overseas Bank (China) Ltd.	Chairman
5. United Overseas Bank (Malaysia) Bhd.	Director
5. United Overseas Insurance Ltd.	Director
7. UOB Australia Ltd.	Director
3. UOB Global Capital LLC	Chairman
9. UOB Global Capital Pte. Ltd.	Chairman
0. UOB Travel Planners Pte. Ltd.	Director
11. Walden AB Ayala Ventures Co Inc.	Director
1. Walden Ab Ayala Ventures Come.	Director
Wee Family Business Group	
I. C Y Wee & Co Pte. Ltd.	Director
2. E C Wee Pte. Ltd.	Director
8. Kheng Leong Co (HK) Ltd.	Director
 Kheng Leong Company (Pte) Ltd. 	Director
5. K.I.P. Industrial Holdings Ltd.	Director
5. KLC Holdings Ltd.	Director
7. KLC Holdings (Hong Kong) Ltd.	Director
Phoebus Singapore Holdings Pte Ltd.	Director
9. Portfolio Nominees Ltd.	Director
0. Wee Investments (Pte) Ltd.	Director
1. Wee Venture (Overseas) Ltd.	Director
2. Pilkon Development Co., Ltd.	Director
3. Plaza Hotel Co., Ltd.	Director
4. Wee Property (UK) Pte. Ltd.	Director
Non-Profit/Community Service/Relationship (Networking) Business Gr	OUD
I. Singapore-China Foundation	Member, Board of Governors
2. Singapore Chinese Chamber of Commerce & Industry	Honorary Council Member
3. The Association of Banks in Singapore	Council Member
4. The Institute of Banking & Finance	Council Member
5. Visa APCEMEA Senior Client Council	Member
6. Wee Foundation	Director

3. Chinnawat Bulsuk

Company	Position
Thai Samut Asset Co., Ltd.	Director & CEO

4. Suebtrakul Soonthornthum

Company	Position	
Loxley Business Group		
1. Loxley Public Co., Ltd.	Director &	
	Vice Chairman of the Executive Board	
2. Loxley Trading Co., Ltd.	Director	
Loxley Property Development Co., Ltd.	Director	
4. Foseco (Thailand) Co., Ltd.	Chairman	
5. NS BlueScope (Thailand) Co., Ltd.	Director	
6. NS BlueScope Services (Thailand) Co., Ltd.	Director	
7. NS BlueScope Lysaght (Thailand) Co., Ltd.	Director	
8. BP - Castrol (Thailand) Co., Ltd.	Director	
9. Ekpavee Co., Ltd.	Director	
10. Zin Suapah Co., Ltd.	Director	
11. Loxley Joint and Hold Co.,Ltd.	Director	
12. BlueScope Building (Thailand) Co.,Ltd.	Director	
Muang Thai Life Assurance Public Co., Ltd. Group		
1. Muang Thai Life Assurance Public Co., Ltd.	Independent Director	
2. Muang Thai Real Estate Public Co., Ltd.	Chairman	
2. Wuding that leat Estate Fublic CO., Etd.	Chairman	
Other Business Group		
1. Vanachai Group Public Co., Ltd.	Independent Director	
2. Phatra Leasing Public Co., Ltd.	Independent Director	
Chanity Champhains and		
5. Chanitr Charnchainarong		
Company	Position	
1. Comanche International Co., Ltd.	Chairman	
2. GMM Grammy Public Co., Ltd	Independent Director	
3. Startegic Property Investors Co., Ltd.	Director	
5. Startegic Property Investors Co., Ltd.	Director	

6. Lee Chin Yong

Company	Position
UOB Group of Companies	
1. Uni.Asia Capital Sdn. Bhd.	Director
2. UOB Property Investment Pte. Ltd.	Director
3. PT Bank UOB Indonesia	Commissioner
4. United Overseas Bank (China) Ltd.	Director
5. Junipa Pte. Ltd.	Director
UOL Group of Companies	
1. President Hotel Sdn. Bhd.	Director
2. HPL Properties (Malaysia) Sdn. Bhd.	Director
3. Grand Elite Sdn. Bhd.	Director
4. Grand Elite (Penang) Sdn. Bhd.	Director
5. UOL Serviced Residences Sdn. Bhd.	Director
Other Business Group	
1. Kemaris Development Sdn. Bhd.	Director
2. Kemaris Residence Sdn. Bhd.	Director
3. Kemaris Industrial Sdn. Bhd.	Director
4. Kemaris Holdings Sdn. Bhd.	Director
5. Kemaris Construction Sdn. Bhd.	Director

7. Tithiphan Chuerboonchai

Company	Position
 Univentures Public Co., Ltd TSFC Securities Public Co., Ltd. C&C International Venture Co., Ltd. TICON Industrial Connection Public Co., Ltd. 	Independent Director Independent Director Director Independent Director

8. Tan Choon Hin

Company	Position	
The Association of International Banks (AIB)	Director	

9. Sanchai Apisaksirikul

Company	Position	
 UOB Asset Management (Thailand) Co., Ltd. Asia Alpha Fund 	Director Director	

UOB (THAI) ANNUAL REPORT 2017 | 105

Senior Management as of December 31, 2017

Name	Company	Position
1. Steven Ngeo Swee Guan	_	-
2. Yuttachai Teyarachakul	AXA Insurance Public Co.,Ltd.	Director
	National Credit Bureau Co.,Ltd.	Director
3 Chintana Kittiviboolmas	-	-
4. Panittra Vejjajiva	_	-
5. Pailin Ngsriwongse	_	-
6. Piyaporn Ratanaprasartporn	UOB Asset Management (Thailand) Co.,Ltd.	Director
7. Patchanee Vongsilpawattana	-	-
8. Pisal Kattiyothaivong	The Thai Bond Market Association	Director
9. Sayumrat Maranate	-	-
10. James Rama Phataminviphas	_	-
11. Roongthip Angkasirisan	-	-
12. Yau Chi Choi	Thai - Hong Kong Trade Association	Director
13. Pojanee Rungsang	Suthep Boonnak Ltd.	Director
14. Sirima Taecharungnirun	-	-
15. Sasiwimol Arayawattanapong	_	-
16. Busba Virochpoka	_	_
17. Pimolrat Tangkosakul	_	-
18. Ngamjitt Sirijindalert	_	-
19. Esmond Lee Kum Hong	_	-
20. Pornchai Wiwatpattarakul	_	-
21. Manit Panichakul	The Bank and Financial Institution Internal	Chairman of the
	Auditors (BFIIA) Club	Board of Director
	The "Dome Friends" Foundation	Director
22. Poomchai Chusakultanachai	-	-
23. Kanlika Buspavanich	_	_
24. Taravadee Manuschinapisit	_	_
25. Sasitorn Rattanakul	_	_
26. Vajee Pramualrat	_	_
27. Wipaporn Techamaitrechit	_	_
28. Tearavath Trirutdilokkul	_	-
29. Suwassa Anantasa	-	-
30. Danupob Apichitsakul	_	-
31. Nareerut Ariyaprayoon	PWP Enterprise	Director
32. Chantana Vichaikul	-	-
33. Viyada Valyasevi	_	-
34. Apasara Lipipan	UOB Services	Director
35. Montira Utarapichat	-	-
35 Montira Litaranichat		

6. Shares of UOB (Thai), Subsidiaries and Associated Companies

Directors of UOB (Thai) do not own any shares in UOB (Thai) or any of its subsidiaries and associated companies.

7. Auditor's Remuneration

In 2017, the Bank and its subsidiaries paid for audit fee to EY Office Limited amounting to Baht 8,550,000.

Other Information

8. Related Party Transactions

The Bank's transactions with the companies related to the Bank's directors during the year 2017 are as follows:

	loans to	v	0	Outstanding	Interbank and money					Interbank and money		Debt issued		
		loans to	market items	Derivatives	Other	Constitution		market items	Derivatives	and	Other			
	customers	customers	(assets)	assets	assets	Commitments	Deposits	(liabilities)	liadilities	borrowings	liabilities	Related with UOBT Director		
Related companies														
Loxley Pcl.							/					Suebtrakul Soonthornthum		
The Muangthai Life Assurance Pcl.								/				Suebtrakul Soonthornthum		
Underwater World Pattaya Co., Ltd.							/				/	Wee Cho Yaw		
Haw Par Tiger Balm (Thailand) Limited							/				/	Wee Cho Yaw, Wee Ee Cheong		
Underwater World Attractions Pte. Ltd.							/					Wee Cho Yaw		
PPHR (Thailand) Co., Ltd.							/					Wee Cho Yaw		
Loxley Wireless Co., Ltd.							/					Suebtrakul Soonthornthum		
Loxbit Pcl.							/					Suebtrakul Soonthornthum		
Professional Computer Co., Ltd.							/					Suebtrakul Soonthornthum		
Netone Network Solution Co., Ltd.							/					Suebtrakul Soonthornthum		
L Hardware and Services Co., Ltd.							/				/	Suebtrakul Soonthornthum		
Loxley Trading Co., Ltd.							/					Suebtrakul Soonthornthum		
Phatra Leasing Public Company Limited							/					Suebtrakul Soonthornthum		
Golden Land Property Development Pcl.						/	/					Tithiphan Chuerbooncha		
Sathorn Supsin Co., Ltd.	/	/				/	/				/	Tithiphan Chuerbooncha		
TSFC Securities Pcl.								/				Tithiphan Chuerbooncha		
Grand Unity Development Co., Ltd.	/						/	-				Tithiphan Chuerbooncha		
Sidewalk Land Co., Ltd.	,						. /					Tithiphan Chuerbooncha		
DEMCO PLC						/	<i>'</i> ,					Tithiphan Chuerbooncha		
S.L.A Asia Co., Ltd.						/	<i>'</i> ,					Suebtrakul Soonthornthum		
Tisco Securities Co., Ltd.							/	/			/	Sanchai Apisaksiriku		
Tisco Asset Management Co., Ltd.							/	/				Sanchai Apisaksiriku		
Tisco Asset Management Co., Ltd.							/				/	Salicital Apisaksiliku		
Major shareholders														
United Overseas Bank Limited			/	/	/	/		/	/	/	/	Wee Cho Yaw, Wee Ee Cheong		
United Overseas Bank Group of Compar	nies													
- United Overseas Bank (Malaysia) Bhd.			/		/	/		/	/			Wee Cho Yaw, Wee Ee Cheong		
- United Overseas Bank (China) Limited					,	,		,	,			Wee Cho Yaw, Wee Ee Cheong		
- UOB Bullion & Futures, Singapore			/		/							Wee Cho Yaw, Wee Ee Cheong		
- PT Bank UOB Indonesia			/		/							Wee Cho Yaw, Wee Ee Cheong		
- UOB Asset Management (Thailand) Co.,	l td		/		/	/		/			/	Wee Cho Yaw, Wee Ee Cheong Wee Cho Yaw, Wee Ee Cheong		
- OOD Asset ividilagement (malland) CO.,	LIU.				/	/		/			/	WEE CITO TAW, WEE EP CHEONS		

Details of all related party transations are disclosed in Note 33 to the financial statements.

Other Information

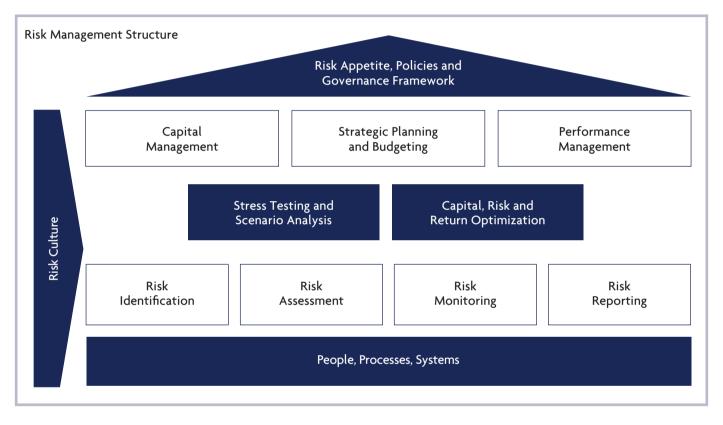
8. Related Party Transactions (Continued)

	Interest	Interest	Fees and service	Fees and service	Net gain (loss) on foreign currency trading and exchange	Other operating	Premises and equipment	Data processing	Other	
	income	expenses	Income	expenses	transaction	income	expenses	charges	expenses	Related with UOBT Director
Related companies										
Loxley Pcl.		/	/							Suebtrakul Soonthornthum
The Muangthai Life Assurance Pcl.		/								Suebtrakul Soonthornthum
Underwater World Pattaya Co., Ltd.		/	/				/			Wee Cho Yaw
Haw Par Tiger Balm (Thailand) Limited		/	/						W	'ee Cho Yaw, Wee Ee Cheong
Loxley Wireless Co., Ltd.		/	/							Suebtrakul Soonthornthum
Loxbit Pcl.		/	/							Suebtrakul Soonthornthum
Professional Computer Co., Ltd.	/									Suebtrakul Soonthornthum
L Hardware and Services Co., Ltd.		/	/							Suebtrakul Soonthornthum
Loxley Trading Co., Ltd.			/							Suebtrakul Soonthornthum
Phatra Leasing Public Company Limited	/		/							Suebtrakul Soonthornthum
Golden Land Property Development Pcl.		/	/							Tithiphan Chuerboonchai
Sathorn Supsin Co., Ltd.	/	/	/							Tithiphan Chuerboonchai
TSFC Securities Pcl.		/	/							Tithiphan Chuerboonchai
Grand Unity Development Co., Ltd.	/									Tithiphan Chuerboonchai
Sidewalk Land Co., Ltd.		/	/							Tithiphan Chuerboonchai
DEMCO PLC		/	/							Tithiphan Chuerboonchai
S.L.A Asia Co., Ltd.		/								Suebtrakul Soonthornthum
Tisco Securities Co., Ltd.		/	/							Sanchai Apisaksirikul
Tisco Asset Management Co., Ltd.		/								Sanchai Apisaksirikul
Major shareholders										
United Overseas Bank Limited	/	/	/		/	/		/	/ W	'ee Cho Yaw, Wee Ee Cheong
United Overseas Bank Group of Companies										
- United Overseas Bank (Malaysia) Bhd.			/		/				W	'ee Cho Yaw, Wee Ee Cheong
- UOB Bullion & Futures, Singapore			,		,					ee Cho Yaw, Wee Ee Cheong
- PT Bank UOB Indonesia					/					ee Cho Yaw, Wee Ee Cheong
- UOB Asset Management (Thailand) Co., Ltd.		/	/		,					ee Cho Yaw, Wee Ee Cheong
- UOB Kay Hian Securities (Thailand) Co., Ltd.	/	,	,		/				**	Wee Cho Yaw

Details of all related party transations are disclosed in Note 33 to the financial statements.

Managing risk is an integral part of UOB (Thai) Group's business strategy. UOB (Thai) Group's risk management approach focuses on ensuring continued financial soundness and safeguarding the interests of our stakeholders, while remaining nimble to seize value-creating business opportunities in a fast-changing environment. UOB (Thai) Group is committed to maintain high standards of corporate governance, sound risk management principles and business practices to achieve sustainable long-term growth. UOB (Thai) Group continuously strives towards best risk management practices to support the strategic objectives. measure, monitor and manage all material risks faced by UOB (Thai) Group. This allows UOB (Thai) Group to concentrate the efforts on the fundamentals of banking and to create long-term value for all UOB (Thai) Group stakeholders.

UOB (Thai) Group's risk appetite, policies and governance frameworks provide the overarching principles and guidance for UOB (Thai) Group's risk management activities. They help to shape the key decisions for capital management, strategic planning and budgeting, and performance management to



UOB (Thai) Group's Approach

UOB (Thai) Group's risk management structure, as shown in the following diagram, aims to promote a "risk aware" culture throughout UOB (Thai) Group. This requires the various risks and control oversight functions to work together with business units to identify their risks and to facilitate their risks and control their self-assessments.

UOB (Thai) Group's risk management strategy is targeted at ensuring proper risk governance so as to facilitate ongoing effective risk discovery and to set aside adequate capital efficiently to cater for the risks arising from UOB (Thai) Group's business activities. Risks are managed within levels established by the senior management committees and approved by the Board and/or its committees. UOB (Thai) Group has put in place a comprehensive framework of policies, methodologies, tools and processes that will help UOB (Thai) Group identify, ensure that the risk dimension is appropriately and sufficiently considered. In particular, UOB (Thai) Group Risk Appetite is part of UOB (Thai) Group's Internal Capital Adequacy Assessment Process (ICAAP), which incorporates stress testing to ensure that UOB (Thai) Group's capital, risk and return are within acceptable levels under stress scenarios. UOB (Thai) Group also takes into consideration the risk appetite in development of risk-related Key Performance Indicators (KPIs) for performance measurement. This serves to embed a risk management mindset and culture throughout the organization.

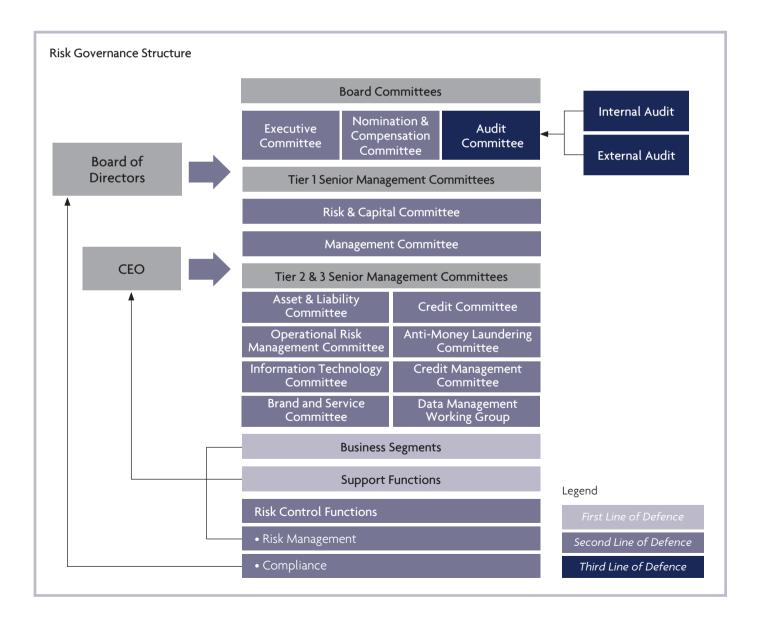
UOB (Thai) Group's implementation of the risk appetite, policies and governance frameworks is supported by a series of risk identification, assessment, monitoring and reporting processes. Risk reports are regularly submitted to management, senior management committees and the Board to keep them apprised of UOB (Thai) Group's risk profile.

Risk Governance

UOB (Thai) Group's responsibility for risk management starts at the top with the Board overseeing a governance structure that is designed to ensure that UOB (Thai) Group's business activities are:

- Conducted in a safe and sound manner and in line with the highest standards of professionalism;
- Consistent with UOB (Thai) Group's overall business strategy and risk appetite; and
- Subject to adequate risk management and internal controls.

In this regard, the Board is supported by Board Committees (i.e. Audit Committee (AC), Nomination and Compensation Committee (NCC), and Executive Committee (EXCO)) and the Tier 1 senior management committees (i.e. Risk and Capital Committee (RCC) and Management Committee (MC)) which are mandated to assist the Board in oversight of risk and reviewing strategic roadmap, financial plan, and budget, as well as monitoring performance against strategy and budget of UOB (Thai) Group.



The CEO has established Tier 2 and Tier 3 senior management committees to assist him and senior management in making business decisions involved in specific risk areas with due consideration to risks and returns. The Tier 2 and Tier 3 senior management committees involved in this includes

- Asset & Liability Committee (ALCO)
- Operational Risk Management Committee (ORMC)
- Information Technology Committee (ITC)
- Brand and Service Committee (BSC)
- Credit Committee (CC)
- Anti-Money Laundering Committee (AMLC)
- Credit Management Committee (CMC)
- Data Management Working Group (DMWG)

The Board reviews and approves the overall risk appetite and level of risk capital to maintain for UOB (Thai) Group.

Risk management is also the responsibility of every employees within UOB (Thai) Group. Robust risk governance and accountability are embedded in UOB (Thai) Group's culture through an established framework that ensures appropriate oversight and accountability for the effective management of risk throughout UOB (Thai) Group and across risk types. This is executed through an organization control structure that provides three "lines-of-defence" as follows;

First Line of Defence - The Risk Owner:

The business and business support functions have primary responsibility for implementing and executing effective controls for the management of risks arising from their business activities. This includes establishing adequate managerial and supervisory controls to ensure compliance with approved risk policies, appetite, limits and controls and to highlight control breakdowns, inadequacy of processes and unexpected risk events.

Second Line of Defence - Risk Oversight:

The risk and control oversight functions (such as Risk Management and Compliance), Head of Risk Management, Head of Compliance and senior management committees provide the second line of defence.

The risk and control oversight functions support UOB (Thai) Group's strategy of balancing growth with stability by facilitating business development within a prudent, consistent and efficient risk management framework. This includes setting risk policies, frameworks, risk appetite and limits within which the business functions must operate. The risk and control functions are also responsible for the independent review and monitoring of UOB (Thai) Group's risk profile and highlight any significant vulnerabilities and risk issues to the respective management committees.

The independence of risk management from business functions ensures the necessary balance in risk \checkmark return decisions. It also helps UOB (Thai) Group to achieve proper corporate governance.

Third Line of Defence - Independent Audit:

UOB (Thai) Group' s internal and external auditors conduct risk-based audits covering all aspects of the first and second lines of defence to provide independent assurance to the CEO, Audit Committee and the Board, on the effectiveness of the risk management and control structure, policies, frameworks, systems and processes.

Risk Appetite

UOB (Thai) Group has established a risk appetite framework to define the amount of risk UOB (Thai) Group is prepared to take in pursuit of its business objectives. The objective of establishing a risk appetite framework is not to limit risk-taking but to ensure that UOB (Thai) Group's risk profile remains within well-defined and tolerable boundaries. The framework was formulated based on the following key criteria:

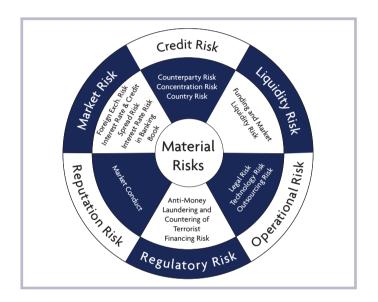
- Relevance to respective stakeholders, with appropriate levels of granularity;
- Practical, consistent and easy to understand metrics for communication and implementation;
- Alignment to key elements of UOB (Thai) Group's business strategy; and
- Analytically substantiated and measurable metrics.

The risk appetite defines suitable thresholds and limits across key areas including but not limited to credit risk, country risk, market risk, liquidity risk, operational risk and reputation risk. UOB (Thai) Group's risk taking approach is focused on businesses which are understood and well-equipped to manage the risk involved. Through this approach, UOB (Thai) Group aims to minimize earnings volatility and concentration risk and ensure that UOB (Thai) Group's high credit rating, strong capital and funding base remain intact. This allows UOB (Thai) Group to be a stable partner of the customers through changing economic conditions and cycles.

UOB (Thai) Group's risk appetite framework is updated and approved annually by the Board. Management monitors and reports the risk limits to the senior management committees and the Board.

Material Risks

UOB (Thai) Group's business strategies, products, customer profiles and operating environment expose us to a number of financial and non-financial risks. Identifying and monitoring of key risks are integral to UOB (Thai) Group's approach to risk management. It allows UOB (Thai) Group to make proper assessment and proactively mitigate these risks across UOB (Thai) Group. The key risks which could impact the success of achieving UOB (Thai) Group's strategic objectives are as follows;



UOB (Thai) Group has adopted the Basel Framework and is in compliant with regulatory requirements on Risk Based Capital Adequacy Requirements. UOB (Thai) Group continues to adopt a prudent and proactive approach in navigating the evolving regulatory landscape, with emphasis on sound risk management principles in delivering sustainable returns.

UOB (Thai) Group has adopted the Foundation Internal Ratings-Based (FIRB) approach for non-retail exposures and the Advanced Internal Ratings-Based (AIRB) approach for retail exposures. For Market and Operational risks, UOB (Thai) Group has adopted the Standardised Approach (SA).

UOB (Thai) Group has also adopted ICAAP to assess on an ongoing basis the amount of capital necessary to support UOB (Thai) Group's activities. UOB (Thai) Group reviews the ICAAP periodically to ensure that UOB (Thai) Group remains well-capitalised after considering all material risks. Stress testing is conducted to determine capital adequacy under stress conditions.

UOB (Thai) Group's Pillar 3 Disclosure Policy addresses the disclosure requirements specified by regulators.

Credit Risk

Credit risk is the risk of loss arising from any failure by a borrower or counterparty to meet their financial obligations when such obligations are due. Credit risk is the single largest risk that UOB (Thai) Group faces in our core business as a commercial bank, arising primarily from loans and other lending related commitments to retail, corporate and institutional borrowers. Treasury and capital market operations and investments also expose UOB (Thai) Group to counterparty and issuer credit risks.

Integral to the management of credit risk is a framework that clearly defines policies and processes relating to the measurement and management of credit risk. We review and stress our portfolio regularly, and we continually monitor the operating environment to identify emerging risks and to formulate mitigation action.

Credit Risk Governance and Organization

RCC and CMC are the key oversight committees for credit risk. They support the CEO, EXCO and the Board in managing the UOB (Thai) Group's overall credit risk exposures. The RCC serves as an executive forum for discussions on all creditrelated issues including the credit risk management framework, policies, processes, infrastructure, methodologies and systems. While the CMC reviews and assesses UOB (Thai) Group's credit portfolios, processes and credit risk profiles.

Credit Risk Management Division is responsible for the reporting, analysis and management of all elements of credit risk. It develops credit policies and guidelines, and focuses on facilitating business development within a prudent, consistent and efficient credit risk management framework.

Credit Risk Policies and Processes

UOB (Thai) Group has established credit policies and processes to manage credit risk in the following key areas:

Credit Approval Process

To maintain the independence and integrity of the credit approval process, the credit origination and approval functions are clearly segregated. Credit approval authority is delegated to officers based on their experience, seniority and track record, and is based on a risk-adjusted scale according to a borrower's credit rating. All credit approval officers are guided by credit policies that are periodically reviewed to ensure their continued relevance to the UOB (Thai) Group's business strategy and the business environment.

Credit Concentration Risk

Credit concentration risk may arise from a single large exposure or from multiple exposures that are closely correlated. This is managed by setting exposure limits on borrowers, obligors, industries, portfolios, and countries, generally expressed as a percentage of the capital base.

^{112 |} UOB (THAI) ANNUAL REPORT 2017

We manage our credit risk exposures through a robust credit underwriting, structuring and monitoring process. Credit exposures are well-diversified across industries. Regular assessments of emerging risks and reviews on industry trends and country outlooks to provide a forward-looking view on developments that could impact UOB (Thai) Group's portfolio. We also conduct stress testing periodically to assess the resilience of the portfolio in the event of a marked deterioration in operating conditions.

Credit Stress Test

Credit stress testing is a core component of UOB (Thai) Group's credit portfolio management process. The three objectives of stress-testing are (i) to assess the profit and loss and balance sheet impact of business strategies, (ii) to quantify the sensitivity of performance drivers under various macroeconomic and business planning scenarios, and (iii) to evaluate the impact of management decisions on capital, funding and leverage. Supervisory and / or internal stress tests may be conducted periodically under the change in economic conditions to identify if any risk mitigation actions should be taken. Under stress scenarios such as a severe recession, significant losses from the credit portfolio may occur. Stress tests are used to assess if UOB (Thai) Group capital can withstand such losses and their impact on profitability and balance sheet quality. Stress tests also help us, identify the vulnerability of various business units under such scenario and formulate appropriate mitigating actions.

Our stress test scenarios consider potential and plausible macroeconomic and geopolitical events in varying degrees of likelihood and severity. We also consider varying strategic planning scenarios where the impact of different business scenarios and proposed managerial actions are assessed. These are developed through consultation with relevant business units, and are approved by senior management prior to submission to relevant committees for approval.

Intra-group Transaction

Any intra-group transactions shall be executed on an armslength basis at market commercial terms. Risk exposure as well as impact on capital adequacy incurred from intra-group transactions shall be monitored and controlled as a normal business practice. UOB (Thai) Group has stipulated the approval process for intra-group transactions e.g. normal intra-group transactions such as granting credit, which is subject to approval by UOB (Thai) EXCO with ratification by the Board.

Credit Risk Mitigation

Potential credit losses are mitigated through a variety of instruments such as collateral, guarantees and netting arrangements. As a fundamental credit principle, UOB (Thai) Group generally does not extend credit facilities solely on the basis of the collateral provided. All credit facilities are granted based on the credit standing of the borrower, source of repayment and debt servicing ability. Collateral is taken whenever possible to mitigate the credit risk assumed and the value of the collateral is monitored periodically. The frequency of valuation depends on the type, liquidity and volatility of the collateral value as well as in accordance with BOT's requirements. The main types of collateral taken by UOB (Thai) Group are cash, qualified marketable securities, and real estate. Appropriate haircuts are applied to the market value of collateral, reflecting the underlying nature of the collateral, quality, volatility and liquidity. In addition, collateral taken by UOB (Thai) Group has to fulfill certain eligibility criteria (such as legal certainty across relevant jurisdictions) in order to be eligible for IRB purposes.

In extending credit facilities to small- and medium-sized enterprises (SMEs), we also often take personal guarantees as a form of moral support to ensure moral commitment from the principal shareholders and directors. For IRB purposes, we do not recognise personal guarantees as an eligible credit risk protection. Corporate guarantees are often obtained when the borrower's creditworthiness is not sufficient to justify an extension of credit. To recognise the effects of guarantees under the FIRB approach, we adopt the Probability of Default (PD) substitution approach whereby the PD of an eligible guarantor of an exposure will be used for calculating the capital requirement.

Exposures arising from foreign exchange and derivatives are typically mitigated through agreements such as the International Swaps and Derivatives Association (ISDA) Master Agreements and the Credit Support Annex (CSA). Such agreements help to minimise credit exposure by allowing UOB (Thai) Group to offset what it owes to counterparty against what is due from that counterparty in the event of a default.

Credit Monitoring and Remedial Management

We regularly monitor credit exposures, portfolio performance and emerging risks that may impact our credit risk profile. Internal risk reports are presented to relevant committees to update senior management on credit trends and to provide alerts on key economic, political and environment developments across major portfolios.

Delinquency Monitoring

UOB (Thai) Group monitors closely the delinquency of borrowing accounts as it is a key indicator of credit quality. An account is considered as delinquent when payment is not received on the due date. Any delinquent account, including a revolving credit facility (such as an overdraft) with limit excesses, is closely monitored and managed through a disciplined process by officers from business units and risk management functions. Where appropriate, such accounts are also subject to more frequent credit reviews.

Classification and Loan Loss Impairment

UOB (Thai) Group classifies its loan portfolios according to the borrower's ability to repay the credit facility from their normal source of income. There is an independent credit review process to ensure the appropriateness of loan grading and classification in accordance with internal policy and regulatory guidelines. All borrowing accounts are classified into 'Pass', 'Special Mention' or 'Non-Performing' categories. Non-Performing loans (NPLs) are further classified as 'Substandard', 'Doubtful' or 'Doubtful of Loss' in accordance with Bank of Thailand (BOT) guidelines. Any account which is delinquent (or in excess for a revolving credit facility such as an overdraft) for more than 90 days will be categorised automatically as 'Non-Performing'. In addition, any account that exhibits weaknesses that may jeopardise repayment on existing terms will be categorised as 'non-performing'.

Upgrading and declassification of a NPL account to 'Pass' or 'Special Mention' status must be supported by a credit assessment of the repayment capability, cash flows and financial position of the borrower. UOB (Thai) Group must also be satisfied that once the account is declassified, the account is unlikely to be classified again in the near future.

A restructured account is categorised as "Non-Performing" and placed on the appropriate classified grade depending on UOB (Thai) Group's assessment of the financial conditions of the borrower and the ability of the borrower to repay based on the restructured terms. A restructured account must comply fully with the restructured terms in accordance with internal policy and regulatory requirements before it can be declassified.

Special Asset Management

Special Asset Management (SAM) manages the non-performing portfolios of UOB (Thai) Group's non-retail portfolio whereas Credit Management manages the retail non-performing portfolios. SAM/Credit Management proactively manages a portfolio of NPL accounts, with the primary intention of nursing these accounts back to health and transferring them back to the respective business units if it meets the guidelines. In addition, SAM also manages accounts that UOB (Thai) Group intends to exit in order to maximise debt recovery.

Write-off Policy

A classified account that is not secured by any realisable collateral or account with collateral that are worthless will be written off either when the prospect of recovery is considered poor or when all feasible avenues of recovery have been exhausted. This is in compliance with regulatory guidelines.

Internal Credit Rating System

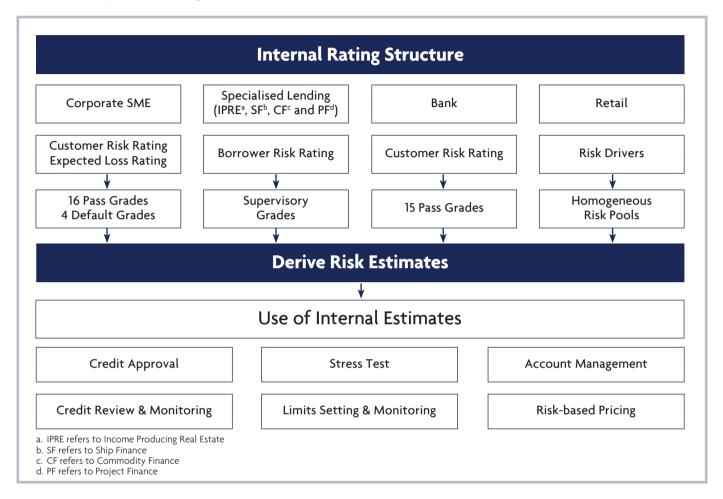
UOB (Thai) Group employs internal rating models to support the assessment of credit risk and the assignment of exposures to rating grades or pools. Internal ratings are used pervasively by UOB (Thai) Group in the areas of credit approval, credit review and monitoring, credit stress testing, limits setting, pricing and account management.

UOB (Thai) Group has established a credit rating governance framework to ensure the reliable and consistent performance of its rating systems. The framework defines the roles and responsibilities of the various parties in the credit rating process, including independent model performance monitoring, annual model validation and independent reviews by Internal Audit.

Credit risk models are independently validated before they are implemented to ensure they are fit for purpose. To monitor the robustness of these rating models on an ongoing basis, all models are subject to annual review conducted by model owners to ascertain that the chosen risk factors and assumptions continue to remain relevant for the respective portfolios. All new models, model changes and annual reviews are approved by RCC or EXCO, depending on the materiality of the portfolio.

Rating Structure

UOB (Thai) Group's internal rating structure is illustrated below.



Non-retail Exposures

UOB (Thai) Group has adopted the Foundation Internal Ratings-Based (FIRB) approach for its non-retail exposures with an exception for Sovereign asset class where Standardised Approach is applied. Under FIRB approach, the probability of default (PD) for each borrower is estimated using internal models. These PD models employ qualitative and quantitative factors to provide an assessment of the borrower's ability to meet their financial obligations, and are calibrated to provide an estimate of the likelihood of default over a one-year time horizon. A default is considered to have occurred if:

- The obligor is unlikely to pay its credit obligations in full to UOB (Thai) Group, without recourse by UOB (Thai) Group to actions such as realising the security; or
- The obligor is past due for more than 90 days on any credit obligation to UOB (Thai) Group.

Supervisory loss given default (LGD) and exposure at default (EAD) parameters prescribed by BOT are used together with the internal credit ratings to calculate risk weights and regulatory capital requirements.

While UOB (Thai) Group's internal risk rating grades may show some correlation with the rating grades of External Credit Assessment Institutions (ECAIs), they are not directly comparable or equivalent to the ECAI ratings.

Corporate Asset Class

UOB (Thai) Group has developed the Corporate SME model (CSME) to rate exposures in the Claims on Corporate Asset Class. Credit risk factors used to derive a borrower's risk rating include its' financial strength, quality of management, business risks, and the industry in which it operates. The borrower risk rating process is augmented by facility risk ratings, which take into account the type and structure of the facility, availability and type of collateral, and seniority of the exposure.

The internal rating grade structure for the corporate asset class consists of 16 pass grades and 4 default grades. The CSME model is mapped to the rating scale by calibration that takes into account UOB (Thai) Group's long-term average portfolio default rate.

Specialised Lending Asset Sub-Class

Within the corporate asset class, UOB (Thai) Group has four sub-classes for Specialised Lending: Income Producing Real Estate (IPRE), Commodity Finance (CF), Project Finance (PF) and Ship Finance (SF). The internal risk grades are derived based on a comprehensive assessment of financial and non-financial risk factors using internal scorecards. The internal risk grades are mapped to the five supervisory slotting categories, which determine the risk weights to be applied to the exposures.

Bank Asset Class

Our internal Bank scorecard takes into account asset quality, capital adequacy, liquidity, management, regulatory environment and robustness of the overall banking system. The scorecard has an internal rating grade structure consisting of 15 pass grades.

Retail Exposures

We have adopted the AIRB approach for our retail exposures, which comprises residential mortgages, qualifying revolving retail exposures and other retail exposures.

Exposures within each of these asset classes are not managed individually, but as part of a pool of similar exposures based on borrower and transaction characteristics. Internal risk models are used to estimate PD, LGD and EAD parameters for each of these exposure pools based on historical internal loss data. Where internal loss data is insufficient to provide robust risk estimates, the risk models may incorporate internal and/or external proxies, and where necessary, may be augmented with appropriate margins of conservatism.

Residential Mortgage Asset Class

This includes Housing Loans secured against a mortgage of a residential property or properties which meet criteria stipulated by the regulatory guidelines. We assess and manage our residential mortgage exposures using UOB (Thai) Group's framework of credit policies, procedures and risk models.

Qualifying Revolving Retail Exposures (QRRE) Asset Class

This includes credit card exposures and other unsecured revolving credit lines which meet the criteria stipulated by the regulatory guidelines. We assess and manage QRRE using internal credit policies and procedures in combination with the application and behaviour scorecards and risk models.

Other Retail Asset Class

This includes exposures to individuals in the forms of personal term loan or revolving credit and lines of credit, which is not qualified as QRRE. UOB (Thai) Group's products such as

Mortgage Link, I-Cash, Provident Fund, and Staff Term Loan (not for residential purpose) are classified as other retail; exposures to individuals for businesses or to small businesses, i.e. retail SME. We assess and manage these exposures using UOB (Thai) Group's framework of credit policies, procedures in combination with application and behaviour scorecards and risk models.

Credit Exposures Subject To Supervisory Prescribed Risk Weight

Equity Asset Class

According to BOT's guidelines, UOB (Thai) Group is eligible to apply 100% risk weight to equity exposures which have been exempted from IRB capital computation.

Credit Exposures Subject To Standardised Approach

UOB (Thai) Group applies the SA for portfolios which are immaterial in terms of both size and risk profile and for transitioning portfolios. We will progressively migrate our transitioning portfolio ie. exposures to non-bank financial institutions, to the IRB approach, subject to regulatory approval. For exposures subject to the SA, prescribed risk weights based on asset class are used in the computation of regulatory capital except for Claims on Corporate where 100% risk weight is applied.

Responsible Financing

UOB (Thai) Group are committed to responsible financing to support sustainable development and to mitigate environmental, social and governance (ESG) risks in our lending. UOB (Thai) Group's Credit Policy includes a Responsible Financing Policy and guidelines with clear roles and responsibilities for due diligence. Credit Approval is responsible for ensuring that all ESG-related risks are adequately addressed.

The Responsible Financing Policy applies to all of UOB (Thai) Group's direct borrowers within Wholesale Banking. Companies subject to enhanced due diligence with sector specific guidance are within the following eight defined high-risk industries.

- Agriculture
- Metals and Mining
- Chemical
- Infrastructure
- Forestry
- Defence
- Energy
- Waste Management

The Responsible Financing Policy, supported by a comprehensive set of guidelines, requires the borrowers to comply with local ESG regulations. The borrowers are also recommended to follow established industry standards and to obtain relevant certifications.

The policy also prohibits financing to the following companies:

- With operations in UNESCO World Heritage Sites, RAMSAR Wetlands, forests of high conservation value or sites with critical natural habitat;
- Without measures in place to manage or to mitigate the risk of air, soil and water pollution

Market Risk

Market risk is the risk of losses arising from the volatility of the price or value of assets, liabilities and financial obligations held by UOB (Thai) Group. Market factors which may affect such prices or values are changes on interest rates, foreign exchange, equity prices and commodity prices.

Market risk is governed by the Asset and Liability Committee (ALCO), which meets monthly to review and provide directions on market risk matters. The Market Risk Management Unit (MRM) supports the ALCO with independent assessment of the market risk profile of UOB (Thai) Group.

UOB (Thai) Group's market risk framework comprises market risk policies, practices, control, and risk limits structure with appropriate delegation of authority. In addition, we have a stringent Product/Service Programme due diligence process in place to ensure that market risk issues are adequately addressed prior to product launches.

Market risk capital is provided for all trading exposures within UOB (Thai) Group, as well as Banking Book FX and commodity exposures. UOB (Thai) Group currently adopts the Standardised Approach for the calculation of regulatory market risk capital but uses daily Value-at-Risk (VaR) to measure and control trading market risks. To complement the VaR measure, stress and scenario tests are performed to identify UOB (Thai) Group's vulnerability to event risk. These tests serve to provide early warnings of plausible extreme losses to facilitate proactive management of market risks.

In addition, VaR estimates are backtested against profit and loss of the trading book to validate the robustness of the methodology. The backtesting process analyses whether exceptions are due to model deficiencies or market volatility.

Interest Rate Risk in Banking Book

The ALCO maintains oversight of the effectiveness of the interest rate risk management structure. Balance Sheet Risk Management Division (BSRM) supports the ALCO in monitoring the interest rate risk profile of the banking book.

The primary objective of interest rate risk management is to protect and enhance capital or economic net worth through adequate, stable and reliable growth in net interest earnings under a broad range of possible economic conditions. This is achieved by ensuring that interest rate risk in banking book is identified, measured, monitored and managed over a range of potential and realistic interest rate scenarios, including under stress situations.

Interest rate risk in banking book exposure is quantified using static analysis tools. Static analysis tools include re-pricing gap which provide indications of the potential impact of interest rate on interest rate income and price value through the analysis of the sensitivity of assets and liabilities to change in interest rate. Mismatches in the longer tenor will experience greater change in the price-value of interest rate positions than similar positions in the shorter tenor.

In addition, stress test is also performed regularly to assess the adequacy of capital in meeting the impact of extreme interest rate movements on the balance sheet. Such tests are performed to provide early warnings of potential extreme losses, facilitating the proactive management of interest rate risks in an environment of rapid financial market changes.

The risks arising from the trading book, such as interest rates, foreign exchange rates and equity prices are managed and controlled under the market risk framework that is discussed under the Market Risk section.

Liquidity Risk

Liquidity risk is the risk that UOB (Thai) Group may not be able to meet their obligations as they fall due as a result of inability to liquidate their assets or to cover funding requirements at an appropriate price, resulting in losses to UOB (Thai) Group.

UOB (Thai) Group maintains sufficient liquidity to fund its day-to-day operations, meet deposit withdrawals and loan disbursements, and repay borrowings. Hence, liquidity is managed in a manner to address known as well as unanticipated cash funding needs.

Liquidity risk is managed in accordance with a framework of policies, controls and limits established by the ALCO. These policies, controls and limits enable the Bank to monitor and manage liquidity risk to ensure that sufficient sources of funds are available over a range of market conditions. These include minimising excessive funding concentrations by diversifying the sources and terms of funding as well as maintaining a portfolio of high quality and marketable debt securities.

UOB (Thai) Group takes a conservative stance in its liquidity management by continuing to gather core deposits, ensuring that liquidity limits are strictly adhered to and that there are adequate liquid assets to meet cash shortfall.

The distribution of deposits is managed actively to ensure a balance between cost effectiveness, continued accessibility to funds, and diversification of funding sources. Important factors in ensuring liquidity are competitive pricing, proactive management of UOB (Thai) Group's core deposits and the maintenance of customer confidence.

Liquidity risk is aligned with the regulatory liquidity risk management framework, and is measured and managed on a projected cash flow basis. UOB (Thai) Group is monitored under business as usual, and stress scenarios. Cash flow mismatch limits are established to limit the Bank's liquidity exposure. The Bank also employs liquidity early warning indicators and trigger points to signal possible contingency situations.

With regard to the regulatory requirements on Liquidity Coverage Ratio (LCR) which are effective from 1 January 2016, our LCR were above 100% for the position as of December 2017.

Contingency funding plans are in place to identify potential liquidity crises using a series of warning indicators. Crisis escalation processes and various strategies including funding and communication have been developed to minimise the impact of any liquidity crunch.

Operational Risk

Operational risk is the risk of loss resulting from inadequate or failed internal processes, people and systems, or from external events. Operational risk includes regulatory, legal and reputation risks but excludes strategic risk.

Our objective is to manage operational risk at appropriate levels relative to the markets in which the businesses operate.

Operational Risk Governance, Framework and Tools

Operational risk is managed through a framework of policies, and procedures by which business and support units properly identify, assess, monitor, mitigate and report their risks. The Operational Risk Management Committee meets monthly to provide oversight of operational risk matters across the UOB (Thai) Group.

The Operational Risk Governance structure adopts the Three Lines of Defence Model. The businesses as the first line of defence are responsible for establishing a robust control environment as part of their day-to-day operations. Each Business is responsible for implementing the operational risk framework and policies, embedding appropriate internal controls into processes and maintaining business resilience for key activities.

The Operational Risk Management Division as the second line of defence oversees the management of operational risk. It exercises governance over operational risk through providing relevant frameworks, policies, programmes and systems, quality assurance of internal controls as well as operational risk measurement. It also monitors and reports operational risk issues to senior management, the relevant management committees and the Board.

Internal Audit acts as the third line of defence by providing an independent and objective assessment on the overall effectiveness of the risk governance framework, and internal control through periodic audit review.

A key component of the operational risk management framework is risk identification and control self-assessments. This is achieved through the implementation of a set of operational risk programmes. Several risk mitigation policies and programmes are in place to maintain a sound operating environment.

We have a business continuity and crisis management programme in place to ensure prompt recovery of critical business functions should there be unforeseen events. Our senior management provides an annual attestation to the Board on the state of business continuity readiness of the UOB (Thai) Group.

We have also established a technology risk management framework to enable the UOB (Thai) Group to manage technology risks in a systematic and consistent manner.

Regulatory risk refers to the risk of non-compliance with laws, regulations, rules, standards and codes of conduct. We identify, monitor and manage the risk through a structured governance framework of Compliance policies, procedures and guidelines maintained by the UOB (Thai) Group. The framework also manages the regulatory breaches and sanctions relating to Anti-Money Laundering and Countering the Financing of Terrorism.

The UOB (Thai) Group actively manages fraud and bribery risks. Programmes and policies, including a whistle-blowing programme, a material risk notification protocol and a fraud risk awareness training programme, have been developed to manage such risks. All employees are guided by a Code of Conduct, which includes anti-bribery and anti-corruption provisions.

Legal Risk arises from unenforceable, unfavourable, defective or unintended contracts lawsuits or claims, developments in laws and regulations, or non-compliance with applicable laws and regulations. Business units work with the Bank's legal counsel and external legal counsel to ensure that legal risks are effectively managed.

Reputation risk is the risk of adverse impact on earnings, liquidity or capital arising from negative stakeholder perception or opinion on the UOB (Thai) Group's business practices, activities and financial condition. The UOB (Thai) Group recognizes the impact of reputation risk and we have developed a policy to identify and to manage the risk across the UOB (Thai) Group.

Our insurance programme which covers crime, fraud, civil liability, property damage, public liability, as well as directors' and officers' liability enables us to mitigate operational losses resulting from significant risk events.

^{118 |} UOB (THAI) ANNUAL REPORT 2017

Report of the Audit Committee

The Audit Committee ("the AC") of United Overseas Bank (Thai) Pcl. comprises four independent directors: Mr. Chanitr Charnchainarong, the AC Chairman, Mr. Chinnawat Bulsuk, Mr. Suebtrakul Soonthornthum and Mr. Tithiphan Chuerboonchai as Committee members. All the Committee members are non-executive directors and non-employees of the Bank.

In 2017, the Committee held four (4) meetings to review the Bank's internal control system and discuss financial and operational business issues with the Bank's External and Internal Auditors. Relevant Management members were invited to attend the meetings to provide additional information and clarification of the internal control systems.

Major matters in the meetings were as follows:

- Approved the Annual Planned Schedules for the Audit Committee Meetings
- Approved and monitored the Internal Audit Year Plan, the 2-Year Strategic Plan, and resources of the Internal Audit, including approval for the revision of the 2017 IA Year Plan
- Evaluated the Performance Evaluation of the Head of Internal Audit
- Reviewed and approved the Audit Committee Charter, Internal Audit Charter, Policy on Fraud and Whistle-Blowing Policy
- Reviewed and approved the Ownership and Accountability of the Policy on Fraud changed to be managed by Integrated Fraud Management ('IFM'), a new function established to enhance UOB Group's management of fraud risk by providing an overarching framework and governance model across sectors and geographies. IFM is in the 2nd Line of Defense under Group Risk Management and becomes new owner of Fraud investigation mandate since 1 September 2017. Internal Audit will continue to manage Whistleblowing.
- Reviewed the Scope and Results of the Audit and Key Accounting and Auditing Areas, including the meetings (non-executive session) held with the External Auditor (EY)
- Reviewed and discussed the adequacy and effectiveness of the Bank's Internal Control System with the Senior Management, Internal and External Auditors as well as the Management's Responses to the control deficiencies and timely remedial actions taken
- Reviewed the major items of the financial reports, the Management Letter (ML) and the reliability of those reports, and the reasonableness of the Connected and Related Parties' transactions
- Reviewed and proposed the re-appointment of the External Auditor and the Audit Fee to the Board of Directors for approval
- Reviewed and noted the Internal Audit quarterly reports, major findings and status updates including the compliance with internal and external regulations
- Reviewed and noted the independence of the external auditors as well as the independence and objectivity of Internal Audit on an annual basis
- Noted the Group Audit report including key initiatives and progress
- Noted the implementation timeline and progress of the Governance, Risk and Compliance (GRC) system, and the Management Governance and Oversight Rating (MGOR), accorded with the IA Plan
- Noted the Follow-Up Report of Internal Audit for the Quality Assurance Review (QAR) program (External Assessment) and its result that was rated as "Generally Conforms" with the Institute of Internal Auditors' Standards (The IIA's Standards)
- Noted the updates of the International Professional Practices Framework of Internal Audit (the New IPPF) with effect from January 2017.
- Noted the Compliance and Risk Management quarterly reports

Report of the Audit Committee

- Noted the implementation issues, progress, and audit result of Basel II Internal Ratings Based Approach (IRBA), the Internal Capital Adequacy Assessment Process (ICAAP), and Basel III
- Noted the regulators' examination results and implementation progress, e.g., the BOT, MAS and etc.
- Performed and reported the annual self-assessment of the AC to the Board of Directors.

The Committee has continuously reviewed and assessed the Bank's key risks, controls, governance and monitoring system through the Bank's Internal Audit and upon the discussions with the External Auditor and Senior Management. From the evaluation of the Bank's Internal Control System, it was concluded that the Bank's Internal Control in the areas of financial reporting and risk management is adequate and reliable, and that reinforces the Bank to continue to improve the overall internal control system.

Mr. Chanitr Charnchainarong Chairman of the Audit Committee 7 March 2018

Opinion of the Audit Committee on the Bank's Internal Control System

The Board of Directors has reviewed the Audit Committee report and the opinion on the adequacy of Internal Control System prepared by the Audit Committee during the Board of Directors' Meeting No. 604 held on 9 March 2018. Participants of the meeting included the Audit Committee members comprising the four independent directors who are not employees of the Bank.

The Audit Committee's opinion on the Internal Control System of the Bank and its subsidiaries was summarised after the meetings with the Senior Management and External Auditor, and upon the reports of the Risk Management Dashboard and Key Risk and Control Self-Assessment (KRCSA) implemented by Operational Risk Management (ORM), and the Quarterly Reports by Risk Management, Compliance and Internal Audit.

The evaluation of the Bank's Internal Control System was divided into five sections as follows:

- Organisation Control and Environment Measures
- Risk Management Measures
- Management Control Activities
- Information and Communication Measures
- Monitoring and Evaluation

The Audit Committee is of the opinion that the Bank has in place an adequate internal control system. The Audit Committee has been regularly notified of the issues arisen and remedial actions taken.

The External Auditor of the Bank is EY Office Limited (EY) of which Ms. Rachada Yongsawadvanich, a Certified Public Accountant (CPA), as Designated External Auditor, has examined and given her opinion that the Bank and its subsidiaries' Financial Statements present fairly, in all material respects, the financial position of United Overseas Bank (Thai) Public Company Limited and its subsidiaries and of United Overseas Bank (Thai) Public Company Limited as at 31 December 2017, and the results of their operations, and cash flows for the year then ended in accordance with generally accepted accounting principles.

Mr. Chanitr Charnchainarong Chairman of the Audit Committee 7 March 2018

Report of the Nomination and Compensation Committee

The Nomination and Compensation Committee is appointed by the Board of Directors, and consists of four Directors, two of whom are Independent Directors (including the Committee Chairman) as follows:

- Mr. Suebtrakul Soonthornthum
 Mr. Chinnawat Bulsuk
 Member
- 3) Mr. Wee Ee Cheong Member
- 4) Mr. Lee Chin Yong

The Nomination and Compensation Committee held 5 meetings in 2017.

The Nomination and Compensation Committee is responsible for the setting up of policies and criteria for considering the selection and remuneration of the Bank's Board members and the Bank's Senior Management which includes the following:

- Review the nomination of qualified Board Directors, CEO and Management from Executive Director (ED) level and above, including any internal promotions to the rank of Executive Director (ED) and above;
- Recommend the remuneration of Board Directors, and review the remuneration of the Senior Management team.

Member

In selecting a Board Director, CEO and Senior Management, the factors to be taken into consideration, in addition to all applicable regulatory requirements, include the candidate's academic qualifications, personal character, technical and leadership competence, employment and career experience, and his or her management philosophy and management vision. The successful candidate must share the Board's and Management's philosophy and vision in managing the financial institution in order to ensure that the institution's goals are met. Furthermore, the candidate must share the same beliefs that will help establish mutual trust and close working relationships with the Board and with the Senior Management team. The Nomination and Compensation Committee will review the successful candidate for suitability before the bank proceeds to obtain approval from the Bank of Thailand and from the Board of Directors.

In setting compensation for 2017 as disclosed in this Annual Report, the scale and component of remuneration for the Board's Executive and Non-Executive Directors are based on the fee structure, role of each director and relevant policies/ practices while the remuneration for the Senior Management are comparable to the general practice in the financial industry with regard to work experience and the Bank's overall performance results and in accordance with the principles and policies which have been approved by the Board and shareholders.

The Bank believes in the remuneration policy and principle of meritocracy – which is to ensure that each staff including that of Senior Management is rewarded and recognized based on his or her level of performance and contribution to the Bank.

The Nomination and Compensation Committee will, based on the bank's financial performance, market and industry rewards trends, as well as on GDP and inflation rate projections, proposes the annual staff remuneration increment and variable performance bonus rates to the Board of Directors for consideration and approval in the first quarter of each year.

ublinkere/

Mr. Suebtrakul Soonthornthum Chairman, Nomination & Compensation Committee 28 February 2018

Corporate Governance

United Overseas Bank (Thai) Public Company Limited (the "Bank" or "UOB (Thai)"), a subsidiary of United Overseas Bank Limited ("UOB"), is committed to maintaining good corporate governance. The Bank believes that good corporate governance is fundamental to sustaining business growth, as well as safeguarding the interests of all stakeholders including shareholders, employees, business partners, customers, government entities with supervisory authority and auditors. The Bank has established a Code of Conduct (the "Code") which sets out good practices that all directors and employees, including the Management team, should observe to uphold the Bank's values of Honourable, Enterprising, United and Committed.

The Board of Directors (the "Board") has set up various board committees to assist the Board in overseeing the Bank's affairs. The Bank has in place a comprehensive system of internal controls to safeguard its business and the interests of its stakeholders including depositors.

Control Systems, Risk Management, Compliance and Internal Audit

The Board and Management recognise the importance of having robust internal controls, as well as effective risk management, compliance and internal audit functions. The Bank has set up various committees to assist the President and Chief Executive Officer in overseeing the day-to-day operations of the Bank. All business and support units within the Bank are expected to comply with the guidelines on internal controls and ethics. Internal control activities form an integral part of operational processes. The Bank has established appropriate dual controls, segregating the operational functions and the control and monitoring functions, to achieve appropriate checks and balances.

Risk Management is an independent function which is responsible for putting in place the strategy, policies and processes for identifying, measuring, controlling and reporting risks of the UOB (Thai) Group. The function works with business and support units and the relevant senior management committees to develop and implement the appropriate risk management strategies, frameworks, policies and processes. More information on the Bank's risk management can be found in the 'Risk Management' section of this Annual Report and the Pillar III disclosure on the Bank's website.

An independent function, Compliance manages compliance risks and reports directly to the Board. It is responsible for communicating, educating and advising all units in the Bank on applicable regulatory developments and the impact on business practices, conducting compliance reviews and tests with a view to ensuring that the Bank conducts its business in compliance with all applicable laws, regulations and measures against money-laundering, terrorist-financing and financial crime, and administering training on measures against bribery, money-laundering and terrorist-financing. Internal Audit is an independent unit that reports directly to the Audit Committee. The Internal Audit team comprises qualified staff and is responsible for assessing the adequacy and effectiveness of the Bank's system of internal controls, risk management and governance processes. The operations of Internal Audit are assessed by an external assessor every five years. Based on the results of the latest external assessment conducted in 2015, Internal Audit generally conforms to the International Professional Practices Framework (IPPF) of Internal Auditing, and complies with UOB Group Audit's methodologies.

Directors' Reporting

The Board is responsible for the Bank's and its subsidiaries' consolidated financial statements and for the financial information presented in this Annual Report. The financial statements have been prepared in accordance with Thai Financial Reporting Standards enunciated under the Accounting Professions Act B.E. 2547 (A.D. 2004), and in reliance on governing policies, careful judgement and best estimates. Important information is adequately disclosed in the notes to the financial statements. The independent certified public accountants, having reviewed the Bank's and its subsidiaries' consolidated financial statements and its notes, have issued an unqualified audit opinion of the financial statements reflect the true and transparent financial status and performance for the information of shareholders.

The Board has prescribed and maintained oversight of an effective system of internal controls, compliance and internal audit to ensure that accounting records are accurate, complete and adequate to protect the Bank's assets and its depositors' interests, and uncover weaknesses to prevent operational risk or materially irregular operations.

Board of Directors

The Board consists of nine qualified directors, four of whom are independent directors and five of whom are executive directors. In compliance with the Public Limited Companies Act B.E. 2535 (A.D. 1992), six directors representing more than half of the total number of directors reside in the Kingdom. The Board meets at least once every three months and the quorum for each Board meeting is constituted by not less than half of the total number of directors being present at the meeting.

The Board's main roles, duties and responsibilities are in compliance with the law and regulatory requirements, the Bank's Memorandum and Articles of Association, and the resolutions of the shareholders. The Board's roles and responsibilities include providing strategic directions and approving key policies of the Bank, as well as putting in place an effective Management team and monitoring their performance. The Board may also appoint one or several directors or any other person to perform any function or act on its behalf.

Corporate Governance

The Board members are: Wee Cho Yaw Wee Ee Cheong Suebtrakul Soonthornthum Chanitr Charnchainarong Chinnawat Bulsuk Tithiphan Chuerboonchai Lee Chin Yong Tan Choon Hin Sanchai Apisaksirikul

Chairman Deputy Chairman Independent Director Independent Director Independent Director Independent Director Director Director Director

Executive Committee

The Executive Committee ("EXCO") is established by the Board. Its main responsibilities include:

- a) reviewing and approving business policies and strategies, as well as other policy matters in line with local practices, regulations and legislations;
- b) monitoring the progress of the Bank's business plan;
- c) endorsing risk treatment actions in response to material changes, events and breaches of Risk Appetite;
- d) reviewing and approving lending programmes, and risk management policies, and guidelines pertaining to credit risk, market risk, balance sheet risk, operational risk, compliance risk and any other risk that may have an impact on the business and reputation of the Bank, as delegated by the Board:
- e) overseeing the proper operation of the Bank's internal credit rating system;
- f) approving credit discretionary limits for approving credit applications and debt restructuring cases to designated individuals and/or committees;
- g) approving credit applications and debt restructuring cases that exceed the credit discretionary limits delegated to designated individuals and/or committees;
- h) empowering the Bank's President and Chief Executive Officer to set up any necessary committee (other than the committees which are required by the regulatory authorities and set up by the Board), and determining the composition and scope of responsibilities of such committee;
- i) acting on urgent and important business matters requiring immediate decision which would normally require the attention and decision of the Board; and
- j) approving other businesses which may be assigned from time to time by the Board.

The EXCO members are: Tan Choon Hin Wee Ee Cheong Lee Chin Yong Sanchai Apisaksirikul

Chairman Vice Chairman I Vice Chairman II Member

Audit Committee

The Audit Committee ("AC") consists of four independent directors. Its main responsibilities are to provide oversight of the:

- a) appropriateness and efficiency of the internal control systems;
- b) guality of the financial reports:
- c) internal audit function;
- d) selection and nomination of the external auditors, including determining the external auditors' remuneration; and
- e) disclosure of related-party transactions or transactions where conflict of interests may occur.

The AC members are: Cł

Chanitr Charnchainarong	Chairman
Suebtrakul Soonthornthum	Member
Chinnawat Bulsuk	Member
Tithiphan Chuerboonchai	Member

Nomination and Compensation Committee

The Nomination and Compensation Committee ("NCC") consists of four directors, two of whom are independent directors (including the NCC Chairman). The NCC is responsible for the nomination of, and the remuneration for, the Board members and Senior Management. The NCC's duties include:

- a) determining the policy and criteria for the selection of candidates, reviewing the suitability of candidates for appointment to the Board, as Chief Executive Officer and to Senior Management positions of executive director level and above, and deciding on any employee promotion to the corporate title of executive director and above; and
- b) setting the approach to remuneration, recommending the remuneration for the Board members and reviewing the remuneration for the Senior Management team.

The NCC members are: Suebtrakul Soonthornthum1 Chinnawat Bulsuk Wee Ee Cheong Lee Chin Yong

Chairman Member Member Member

^{124 |} UOB (THAI) ANNUAL REPORT 2017

Corporate Governance

Risk and Capital Committee

The Risk and Capital Committee ("RCC") is established by the Board and comprises two directors and ten function heads. The RCC reviews the Bank's overall risk appetite, Internal Capital Adequacy Assessment Process (ICAAP) and capital. Other key functions performed by the RCC include:

- a) concurring on the UOB (Thai) Group's risk appetite framework as well as risk appetite statements for approval by the Board of Directors or designated committees of the Board;
- reviewing the key risk areas and recommending the relevant risk mitigation actions to ensure that the Bank's overall risk exposures are aligned with the risk appetite and also highlight the breaches of Risk Appetite to Executive Committee or Boards of Directors;
- c) approving Risk Appetite Statement for business units;
- d) concurring on or approving ICAAP related matters e.g. Framework, Capital Plan, Stress Test Scenario, Parameters and Results;
- e) concurring on or approving the policies for proposing to the Board of Directors or designated committees of the Board on matters regarding risk management, which include various types of risks mainly; credit risk, market risk, liquidity risk, operational risk, and any other types of risks that may effect the reputation of the business;
- f) reviewing the Bank's internal rating system, risk estimates of Internal Ratings-Based (IRB) parameters and stress test methodology to ensure that all important aspects are appropriately approved taking into account the business and capital implication;
- g) concurring on or approving IRB credit rating models / Liquidity Risk & IRRBB models for proposing to the Executive Committee where applicable;
- h) concurring on or approving the lending programs for proposing to the Executive Committee where applicable;
- establishing a strategy to be in line with the Bank's risk management policy that can be measured, followed-up and monitored accordingly;
- reviewing the adequacy and efficiency of risk management policies and guidelines and the actions taken pursuant to such policies/ guidelines;
- k) discussing risk and capital issues on an integrated basis, from an overall capital adequacy perspective;
- l) acknowledging Pillar 3 Disclosure of the Bank;

- m) overseeing UOB (Thai) Group consolidated companies to ensure they are in compliance with the relevant group risk management policies and regulatory requirements;
- n) resolving outstanding disagreement on exiting customer relationship and denial of accounts opening to new and existing customers proposed by Anti-Money Laundering Committee (AMLC); and
- o) considering operational risk issues proposed by Operational Risk Management Committee (ORMC).

The RCC reports to the Audit Committee and the Board of Directors for the key risks and \prime or key risk events on a regular basis.

The RCC members are:	
President and CEO	Chairman
Head of Finance and Corporate Services	Alternate Chairman
Head of Credit and Risk Management	Member
Head of Risk Management	Member
Head of Technology and Operations	Member
Head of Corporate Banking	Member
Head of Commercial Banking	Member
Head of Personal Financial Services	Member
Head of Business Banking	Member
Head of Global Markets	Member
Head of Compliance	Member
Head of Legal & Secretariat	Member

In 2017, the Board held four meetings and the AC held four meetings. The 2017 attendance record of directors on the Board and the AC is as follows:

		No. of Meetings
Board of Directors	No. of Meetings	Participated via
	Attended	Videoconference
Wee Cho Yaw	0/4	1/4
Wee Ee Cheong	2/4	1/4
Chinnawat Bulsuk	4/4	-
Suebtrakul Soonthornthur	m 4/4	-
Chanitr Charnchainarong	2/4	1/4
Lee Chin Yong	2/4	2/4
Sanchai Apisaksirikul	4/4	-
Tan Choon Hin	4/4	-
Tithiphan Chuerboonchai	3/4	-
Audit Committee	<u>No. of N</u>	leetings Attended
Chanitr Charnchainarong		4/4
Chinnawat Bulsuk		4/4
Suebtrakul Soonthornthur	n	4/4
Tithiphan Chuerboonchai		4/4

A PART AND A

31 December 2017

Head Office

Sathon

(Mon - Fri from 8.30am - 3.30pm) 191 South Sathon Rd., Sathon, Bangkok 10120 Tel : 0 2343 3000 Ext. 2682, 2684, 2686 0 2343 2047, 0 2343 2561, 0 2343 2565, 0 2343 2602, 0 2343 2610, 0 2343 2612, 0 2343 2685-9, 0 2343 2693, 0 2343 2695 Fax : 0 2287 2972

Bangkok Metropolitan, Nonthaburi and Pathum Thani

Anusavaree Chaisamoraphoom

(Mon - Fri from 8.30am - 3.30pm) 911/1-3 Phaholyothin Rd., Samsen Nai, Phaya Thai, Bangkok 10400 Tel : 0 2271 0089, 0 2271 2662, 0 2271 3447 Fax : 0 2271 0088

Asok Montri

(Mon - Fri from 8.30am - 3.30pm) Ratchapak Building, 1st Fl., 163 Sukhumvit 21 Rd., Wattana, Bangkok 10110 Tel : 0 2258 3259, 0 2258 3261, 0 2258 3265, 0 2258 3268, 0 2258 3881 Fax : 0 2258 9552

Bang Bon

(Mon - Fri from 8.30am - 3.30pm) 289, 291, 293, 295 Eakachai Rd., Bang Bon, Bangkok 10150 Tel : 0 2898 0423-5, 0 2415 6984 Fax : 0 2898 0426

Bangbuathong

(Mon - Fri from 8.30am - 3.30pm) 28/33-35 Moo 4, Bangkruay-Sainoi Rd., Sahno-loi, Bangbuathong, Nonthaburi 11110 Tel : 0 2920 2451-5 Fax : 0 2920 2450

Bangmod

(Mon - Fri from 8.30am - 3.30pm) 630 Moo 9, Rama II Rd., Chomthong, Bangkok 10150 Tel : 0 2867 0203-5, 0 2867 0913 Fax : 0 2867 0914

Bangna KM.2

(Mon - Fri from 8.30am - 3.30pm) 21/235-236 Moo 12, Bangna-Trad Rd., Bangna, Bangkok 10260 Tel : 0 2393 9825, 0 2396 1931, 0 2399 0178-81 Fax : 0 2393 6147

Bangplee

(Daily from 10.00am - 7.00pm) BIG C Center Bangplee, 2nd Fl., 89 Moo 9, Taeparak KM. 13 Rd., Bangplee, Samut Prakan 10540 Tel : 0 2752 4505-7, 0 2752 4509 Fax : 0 2752 4504

Bang Poo Industrial Estate Market

(Mon - Fri from 8.30am - 3.30pm) 798-799 Tessaban Preakasa 14 Rd., Preakasa, Mueang, Samut Prakan 10280 Tel : 0 2324 3504-7 Fax : 0 2324 3508

Bangrak

(Mon - Fri from 8.30am - 3.30pm) Gems Tower Building, 1249/19, 1249/50, 1249/59 Charoen Krung Rd., Suriyawong, Bangrak, Bangkok 10500 Tel : 0 2234 5265-6, 0 2237 5050-1, 0 2237 8577-8, 0 2266 9896-7 Fax : 0 2266 9667

Big C Omyai

(Daily from 10.30am - 7.30pm) Big C Super Center Omyai, 17/17 Moo 8, Omyai, Sampran, Nakhon Pathom 73160 Tel : 0 2431 1534-7 Fax : 0 2431 1542

Bobae

(Daily from 8.30am - 5.30pm) 1086/18, 1st Fl. and 4th Fl., 1086/19, 4th Fl., Krungkasem Rd., Klong Mahanak, Pomprabsattruphai, Bangkok 10100 Tel : 0 2282 3665, 0 2282 3694-5, 0 2282 3796, 0 2282 4374, 0 2282 4557 Fax : 0 2282 1914

BTS On Nut

(Daily from 10.00am - 7.00pm) BTS On Nut, Sukhumvit Rd., Khlong Toei, Bangkok 10110 Tel : 0 2741 4206-7, 0 2741 4210 Fax : 0 2742 5816

Buntudthong

(Mon - Fri from 8.30am - 3.30pm) 56/20, 56/59-62 Rama I Rd., Rong Mueang, Pathum Wan, Bangkok 10330 Tel : 0 2214 1733, 0 2214 2067, 0 2214 2252, 0 2214 1292 Fax : 0 2215 4836

Central Bangna

(Wealth Banking Centre) (Daily from 10.30am - 7.30pm) Central Plaza Bangna, 4th Fl., Unit 415, 587 Bangna-Trad Rd., Bangna, Bangkok 10260 Tel: 0 2361 7851-3 Fax: 0 2361 7854

Central Grand Rama 9

(Daily from 10.30am - 7.30pm) Central Plaza Grand Rama 9 Department Store, 5th Fl., Unit 508-2, 9/8, 9/9 Rama 9 Rd., Huai Kwang, Bangkok 10310 Tel : 0 2160 3851-4 Fax : 0 2160 3855

Central Pinklao

(Wealth Banking Centre) (Daily from 10.30am - 7.30pm) 4th Fl., Unit 407, 7/222 Central Plaza Pinklao, Boromratchachonnanee Rd., Arun Amarin, Bangkoknoi, Bangkok 10700 Tel : 0 2884 8030-2 Fax : 0 2884 8033

Central Plaza Ramindra

(Daily from 10.30am - 19.30pm) Central Plaza Ramindra, 3rd Fl., Unit 314, 109/10, Ramindra Rd., Anusavaree, Bangkhen, Bangkok 10220 Tel : 0 2522 6646-8, 0 2522 6650 Fax : 0 2522 6649

Central Plaza WestGate

(Daily from 10.30am - 7.30pm) Central Plaza WestGate, 3rd Fl., 199, 199/1-2 Moo 6, Saothonghin, Bangyai, Nonthaburi 11140 Tel : 0 2009 1140, 0 21940 2880-2 Fax : 0 2009 1141

31 December 2017

Central Rama 2

(Daily from 10.30am - 7.30pm) Central Plaza Rama 2 Department Store, G Fl., Unit G28, 160 Rama 2 Rd., Bang Khun Thian, Bangkok 10150 Tel : 0 2415 1648-50, 0 2415 1867 Fax : 0 2415 1868

Central Rama 3

(Wealth Banking Centre)

(Daily from 11.00am - 8.00pm) Central Plaza Rama 3 Department Store, 4th Fl., Unit 434, 79 Sathupradit Rd., Chong Nonsri, Yannawa, Bangkok 10120 Tel : 0 2164 0085-6, 0 2673 7027-8 Fax : 0 2164 0087

Central Rattanathibet

(Daily from 10.30am - 7.30pm) Central Plaza Rattanathibet, 2nd Fl., Zone E-Centre Department Store, 562, 566 Moo 8, Rattanathibet Rd., Mueang, Nonthaburi 11000 Tel : 0 2527 8619-20, 0 2527 8631, 0 2527 8633 Fax : 0 2527 8636

Chaengwatana

(Mon - Fri from 8.30am - 3.30pm) Na Nakorn Building, 99/349 Moo 2, Chaengwatana Rd., Thung Song Hong, Don Mueang, Bangkok 10210 Tel : 0 2576 1531-2, 0 2576 1544-5, 0 2576 1057-60 Fax : 0 2576 1533

Charoen Krung Yaek Sua Pa

(Mon - Fri from 8.30am - 3.30pm) 416-8 Charoen Krung Rd., Sampanthawong, Bangkok 10100 Tel : 0 2623 1644-7 Fax : 0 2623 1090

City Complex

(Mon - Fri from 8.30am - 5.00pm) City Complex Building, 831 Petchburi Rd., Ratchathewi, Bangkok 10400 Tel : 0 2255 0746, 0 2255 0749, 0 2653 8522, 0 2613 5199, 0 2252 1211 Fax : 0 2255 0748

Fashion Island (Wealth Banking Centre)

(Daily from 10.30am - 7.30pm) Fashion Island Department Store, 587, 589 Ramintra Rd., Kan Na Yao, Bangkok 10230 Tel : 0 2947 5307-9, 0 2947 5311 Fax : 0 2947 5310

Gateway Ekamai

(Daily from 10.30am - 7.30pm) Gateway Ekamai Department Store, 3rd Fl., Unit 3129, 982/22, Sukhumvit Rd., Phra Khanong, Khlong Toei, Bangkok 10110 Tel : 0 2108 2856-9 Fax : 0 2108 2849

Huamark

(Mon - Fri from 8.30am - 3.30pm) 5, 7, 9 Soi Ramkhamhaeng 19/1, Ramkhamhaeng Rd., Bangkapi, Bangkok 10240 Tel : 0 2318 8561-4, 0 2319 3062, 0 2718 4624 Fax : 0 2318 0139

Khlong Toey

(Mon - Fri from 8.30am - 3.30pm) Rama IV Department Store, 1472, 1474 Rama IV Rd., Khlong Toey Bangkok 10110 Tel : 0 2249 0886-90 Fax : 0 2249 4075

Ladphrao

(Mon - Fri from 8.30am - 3.30pm) 50/212-213 Ladphrao Rd., Wang Thong Lang, Bangkok 10310 Tel : 0 2514 2709, 0 2514 2964, 0 2530 1120, 0 2539 5800, 0 2933 7416-7 Fax : 0 2539 2003

Manorom

(Mon - Fri from 8.30am - 3.30pm) Manorom Building, 3354/1 Rama 4 Rd., Khlongton, Khlong Toei, Bangkok 10110 Tel : 0 2249 7480-2 Fax : 0 2249 7479

Market Village Suvarnabhumi

(Daily from 10.30am - 7.30pm) 99/29 Moo 1 Market Village Suvarnabhumi, Room S302, 3rd Fl., Bangna-Trad Rd., Rachatawa, Bangplee, Samutprakan 10540 Tel : 0 2030 5841, 0 2316 5326-7 Fax : 0 2030 5842

Megabangna

(Daily from 10.30am - 7.30pm) 39 Moo 6, Bangna-Trad Rd., KM. 8, Bangkaew, Bangplee, Samut Prakan 10540 Tel : 0 2186 8702-5 Fax : 0 2186 8706

Mercury Ville Chidlom

(Daily from 9.00am - 6.00pm) Mercury Tower, 3rd Fl., Unit 302, 540 Ploenchit Road, Lumpini, Pathum Wan, Bangkok 10330 Tel : 0 2030 5758, 0 2252 6292-3 Fax : 0 2252 7871

Minburi

(Mon - Fri from 8.30am - 3.30pm) Navamin Plaza, G Fl., 599/1 Moo 13, Sihaburanukit Rd., Minburi, Bangkok 10510 Tel : 0 2518 0815-17 Fax : 0 2518 0799

Mueang Thong Thani

(Mon - Fri from 8.30am - 3.30pm) 339 Mueangthongthani, Bondstreet Rd., Pakkred, Nonthaburi 11120 Tel : 0 2503 4940-3 Fax : 0 2503 4914

Nong Khaem

(Mon - Fri from 8.30am - 3.30pm) 77/207 Moo 2, Phetkasem Rd., Nong Khang Phlu, Nong Khaem, Bangkok 10160 Tel : 0 2420 7941-4 Fax : 0 2420 7940

Nonthaburi

(Mon - Fri from 8.30am - 3.30pm) 32/16-19 Bangkok-Nonthaburi Rd., Talad Kwan, Mueang, Nonthaburi 11000 Tel : 0 2525 1770-2, 0 2968 4592-4 Fax : 0 2526 2993

31 December 2017

On Nut

(Mon - Fri from 8.30am - 3.30pm) 1468, 1470 On Nut Rd., Suan Luang, Bangkok 10250 Tel : 0 2332 3134-7 Fax : 0 2331 8519

Paradise Park

(Daily from 10.30am - 7.30pm) Paradise Park, 2nd Fl., Unit 2C004, 61 Srinakarin Rd., Nongbon, Prawet, Bangkok 10250 Tel : 0 2746 0816-8 Fax : 0 2746 0819

Pattanakarn

(Mon - Fri from 8.30am - 3.30pm) 309/1-4 Patanakarn Rd., Prawet, Bangkok 10250 Tel : 0 2322 0439, 0 2322 0441-3 Fax : 0 2322 0438

Phaholyothin KM.26

(Mon - Fri from 8.30am - 3.30pm) 1/737 Moo 17, Soi Amporn, Phaholyothin KM. 26, Khukhot, Lam Luk Ka, Pathum Thani 12150 Tel : 0 2532 3644-50 Fax : 0 2532 3641

Phaholyothin Soi 19

(Mon - Fri from 8.30am - 3.30pm) Rasa Tower Building, 555 Phaholyothin Rd., Chatuchak, Bangkok 10900 Tel : 0 2937 0300-4, 0 2513 3165 Fax : 0 2937 0305

Phahurad

(Privilege Banking Centre) (Mon - Fri from 8.30am - 5.00pm, Sat from 10.00am - 5.00pm) The Old Siam Plaza, 2/30-33, 4/11-14 Burapa Rd., Phra Nakhon, Bangkok 10200 Tel : 0 2222 0176-9, 0 2222 4113-4, 0 2223 1854-5, 0 2623 8477 Fax : 0 2223 0708

Phra Pinklao

(Mon - Fri from 8.30am - 3.30pm) 30 Charan Sanit Wong Rd., Bang Yi Khan, Bangphlat, Bangkok 10700 Tel : 0 2424 2283, 0 2434 7110-3, 0 2434 7115, Fax : 0 2434 7114

Rajchaprarop

(Mon - Fri from 8.30am - 5.00pm) 120/3-6 Rajchaprarop Rd., Ratchathewi, Bangkok 10400 Tel : 0 2656 3068, 0 2656 3071-2 Fax : 0 2251 0404

Ratchawong

(Mon - Fri from 8.30am - 3.30pm) 219/2 Ratchawong Rd., Samphanthawong, Bangkok 10100 Tel : 0 2221 7515, 0 2622 7388-90 Fax : 0 2622 7392

Rangsit

(Wealth Banking Centre) (Daily from 10.30am - 7.30pm) Future Park Rangsit Building, 94 Moo 2, Phaholyothin Rd., Prachatipat, Thanyaburi, Pathum Thani 12110 Tel : 0 2958 0562-7 Fax : 0 2958 0568

Ratchada-Huay Khwang

(Mon - Fri from 8.30am - 3.30pm) 167/8 Ratchadaphisek Rd., Din Daeng, Bangkok 10320 Tel : 0 2276 9408-12, 0 2276 9414 Fax : 0 2276 9413

Ratchada-Sathupradit

(Mon - Fri from 8.30am - 3.30pm) 127/1 Nonsee Rd., Yannawa, Bangkok 10120 Tel : 0 2295 3706-7, 0 2681 1111-5, 0 2681 1738, Fax : 0 2681 1110

Ratchada-Thaphra

(Mon - Fri from 8.30am - 3.30pm) Decha Building, 299 Ratchadaphisek 6 Rd., Thonburi, Bangkok 10600 Tel : 0 2476 9945-9 Fax : 0 2476 9944

Samrong

(Mon - Fri from 8.30am - 3.30pm) 999/99 Moo 1, Sukhumvit Rd., Samrong Nua, Mueang, Samut Prakan 10270 Tel : 0 2384 4510, 0 2384 7656, 0 2394 0422, 0 2394 0428 Fax : 0 2384 4352

Sam Yaek

(Mon - Fri from 8.30am - 3.30pm) 601 Charoen Krung Rd., Talad Noi, Samphanthawong, Bangkok 10100 Tel : 0 2222 5111-6 Fax : 0 2222 1354

Sathon 2

(Mon - Fri from 8.30am - 3.30pm) Bangkok City Tower Building, 179/3 South Sathon Rd., Tung Mahamek, Sathon, Bangkok 10120 Tel : 0 2679 5700-2, 0 2679 5704 Fax : 0 2679 5703

Seacon Bangkae

(Daily from 10.30am - 7.30pm) Seacon Bangkhae Department Store, 607 Phetkasem Rd., Bangwa, Phasi Charoen, Bangkok 10160 Tel : 0 2454 8792-5 Fax : 0 2454 8696

Seacon Square

(Daily from 10.30am - 7.30pm) Seacon Square Department Store, 3rd Fl., Unit 3057F, 55 Srinakharin Rd., Nongbon, Prawet, Bangkok 10250 Tel : 0 2138 5744-5, 0 2721 9103-4 Fax : 0 2138 5746

Senanikom

(Mon - Fri from 8.30am - 3.30pm) 126/19 Phaholyothin 32 Rd. (Soi Senanikom 1), Chatuchak, Bangkok 10900 Tel : 0 2561 1054, 0 2561 3100-1, 0 2579 6248, 0 2941 7775 Fax : 0 2579 9088

Si Phraya

(Mon - Fri from 8.30am - 3.30pm) 295 Si Phraya Rd., Bangrak, Bangkok 10500 Tel : 0 2235 2884-7, 0 2236 6805, 0 2631 5440-1 Fax : 0 2235 2882

Si Yaek Sriwara

(Mon - Fri from 8.30am - 3.30pm) 573/139 Soi Ramkhamhaeng 39, Prachauthit Rd., Wangthonglang, Bangkok 10310 Tel : 0 2934 7941-4 Fax : 0 2934 7945

31 December 2017

Siam Square

(Daily from 10.00am - 7.00pm) 410-410/1 Siam Square Soi 6, Rama I Rd., Pathum Wan, Bangkok 10500 Tel : 0 2251 2145, 0 2251 2278-9 0 2251 3343, Fax : 0 2251 2280

Silom 2

(Mon - Fri from 8.30am - 5.00pm) 14 Silom Rd., Bangrak, Bangkok 10500 Tel : 0 2632 8801-3, 0 2632 8805 Fax : 0 2632 8804

Silom Complex

(Daily from 10.30am - 7.30pm) Silom Complex Building, 4th Fl., 191 Silom Rd., Silom, Bangrak, Bangkok 10500 Tel : 0 2231 3100-1, 0 2231 3139-40 Fax : 0 2231 3137

Sindhorn Tower

(Mon - Fri from 9.00am - 6.00pm) Sindhorn Tower Building, G Fl., Unit 13, 130-132 Witthayu Rd., Pathun Wan, Bangkok 10330 Tel : 0 2041 1261, 0 2263 3530-2 Fax : 0 2041 2157

Soi Yoo Dee

(Mon - Fri from 8.30am - 3.30pm) 597/113-114 Trok Watchannai, Chan Rd., Bangkhlo, Bang Kho Laem, Bangkok 10120 Tel : 0 2291 4904-5, 0 2291 4907 0 2292 1627-8, Fax : 0 2291 4906

Songwad

(Mon - Fri from 8.30am - 3.30pm) 1252-1254 Songwad Rd., Jakrawat, Samphanthawong, Bangkok 10100 Tel : 0 2225 3596-7, 0 2225 6254-5, 0 2226 3606-7 Fax : 0 2225 6256

Srinakarin

(Mon - Fri from 8.30am - 3.30pm) 395/5 Srinakarin Rd., Mueang, Samut Prakan 10270 Tel : 0 2385 7312-5 Fax : 0 2385 7316

St. Louis 3

(Mon - Fri from 8.30am - 3.30pm) 31, Soi Chan 18/7 (St. Louis 3) Thung Wat Don, Sathon, Bangkok 10120 Tel : 0 2211 1407, 0 2212 7024 Fax : 0 2211 0815

Sukhumvit 4

(Mon - Fri from 8.30am - 3.30pm) 142 Sukhumvit Rd., Khlong Toei, Bangkok 10110 Tel : 0 2252 2522, 0 2253 5137, 0 2653 2178-80, 0 2653 2218 Fax : 0 2653 2181

Sukhumvit 25

(Mon - Fri from 8.30am - 3.30pm) Ban Chang Glas House Building, 1 Soi Sukhumvit 25, Khlong Toei Nua, Khlong Toei, Bangkok 10110 Tel : 0 2258 0270-1, 0 2258 9330-2, 0 2260 6117-9, 0 2661 7741, 0 2661 7761 Fax : 0 2258 4582

Sukhumvit 26

(Mon - Fri from 8.30am - 3.30pm) 720/1 Sukhumvit, Klongtan, Klongtoey, Bangkok 10110 Tel : 0 2010 4511, 0 2258 4052-4 Fax : 0 2010 4513

Sukhumvit 101 (Piyarom Park)

(Daily from 10.00am - 7.00pm) 3079/25 Soi Piyabuttra, Sukhumvit Rd., Bang Chak, Phra Khanong, Bangkok 10260 Tel: 0 2730 5105 Fax: 0 2730 5106

Suksawat

(Mon - Fri from 8.30am - 3.30pm) 393, 395, 397 Suksawat Rd., Bangpakok, Rat Burana, Bangkok 10140 Tel : 0 2477 2409-11 Fax : 0 2468 6028

Surawong

(Mon - Fri from 8.30am - 3.30pm) 134 Surawong Rd., Bangrak, Bangkok 10500 Tel : 0 2233 9730-3 Fax : 0 2235 5208

Talad Si Mummuang

(Mon - Fri from 8.30am - 3.30pm) 355/33-35 Moo 8, Phaholyothin Rd., Khukhot, Lam Luk Ka, Pathum Thani 12130 Tel : 0 2536 7850, 0 2536 7854-6 Fax : 0 2536 7853

Talad Thai

(Daily from 9.30am - 6.30pm) 32/1044 Moo 9, Khlongnueng, Khlongluang, Pathum Thani 12120 Tel : 0 2908 4784-7 Fax : 0 2908 4847

Thaiwa Tower

(Mon - Fri from 8.30am - 3.30pm) Thai Wah Tower 1 Building, 21/63-66 South Sathon Rd., Sathon, Bangkok 10120 Tel: 0 2285 0092-4 Fax: 0 2285 0095

Thanon Asoke-Dindaeng

(Mon - Fri from 8.30am - 3.30pm) 729 Asoke-Dindaeng Rd., Din Daeng, Bangkok 10320 Tel : 0 2248 6935-7 Fax : 0 2248 6933

Thanon Krungthonburi

(Mon - Fri from 8.30am - 3.30pm) Sinn Sathon Tower, 77/2 Krungthonburi Rd., Khlongsan, Bangkok 10600 Tel : 0 2440 0345-9 Fax : 0 2440 0350

Thanon Phaholyothin 8

(Mon - Fri from 8.30am - 3.30pm) Intouch Tower, G Fl., 414 Phaholyothin Rd., Samsen Nai, Phaya Thai, Bangkok 10400 Tel : 0 2357 1690, 0 2616 9760-2 Fax : 0 2357 1490

Thanon Phayathai

(Mon - Fri from 8.30am - 3.30pm) Golden Town Building, 1st Fl., Unit 1/4-1/6, 71 Phaya Thai Rd., Ratchathewi, Bangkok 10400 Tel : 0 2653 4530-2 Fax : 0 2653 4658

31 December 2017

Thanon Phraram 6

(Mon - Fri from 8.30am - 3.30pm) Tipco Tower Building, G Fl., 118/1 Rama VI Rd., Samsen Nai, Phaya Thai, Bangkok 10400 Tel : 0 2357 3332, 0 2357 3460-3 Fax : 0 2357 3464

Thanon Phraram 9

(Mon - Fri from 8.30am - 3.30pm) Worrasombat Building, G Fl., 100/1 Rama IX Rd., Huai Khwang, Bangkok 10310 Tel : 0 2645 0683-5 Fax : 0 2645 0440

Thanon Pracha-U-Thit

(Mon - Fri from 8.30am - 3.30pm) 147/1-4 Moo 8, Pracha-U-Thit Rd., Rat Burana, Bangkok 10140 Tel : 0 2873 1439, 0 2873 1457-60 Fax : 0 2873 1440

Thanon Sri Wara

(Mon - Fri from 8.30am - 3.30pm) 314 Soi Ladphrao 94 (Panjamit), Sri Wara Rd., Wang Thonglang, Bangkok 10310 Tel : 0 2559 3600-5, 0 2935 6025-6 Fax : 0 2559 3606

Thanon Sukhaphiban 3

(Mon - Fri from 8.30am - 3.30pm) 902 Ramkamhaeng Rd., Bangkapi, Bangkok 10240 Tel : 0 2375 8725, 0 2375 8794, 0 2375 8799, 0 2377 9183, 0 2377 5285, 0 2735 4018 Fax : 0 2375 8795

Thanon Vorachak

(Mon - Fri from 8.30am - 3.30pm) 94-96 Vorachak Rd., Ban Bat, Pom Prap Sattru Phai, Bangkok 10100 Tel : 0 2225 9085-6, 0 2225 9088, 0 2621 1247 Fax : 0 2225 9087

Thanon Witthayu

(Mon - Fri from 8.30am - 5.00pm) CRC Tower Building, G Fl., 121, 87/2 Wireless Rd., Lumpini, Pathum Wan, Bangkok 10330 Tel : 0 2255 5392-4 Fax : 0 2255 5395

Thanon Yaowarat

(Mon - Fri from 8.30am - 5.00pm) Hua Seng Heng Building, 1st Fl., 422, 424 Yaowarat Rd., Samphanthawong, Bangkok 10100 Tel : 0 2226 2930-1, 0 2226 5855 Fax : 0 2226 2933

The Circle Ratchapruk

(Daily from 10.30am - 7.30pm) The Circle Ratchapruk, Room R6, 39 Ratchapruk Rd., Bangramad, Taling Chan, Bangkok 10170 Tel: 0 2863 8624-6 Fax: 0 2863 8627

The Mall Bangkae

(Daily from 10.30am - 7.30pm) The Mall Bangkhae, 3rd Fl., 275 Moo 1, Phetkasem Rd., North Bangkhae, Bangkhae, Bangkok 10160 Tel : 0 2482 9582-5 Fax : 0 2482 9586

The Mall Bangkapi

(Daily from 10.30am - 7.30pm) The Mall Bangkapi, 3rd Fl., Unit 3S-C9A, 3522 Ladphrao Rd., Khlong-jun, Bangkapi, Bangkok 10240 Tel : 0 2363 3570-3 Fax : 0 2363 3574

The Mall Ngam Wong Wan

(Daily from 10.30am - 7.30pm) The Mall Ngamwongwan, 3rd Fl., Unit 3S-C4A, C5A, 30/39-50 Moo 2, Ngam Wong Wan Rd., Bangkhen, Mueang, Nonthaburi 11000 Tel: 02 550 1134-7 Fax: 02 550 0355

The Phyll Sukhumvit 54

(Mon - Fri 10.00am - 7.00pm) The Phyll, G Fl., Unit G05, 1770 Sukhumvit Rd., Bang Chak, Phra Khanong, Bangkok 10260 Tel : 0 2331 3582-4, 0 2331 3587 Fax : 0 2331 3588

Thonglor

(Mon - Fri from 8.30am - 3.30pm) 283/15-17, 283/65, Soi Thonglor 13, Sukhumvit 55 Rd., Wattana, Bangkok 10250 Tel : 0 2712 7150-5 Fax : 0 2712 7156

United Center

(Mon - Fri from 10.30am - 6.30pm) United Center Building, 2nd Fl., Unit 209A, 323 Silom Rd., Silom, Bangrak, Bangkok 10500 Tel : 0 2237 4890-93 Fax : 0 2237 4894

UOB Wealth Banking Centre-Siam Paragon

(Daily from 10.30am - 7.30pm) Siam Paragon Shopping Center, 3rd Fl., Unit 3-01A, 991 Rama 1 Rd., Pathum Wan, Pathum Wan, Bangkok 10330 Tel : 0 2129 4841-3, 0 2610 9602-3 Fax : 0 2610 9604

UOB Home Loan - Pearl Bangkok

(Mon - Fri from 9.00am - 6.00pm) Pearl Bangkok Building, 3rd Fl., 1177, Phaholyothin Rd., Samsennai, Phayathai, Bangkok 10400 Tel : 0 2093 3570, 0 2093 3571 Fax : 0 2042 4575

Wiphawadi-Rangsit 9

(Mon - Fri from 8.30am - 3.30pm) T.S.T. Tower Building, 21 Vibhawadi-Rangsit Rd., Chatuchak, Bangkok 10900 Tel : 0 2273 8120-1, 0 2273 8939-40 Fax : 0 2273 8122

Wongwian Odean

(Mon - Fri from 8.30am - 3.30pm) 772, 774 Charoen Krung Rd., Samphanthawong, Samphanthawong, Bangkok 10100 Tel : 0 2234 3399, 0 2238 2540-1 Fax : 0 2238 2543

Yaowarat Mahajak

(Mon - Fri from 8.30am - 5.00pm) 236, 238, 240 Yaowarat Rd., Chakkrawat, Samphanthawong, Bangkok 10110 Tel : 0 2225 5241-44 Fax : 0 2225 5245

Central Area

Kanchanaburi

(Mon - Fri from 8.30am - 3.30pm) 160/39-40 Sangchutoe Rd., Ban Nuea, Mueang, Kanchanaburi 71000 Tel : 0 3452 1621-3 Fax : 0 3452 1624

31 December 2017

Nakhon Pathom

(Mon - Fri from 8.30am - 3.30pm) 63-65 Rajvithi Rd., Phrapathomjedi, Mueang, Nakhon Pathom 73000 Tel : 0 3425 1184-5 Fax : 0 3425 1186

Phra Nakhon Si Ayutthaya

(Mon - Fri from 8.30am - 3.30pm) 255 Moo 5, Rojana Rd., Phra Nakhon Si Ayutthaya, Phra Nakhon Si Ayutthaya 13000 Tel : 0 3522 9049, 0 3524 6030, 0 3524 6116, Fax : 0 3524 1546

Ratchaburi

(Mon - Fri from 8.30am - 3.30pm) 11 Kathatorn Rd., Na Mueang, Mueang Ratchaburi, Ratchaburi 70000 Tel : 0 3231 0321-3 Fax : 0 3231 0324

Samut Sakhon

(Mon - Fri from 8.30am - 3.30pm) 927/403 Sethakit 1 Rd., Mahachai, Mueang, Samut Sakhon 74000 Tel : 0 3481 0514-5, 0 3442 7510, 0 3442 7582 Fax : 0 3481 0513

Samut Songkhram

(Mon - Fri from 8.30am - 3.30pm) 125/28 Tang Kao Mueang Rd., Mueang, Samut Songkhram 75000 Tel : 0 3471 8111, 0 3471 8222, 0 3471 8626, 0 3471 8628-9, 0 3474 0028 Fax : 0 3471 8627

Saraburi

(Mon - Fri from 8.30am - 3.30pm) 427 Phaholyothin Rd., Mueang, Saraburi 18000 Tel : 0 3621 2137-8, 0 3622 1630, 0 3622 2344, 0 3631 2055-6, Fax : 0 3622 1636

Eastern Area

Amata Nakhon

(Mon - Fri from 10.00am - 05.30pm) 700/17 Moo 1, Khlong Tamru, Mueang, Chon Buri 20000 Tel : 0 3845 7564-7 Fax : 0 3845 7568

Ban Bung

(Mon - Fri from 8.30am - 3.30pm) 403 Chon Buri-Ban Bung Rd., Ban Bung, Chon Buri 20170 Tel : 0 3844 3072, 0 3844 3628, 0 3875 0979-80, 0 3875 1118-9 Fax : 0 3844 3039

Ban Chang

(Mon - Fri from 8.30am - 5.00pm) 51/11-12 Moo 5, Sukhumvit Rd., Ban Chang, Rayong 21130 Tel : 0 3860 3120-5 Fax : 0 3860 3119

Bang Lamung

(Mon - Fri from 10.00am - 5.30pm) 90/27 Moo 5, Pattaya-Naglue Rd., Naglue, Bang Lamung, Chon Buri 20150 Tel : 0 3842 0273, 0 3842 7748-9, 0 3842 8418, 0 3842 9333, 0 3872 6817 Fax : 0 3842 3332

Central Chonburi

(Daily from 11.00am - 8.00pm) Central Plaza Chonburi, 2nd Fl., 55/88-9, 55/91 Sukhumvit Rd., Samet, Mueang, Chon Buri 20000 Tel : 0 3805 3920-3 Fax : 0 3805 3924

Chachoengsao

(Mon - Fri from 8.30am - 3.30pm) 94/3 Chumphon Rd., Mueang, Chachoengsao 24000 Tel : 0 3851 1621-2, 0 3851 4627-8, 0 3853 5083, 0 3881 8149 Fax : 0 3851 1623

Chanthaburi

(Mon - Fri from 8.30am - 3.30pm) 82/9 Thachalab Rd., Wat Mai, Mueang, Chanthaburi 22000 Tel : 0 3931 2822, 0 3934 6434-5, 0 3934 6616 Fax : 0 3932 1201

Chon Buri

(Privilege Banking Centre) (Mon - Fri from 8.30am - 3.30pm) 804 Kor Chetchamnong Rd., Bangplasoi, Mueang, Chon Buri 20000 Tel : 0 3827 3601-6 Fax : 0 3827 3607

Chon Buri 2

(Mon - Fri from 8.30am - 3.30pm) 116/110 Moo 3, Sukhumvit Rd., Ban Suan, Mueang, Chon Buri 20000 Tel : 0 3879 7457-9, 0 3879 7462 Fax : 0 3879 7461

Eastern Seaboard

(Mon - Fri from 8.30am - 3.30pm) Thanon Hemaraj Avenue, 24/1 Moo 4, Pluak Daeng, Rayong 21140 Tel : 0 3895 5284-8, 0 3895 5290 (0 3889 1489 ATM) Fax : 0 3895 5289

Map Ta Phut

(Mon - Fri from 8.30am - 5.00pm) 267/11-13 Sukhumvit Rd., Map Ta Phut, Mueang, Rayong 21150 Tel : 0 3860 7945, 0 3860 7947, 0 3860 7949, 0 3860 7957 Fax : 0 3860 8718

Passione Shopping Destination

(Daily from 10.30am - 7.30pm) Passione Shopping Destination, 2nd Fl., 554/4 Sukhumvit Rd., Noen Phra, Mueang, Rayong 21150 Tel: 0 3802 3400-3 Fax: 0 3802 3404

Pattaya

(Mon - Fri from 10.00am - 5.30pm) 325/115-116 Moo 10, Pattaya Sai 2 Rd., Nong Prue, Bang Lamung, Chon Buri 20260 Tel : 0 3841 0027, 0 3842 9464, 0 3871 0414 Fax : 0 3842 9400

Rayong

(Mon - Fri from 8.30am - 3.30pm) 144/39-41 Sukhumvit Rd., Mueang, Rayong 21000 Tel : 0 3861 4255-6, 0 3861 4730-3 Fax : 0 3861 4734

Robinson Sriracha

(Daily from 11.00am - 8.00pm) Robinson Si Racha Department Store, G Fl., Unit 1F-B-13, 90/1 Sukhumvit Rd., Si Racha, Chon Buri 20110 Tel : 0 3832 8458-60 Fax : 0 3832 8461

31 December 2017

Sri Racha

(Mon - Fri from 8.30am - 3.30pm) 135/19 Sukhumvit Rd., Si Racha, Chon Buri 20110 Tel : 0 3832 4500-2, 0 3832 4504 Fax : 0 3832 4503

Northeastern Area

Ban Huay Udon Thani

(Mon - Fri from 8.30am - 3.30pm) 214/27-29 Udon Dutsadi Rd., Mak Khaeng, Mueang, Udon Thani 41000 Tel : 0 4224 3639-41 Fax : 0 4224 3643

Central Plaza Udonthani

(Daily from 10.30am - 7.30pm) Central Plaza Udonthani Department Store, 277/3 Prajaksillapakom Rd., Mueang, Udon Thani 41000 Tel : 0 4292 1458-61 Fax : 0 4292 1462

Khon Kaen

(Mon - Fri from 8.30am - 3.30pm) 34, 34/1-2 Namueang Rd., Nai Mueang, Mueang, Khon Kaen 40000 Tel : 0 4323 7609, 0 4323 7620-1, 0 4333 4577 Fax : 0 4323 7435

Khon Kaen-Thanon Mittraparb

(Privilege Banking Centre) (Mon - Fri from 8.30am - 5.00pm, Sat - Sun from 9.30am - 6.30pm.) 81/1 Mitraparb Rd., Mueang, Khon Kaen 40000 Tel : 0 4324 1268, 0 4324 1686, 0 4324 2547 Fax : 0 4323 8435

Nakhon Ratchasrima

(Mon - Fri from 8.30am - 3.30pm) 2-4 Choompol Rd., Nai Mueang, Mueang, Nakhon Ratchasima 30000 Tel : 0 4426 8873-7 Fax : 0 4425 5476

Nakhon Ratchasrima 2

(Mon - Fri from 8.30am - 3.30pm) 545 Mittraparb Rd., Nai Mueang, Mueang, Nakhon Ratchasima 30000 Tel : 0 4426 3487-91 Fax : 0 4426 3493

Roiet

(Mon - Fri from 8.30am - 3.30pm) 226/2 Ronnachaichanyut Rd., Nai Mueang, Mueang, Roiet 45000 Tel : 0 4351 5850-2 Fax : 0 4351 5854

Sakhon Nakhon

(Mon - Fri from 8.30am - 3.30pm) 1551/12 Sukkasem Rd., That Choeng Chum, Mueang, Sakon Nakhon 47000 Tel : 0 4271 6230, 0 4271 6303, 0 4271 6350, 0 4271 6765, 0 4271 6895 Fax : 0 4271 6728

Surin

(Mon - Fri from 8.30am - 3.30pm) 79, 81, 83 Chitbumrung Rd., Nai Mueang, Mueang, Surin 32000 Tel : 0 4451 1848, 0 4451 8997-8, 0 4453 8384 Fax : 0 4451 1081

Ubon Ratchathani

(Mon - Fri from 8.30am - 3.30pm) 177 Ubparat Rd., Nai Mueang, Mueang, Ubon Ratchathani 34000 Tel : 0 4524 3830-1, 0 4524 4270-1, 0 4524 4717-8, 0 4526 2904, 0 4531 1825 Fax : 0 4524 3832

Udon Thani

(Mon - Fri from 8.30am - 3.30pm) 359 Phosri Rd., Mueang, Udon Thani 41000 Tel : 0 4221 3036, 0 4222 1333, 0 4222 3613, 0 4224 4733, 0 4224 9590, 0 4234 3023, 0 4234 3425 Fax : 0 4224 4062

Northern Area

Central Airport Chiang Mai

(Daily from 11.00am - 8.00pm) 2 Mahidol Rd., 252-252/1 Wualai Rd., Haiya, Mueang, Chiang Mai 50100 Tel : 0 5390 4143-6 Fax : 0 5390 4147

Chiang Mai-Huaikaew

(Privilege Banking Centre) (Mon - Fri from 8.30am - 3.30pm) 137 Huay Kaew Rd., Mueang, Chiang Mai 50200 Tel : 0 5321 1091-4 Fax : 0 5321 1095

Chiang Rai

(Mon - Fri from 8.30am - 3.30pm) 643/5 Moo 3, Uttrakit Rd., Vieng, Mueang, Chiang Rai 57000 Tel : 0 5371 1414, 0 5371 6557, 0 5371 6786 Fax : 0 5371 5429

Lampang

(Mon - Fri from 8.30am - 3.30pm) 255 Boonwat Rd., Mueang, Lampang 52000 Tel : 0 5421 8373, 0 5421 8383, 0 5421 8454, 0 5422 7383 Fax : 0 5422 7637

Nakhon Sawan

(Mon - Fri from 8.30am - 3.30pm) 532-534 Kosi Rd., Pak Nam Pho, Mueang, Nakhon Sawan 60000 Tel : 0 5621 3166, 0 5621 4109, 0 5621 4690, 0 5621 4709, 0 5631 4234-5, 0 5631 4299, Fax : 0 5621 3224

Phitsanulok

(Mon - Fri from 8.30am - 3.30pm) 112/39-41 Akartodsrod Rd., Nai Mueang, Mueang, Phitsanulok 65000 Tel : 0 5522 5153-5 Fax : 0 5522 5156

Thanon Highway-Chiang Mai

(Mon - Fri from 8.30am - 3.30pm) 1/99 Chiang Mai-Lampang Rd., Nong Pa Khrang, Mueang, Chiang Mai 50000 Tel : 0 5330 4701-4, 0 5330 4706 Fax : 0 5330 4705

Thanon Sridonchai Chiang Mai

(Mon - Fri from 8.30am - 3.30pm) 54/1 Suriwong Book Center, Sridonchai Rd., Haiya, Mueang, Chiang Mai 50100 Tel : 0 5327 0029-30, 0 5328 2903, 0 5382 1080-1 Fax : 0 5328 2015

31 December 2017

Thanon Thapae Chiang Mai

(Mon - Fri from 8.30am - 3.30pm) 2-4, Wichayanon Rd., Chang Moi, Mueang, Chiang Mai 50300 Tel: 0 5323 3860-2, 0 5387 4028 Fax: 0 5387 4029

Southern Area

Central Festival Phuket

(Daily from 10.30am - 7.30pm) Central Festival Phuket, 2nd Fl., 74-75 Moo 5, Wishit, Phuket, Phuket 83000 Tel : 0 7621 0492, 0 7621 0526, 0 7621 0534, 0 7621 0575 Fax : 0 7621 0596

Central Plaza Suratthani

(Daily from 11.00am - 8.00pm) 88 Moo 10, Wat Pradu, Mueang, Surat Thani 84000 Tel : 0 7760 2700-3 Fax : 0 7760 2704

Ha Yaek Chalong Phuket

(Mon - Fri from 8.30am - 3.30pm) 9/108 Moo 9, Chaofa (East) Rd., Chalong, Mueang, Phuket 83130 Tel : 0 7638 3801-4 Fax : 0 7638 3805

Hat Pa Tong

(Mon - Fri from 9.30am - 4.30pm) 9/33 Phangmuang Sai Kor, Patong, Krathu, Phuket 83150 Tel : 0 7634 0142-3, 0 7634 0489 Fax : 0 7634 1169

Hat Yai

(Mon - Fri from 8.30am - 3.30pm) 164 Nipat-utit 1 Rd., Hat Yai, Songkhla 90110 Tel : 0 7423 5605, 0 7424 3032, 0 7424 3810, 0 7424 5033 Fax : 0 7423 5606

Nakhon Sri Thammarat

(Mon - Fri from 8.30am - 3.30pm) 1719-1721 Rajdamnern Rd., Tha Wang, Mueang, Nakhon Sri Thammarat 80000 Tel : 0 7535 6112, 0 7535 6860-1 Fax : 0 7534 2352

Phuket

(Privilege Banking Centre)

(Mon - Fri from 8.30am - 3.30pm) 206 Phuket Rd., Talad Yai, Mueang, Phuket 83000 Tel : 0 7621 0970-1, 0 7621 1566, 0 7621 1577, 0 7621 4901-2 Fax : 0 7621 4903

Surat Thani

(Mon - Fri from 8.30am - 3.30pm) 208/2-3 Chonkasem Rd., Talad, Mueang, Surat Thani 84000 Tel : 0 7728 6292-4 Fax : 0 7728 6298

Thanon Phetchakasem Hat Yai

(Mon - Fri from 8.30am - 3.30pm) 452/8 Phetkasem Rd., Hat Yai, Songkhla 90110 Tel : 0 7422 0262-3, 0 7422 0274-5 Fax : 0 7422 0281

Trang

(Mon - Fri from 8.30am - 3.30pm) 1/5-1/6 Rama VI Rd., Thap Thiang, Mueang, Trang 92000 Tel : 0 7521 7781-4 Fax : 0 7521 7785

Yala

(Mon - Fri from 8.30am - 3.30pm) 8-12 Pipitpakdi Rd., Sateng, Mueang, Yala 95000 Tel : 0 7321 2218, 0 7321 2414, 0 7324 0872-3 Fax : 0 7321 3764

Company Information

Public company registration number: 0107555000176Nature of business: Commercial BankRegistration address: 191 South Sathon Road, Sathon, Bangkok 10120Tel: 0 2343 3000Fax: 0 2287 2973-4SWIFT: UOVBTHBKWebsite: www.UOB.co.th	Registration address Tel Fax SWIFT	 : 191 South Sathon Road, Sathon, Bangkok 10120 : 0 2343 3000 : 0 2287 2973-4 : UOVBTHBK
---	---	--

Auditor

Ms. Somjai Khunapasut	: Certified Public Accountant (Thailand) No. 4499 and/or
Ms. Ratana Jala	: Certified Public Accountant (Thailand) No. 3734 and/or
Ms. Rachada Yongsawadvanich	: Certified Public Accountant (Thailand) No. 4951

EY Office Limited 33rd Floor, Lake Rajada Office Complex 193/136-137 Rajadapisek Road Klongtoey, Bangkok 10110 G.P.O.Box 1047, Bangkok 10501, Thailand Tel : 0 2264 0777 Fax : 0 2264 0789 Website : www.ey.com

Company Information

Credit Ratings

Moody's Investors Service		Rating	as at 30 November 2017
Bank Deposits	- Long-Term	Baal	
Bank Deposits	- Short-Term	P-2	
Outlook	- Long-Term	Stable	
Outlook	- Short-Term	Stable	
Baseline Credit Assessment		bal	
Adjusted Baseline Credit Assessment		baal	
Counterparty Risk Assessment	- Long-Term	A3(cr)	
Counterparty Risk Assessment	- Short-Term	P-2(cr)	

Fitch Ratings		Rating	as at 14 February 2018
Foreign Currency	- Long-Term	A-	
Foreign Currency	- Short-Term	F2	
Outlook	- Long-Term	Stable	
Viability	0	bb+	
Support		1	
National Rating	- Long-Term	AAA(tha)	
National Rating	- Short-Term	F1+(tha)	
National Rating Outlook		Stable	



United Overseas Bank (Thai) Public Company Limited

Head Office

191 South Sathon Road, Sathon, Bangkok 10120 Thailand Tel (66) 2343 3000 Fax (66) 2287 2973-4

www.uob.co.th